Coronavirus: summary of persons being monitored, persons under investigation, and cases

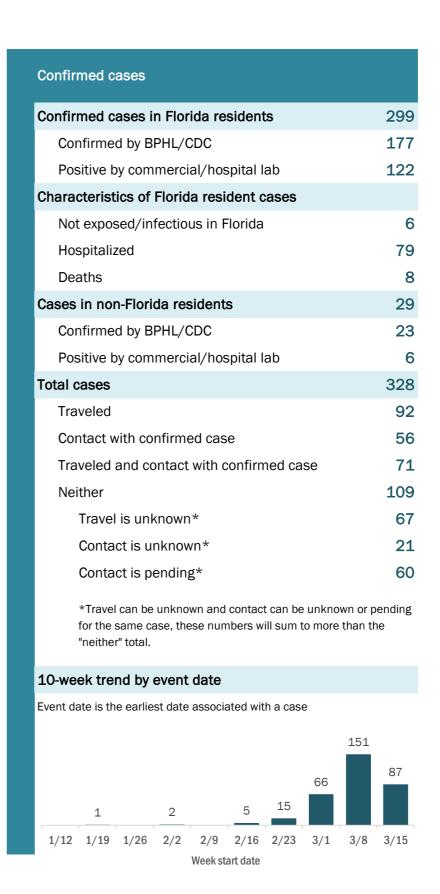
Mar 18, 2020 at 5:08 PM

Data in this report are provisional and subject to change.

Monitored persons: people the Florida Department of Health was notified of for possible monitoring because they are a contact of a case, traveled from China, or were identified by the Centers for Disease Control and Prevention (CDC) as a part of a airline/ship contact investigation

Total reports	2,327
Total persons of high, medium, or unknown risk	1,815
High/medium/unknown risk still being monitored	967

Persons under investigation (PUI): people who meet laboratory testing criteri exposure	a based on symptoms and
Total identified	2,800
Tested positive	328
Tested negative	1,332
Currently awaiting testing	1,140



Coronavirus: characteristics of 328 cases

Mar 18, 2020 at 5:08 PM

Data in this report are provisional and subject to change.

Tables below include cases in non-Florida residents and Florida residents diagnosed and isolated outside Florida.

32 counties have confirmed cases:

County	FL resident	Percent	Not diagnosed/ isolated in FL	Non-FL resident	Total
Broward	73	22%	0	7	80
Dade	72	22%	1	4	77
Palm Beach	19	6%	1	1	21
Duval	13	4%	0	1	14
Hillsborough	12	4%	0	2	14
Collier	11	3%	0	2	13
Pinellas	12	4%	0	0	12
Lee	9	3%	0	2	11
Orange	9	3%	1	1	11
Volusia	9	3%	0	0	9
Manatee	8	2%	0	0	8
Osceola	6	2%	0	2	8
Alachua	4	1%	0	3	7
Seminole	7	2%	0	0	7
Clay	4	1%	0	0	4
Okaloosa	3	1%	1	0	4
Sarasota	2	1%	0	2	4
St. Johns	3	1%	0	1	4
Citrus	3	1%	0	0	3
Pasco	3	1%	0	0	3
Brevard	2	1%	0	0	2
Lake	2	1%	0	0	2
Polk	2	1%	0	0	2
Charlotte	1	0%	0	0	1
Escambia	1	0%	0	0	1
Gadsden	0		1	0	1
Leon	0		1	0	1
Nassau	1	0%	0	0	1
Santa Rosa	1	0%	0	0	1
Sumter	1	0%	0	0	1
Walton	0		0	1	1
Total	293		6	29	328

Gender	Count	Percent
Male	192	59%
Female	133	41%
Unknown	3	1%

Age group	Count	Percent
0-9 years	1	0%
10-19 years	13	4%
20-29 years	48	15%
30-39 years	35	11%
40-49 years	47	14%
50-59 years	49	15%
60-69 years	71	22%
70-79 years	45	14%
80+ years	19	6%

Coronavirus: additional surveillance information

Mar 18, 2020 at 5:08 PM

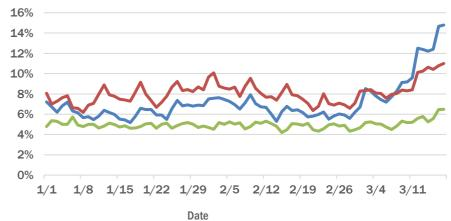
Data in this report are provisional and subject to change.

Statewide emergency department (ED) chief complaint and admission data

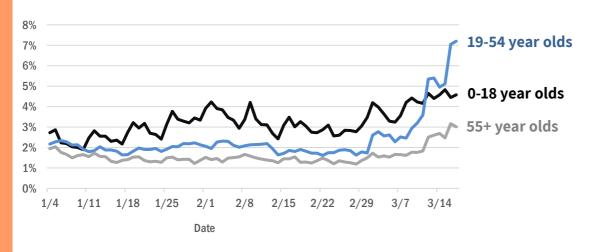
The daily percent of ED visits statewide that result in **cough-associated admissions** has increased over the past 2 weeks.



The daily percent of ED visits statewide that mention **cough** or **fever** (or both) has increased steadily over the past 2 weeks. **Shortness of breath** is stable and within expected levels for this time of year.

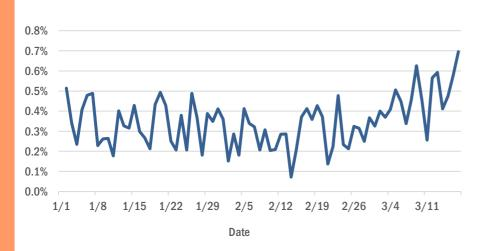


The daily percent of ED visits statewide that mention cough has been elevated for the past 2 weeks for all age groups, particularly **19-54 year olds.**

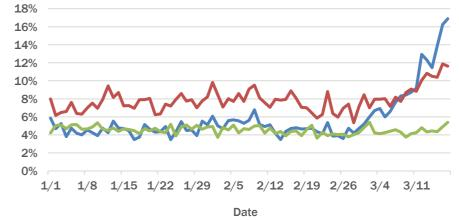


Broward County ED chief complaint and admission data

The daily percent of ED visits that result in **cough-associated admissions** in Broward County has increased over the past 2 weeks.



The daily percent of ED visits that mention **cough** or **fever** (or both) in Broward County has increased sharply the past 2 weeks. **Shortness of breath** is stable and within expected levels for this time of year.

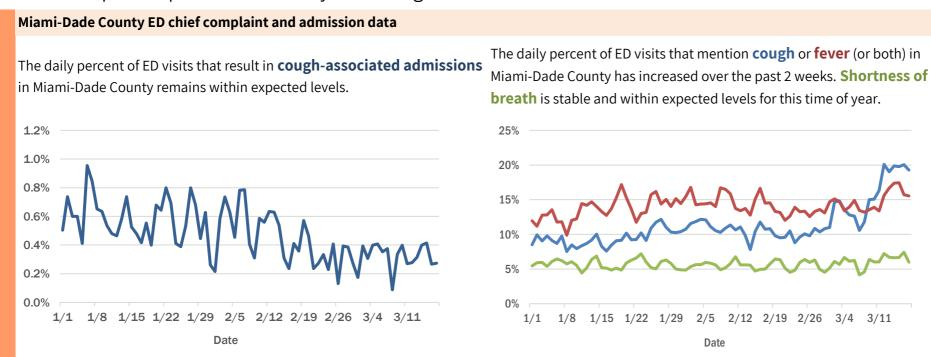


The Electronic Surveillance System for the Early Notification of Community-Based Epidemics (ESSENCE-FL) includes chief complaint data from 215 of 216 Florida EDs. Data are transmitted electronically to ESSENCE-FL daily or hourly.

Coronavirus: additional surveillance information

Mar 18, 2020 at 5:08 PM

Data in this report are provisional and subject to change.



The Electronic Surveillance System for the Early Notification of Community-Based Epidemics (ESSENCE-FL) includes chief complaint data from 215 of 216 Florida EDs. Data are transmitted electronically to ESSENCE-FL daily or hourly.

Coronavirus: PUI testing by county

Mar 18, 2020 at 5:08 PM

Data in this report are provisional and subject to change.								
County	No result	Negative	Positive	Percent positive	Total			
Broward	263	261	80	13%	604			
Dade	145	171	77	20%	393			
Palm Beach	18	29	21	31%	68			
Duval	32	45	14	15%	91			
Hillsborough	10	43	14	21%	67			
Collier	61	37	13	12%	111			
Pinellas	83	67	12	7%	162			
Lee	29	32	11	15%	72			
Orange	16	20	11	23%	47			
_	9		9	22%	41			
Volusia		23			47			
Manatee	10	29	8	17%				
Osceola	68	22	8	8%	98			
Alachua	50	78	7	5%	135			
Seminole	21	14	7	17%	42			
Clay	5	7	4	25%	16			
Okaloosa	2	26	4	13%	32			
Sarasota	68	134	4	2%	206			
St. Johns	29	60	4	4%	93			
Citrus	3	3	3	33%	9			
Pasco	18	26	3	6%	47			
Brevard	5	6	2	15%	13			
Lake	1	7	2	20%	10			
Polk	24	25	2	4%	51			
Charlotte	4	7	1	8%	12			
Escambia	5	11	1	6%	17			
Gadsden	0	0	1	100%	1			
Leon	3	4	1	13%	8			
Nassau	2	7	1	10%	10			
Santa Rosa Sumter	5 16	10 16	1 1	6% 3%	16 33			
Walton	17	2	1	5%	20			
Baker	2	4	0	0%	6			
Bay	2	4	0	0%	6			
Bradford	0	4	0	0%	4			
Columbia	1	8	0	0%	9			
Desoto	1	4	0	0%	5			
Dixie	0	2	0	0%	2			
	11	7	0	0%	18			
Flagler								
Franklin	1	1	0	0%	2			
Gilchrist	0	1	0	0%	1			
Gulf	0	1	0	0%	1			
Hardee	1	1	0	0%	2			
Hendry	1	1	0	0%	2			
Hernando	17	4	0	0%	21			
Indian River	5	10	0	0%	15			
Jackson	4	2	0	0%	6			
Lafayette	0	1	0	0%	1			
Levy	0	2	0	0%	2			
Marion	11	19	0	0%	30			
Martin	10	0	0	0%	10			
Monroe	21	9	0	0%	30			
Okeechobee	7	3	0	0%	10			

Coronavirus: PUI testing by county

Mar 18, 2020 at 5:08 PM

				Percent	
County	No result	Negative	Positive	positive	Total
Putnam	10	13	0	0%	23
St. Lucie	6	3	0	0%	9
Suwannee	1	3	0	0%	4
Union	4	3	0	0%	7
Unknown	1	0	0	0%	1
Washington	1	0	0	0%	1
Total	1,140	1,332	328	12%	2,800

Coronavirus: testing by laboratory

Mar 18, 2020 at 5:08 PM

Data in this report are provisional and subject to change.

The numbers in the table below represent the number of people tested. A person can be tested by more than one laboratory and can have both positive and negative results. Therefore, the sum of the numbers in each column will be larger than the total number of people tested.

Reporting lab	Negative	Positive	Percent positive	Total
DOH-MIAMI	669	104	13%	773
DOH-JACKSONVILLE	459	48	9%	507
DOH-TAMPA (SPECTRUM BLVD)	447	41	8%	488
LABORATORY CORPORATION OF AMERICA	450	25	5%	475
QUEST DIAGNOSTICS - TAMPA	399	18	4%	417
MEMORIAL REGIONAL HOSPITAL SOUTH	377	28	7%	405
ADVENT HEALTH LAB	363	26	7%	389
UNIVERSITY OF MIAMI HOSPITAL	64	25	28%	89
VIRACOR-EUROFINS LABORATORIES	68	19	22%	87
QUEST DIAGNOSTICS NICHOLS INSTITUTE, INC.	72	3	4%	75
BIO REFERENCE LABORATORIES, INC	24	2	8%	26
QUEST DIAGNOSTICS NICHOLS INSTITUTE - SJC (ELR)	24	1	4%	25
CDC	17	7	29%	24
FLORIDA HOSPITAL WATERMAN LABORATORY	21	0	0%	21
WESTSIDE REGIONAL MED CTR	8	7	47%	15
CLEVELAND CLINIC HOSPITAL LAB	13	2	13%	15
FLORIDA HOSPITAL FISH MEMORIAL	8	0	0%	8
TAMPA GENERAL HOSPITAL	0	8	100%	8
ARUP LABORATORIES	6	0	0%	6
TENNESSEE DOH - NASHVILLE	4	2	33%	6
LAKEWOOD RANCH MEDICAL CENTER	3	3	50%	6
ADVENTHEALTH DAYTONA BEACH	5	0	0%	5
UNIVERSITY HOSPITAL AND MEDICAL CENTER	4	1	20%	5
NORTHWEST MEDICAL CENTER	3	1	25%	4
BAYCARE LABORATORIES LLC	4	0	0%	4
MANATEE MEMORIAL HOSPITAL	4	0	0%	4
WELLINGTON REGIONAL MED CTR LAB	3	1	25%	4
LABCORP BURLINGTON (ELR)	2	1	33%	3
FLORIDA HOSPITAL FLAGLER	2	1	33%	3
JFK MEDICAL CENTER LAB	1	2	67%	3
QUEST DIAGNOSTICS NICHOLS INSTITUTE - SJC (LPP)	1	1	50%	2
FLORIDA HOSPITAL HEARTLAND MED CTR CLINICAL LAB	2	0	0%	2
FLORIDA HOSPITAL DELAND	1	1	50%	2
RAULERSON HOSPITAL	2	0	0%	2
PLANTATION GENERAL HOSPITAL	2	0	0%	2
NEW YORK STATE ELR - NEW YORK HOSPITAL LABORATORIES	1	1	50%	2
MEMORIAL REGIONAL HOSPITAL CLINICAL LABORATORY	0	2	100%	2
FLORIDA HOSPITAL ZEPHYRHILLS	2	0	0%	2
LAB CORP	1	1	50%	2
DOCTORS HOSPITAL	2	0	0%	2
QUEST DIAGNOSTICS	2	0	0%	2
WEST KENDALL BAPTIST HOSPITAL LABORATORY	1	1	50%	2
FLORIDA HOSPITAL WESLEY CHAPEL	2	0	0%	2
VA MEDICAL CENTER	0	1	100%	1
BAPTIST HOSPITAL OF MIAMI CLINICAL LABORATORY	1	0	0%	1
UNIVERSITY OF MIAMI HOSPITAL & CLINICS	0	1	100%	1

Coronavirus: testing by laboratory

Mar 18, 2020 at 5:08 PM

Data in this report are provisional and subject to change.

The numbers in the table below represent the number of people tested. A person can be tested by more than one laboratory and can have both positive and negative results. Therefore, the sum of the numbers in each column will be larger than the total number of people tested.

Reporting lab	Negative	Positive	Percent positive	Total
SOUTH LAKE HOSPITAL	0	1	100%	1
FLORIDA HOSPITAL - TAMPA	1	0	0%	1
BUREAU OF CLINICAL LABORATORIES	1	0	0%	1
LABCORP BURLINGTON (LPP)	0	1	100%	1
HOMESTEAD HOSPITAL CLINICAL LABORATORY	1	0	0%	1
MAYO CLINIC LABORATORIES	1	0	0%	1
MARINERS HOSPITAL	1	0	0%	1
FLORIDA HOSPITAL OF CARROLLWOOD	1	0	0%	1
FLORIDA HOSPITAL NORTH PINELLAS	1	0	0%	1
GESSLER CLINIC	0	1	100%	1
ENGLEWOOD COMMUNITY HOSPITAL	0	1	100%	1
PALMS WEST HOSPITAL LAB	1	0	0%	1
ORLANDO VAMC	1	0	0%	1
QUEST DIAGNOSTICS - ATLANTA	1	0	0%	1
QUEST	0	1	100%	1
MHS LAB	1	0	0%	1
CALIFORNIA PUBLIC HEALTH LABORATORY	0	1	100%	1
NEW YORK STATE ELR - NEW YORK CITY DEPARTMENT OF HEALTH & MENTAL	1	0	0%	1
NEW YORK STATE ELR - DEPARTMENT OF CLINICAL LABS	1	0	0%	1

Mar 18, 2020 at 5:08 PM

Case	County	Age	Gender	Travel related	Jurisdiction	Travel detail	Contact with a confirmed case	Date case counted
1	Broward	57	Male	Unknown	FL resident			03/18/20
2	Sumter	68	Male	Yes	FL resident	EGYPT	Yes	03/18/20
3	Dade	53	Male	Unknown	FL resident			03/18/20
1	Orange	46	Unknown	Unknown	FL resident			03/18/20
5	Broward	69	Male	Unknown	FL resident			03/18/20
6	Brevard	32	Unknown	Yes	FL resident	PA; UT	No	03/18/20
7	Polk	21	Female	Yes	FL resident	GA	Unknown	03/18/20
8	Collier	31	Female	Yes	FL resident	EGYPT	No	03/18/20
9	Broward	42	Male	Unknown	FL resident			03/18/20
10	Dade	49	Male	Yes	FL resident	EUROPE	No	03/18/20
11	Dade	21	Female	Unknown	FL resident			03/18/20
12	Dade	50		Unknown	FL resident			03/18/20
13	Broward	43	Female	Unknown	FL resident			03/18/20
14	Broward	67	Male	Yes	FL resident	СО	Unknown	03/18/20
15	Broward	49	Female	No	FL resident		No	03/18/20
16	Dade	38	Male	Yes	FL resident	BRAZIL	140	03/18/20
17	Pinellas	32	Male	No	FL resident	BIVAZIL	Yes	03/18/20
18	Lee	32 80	Male	No	FL resident		Yes	03/18/20
19							162	
19 20	Pinellas	67	Female	Unknown	FL resident		Unknown	03/18/20 03/18/20
	Palm Beach	69	Female	No	FL resident	CDAIN		
21	Broward	25	Female	Yes	FL resident	SPAIN	Unknown	03/18/20
22	Broward	56	Female	Yes	FL resident	VA		03/18/20
23	Broward	21	Female	Yes	FL resident	SPAIN	Yes	03/18/20
24	Dade	33	Male	Unknown	FL resident			03/18/20
25	Dade	25	Male	No	FL resident		Yes	03/18/20
26	Pasco	64	Female	Yes	FL resident	FL; NY	Yes	03/18/20
27	Dade	25	Female	No	FL resident		Yes	03/18/20
28	Palm Beach	6	Male	Unknown	FL resident			03/18/20
29	Palm Beach	43	Male	Unknown	FL resident		Unknown	03/18/20
30	Pinellas	54	Female	Yes	FL resident	NY		03/18/20
31	Dade	36	Unknown	No	FL resident		Yes	03/18/20
32	Dade	48	Male	Yes	FL resident	CO		03/18/20
33	Duval	22	Male	Unknown	FL resident			03/18/20
34	Palm Beach	72	Male	Unknown	FL resident			03/18/20
35	Alachua	50	Female	Yes	FL resident	BAHAMAS; FL	No	03/18/20
36	Broward	57	Male	Unknown	FL resident			03/18/20
37	Collier	77	Male	No	FL resident		No	03/18/20
38	Dade	35	Male	Yes	FL resident	Spain	No	03/18/20
39	Broward	48	Male	Unknown	FL resident	- Cpain		03/18/20
40	Dade	45	Male	Yes	FL resident	ECUADOR	No	03/18/20
41	Broward	33	Male	Unknown	FL resident	EGGNEGH	NO	03/18/20
42		54						
42	Broward		Male	Unknown	FL resident		Yes	03/18/20
	Broward	75 42	Male	No	FL resident	ALICTRALIA		03/18/20
44	Broward	42	Male	Yes	FL resident	AUSTRALIA	Unknown	03/18/20
45 46	Okaloosa	24	Female	Yes	FL resident	CO; FL	No	03/18/20
46	Duval	91	Male	Unknown	FL resident		Yes	03/18/20
47	Collier	82	Male	No	FL resident		Unknown	03/18/20
48	Hillsborough	33	Male	Unknown	FL resident		Yes	03/18/20
49	Dade	34	Male	Unknown	FL resident			03/18/20
50	Pinellas	61	Female	Yes	FL resident	NY		03/18/20
51	Pinellas	52	Female	Unknown	FL resident			03/18/20
52	Dade	27	Male	Yes	FL resident	NJ	Yes	03/18/20
53	Citrus	80	Male	Yes	FL resident	DE		03/18/20
54	Collier	59	Male	Yes	FL resident	JAPAN	Unknown	03/18/20
55	Orange	68	Male	Yes	FL resident	INDIA	Unknown	03/18/20
56	Dade	53	Female	Unknown	FL resident			03/18/20
57	Hillsborough	43	Male	No	FL resident			03/18/20
	Broward	30	Male	Yes	FL resident	CT; FL; ITALY	No	03/18/20
58		- -			FL resident	- · , · —, · · · · · · ·		03/18/20
	Broward	93	Male	IVO				0.3/ 103/ 217
58 59 60	Broward Manatee	93 61	Male Male	No Unknown				•
	Broward Manatee Dade	93 61 36	Male Male Female	Unknown Unknown	FL resident FL resident		Yes	03/18/20 03/18/20

Mar 18, 2020 at 5:08 PM

Case	County	Age	Gender	Travel related	Jurisdiction	Travel detail	Contact with a confirmed case	Date case counted
63	Broward	43	Male	Unknown	FL resident			03/18/20
64	St. Johns	53	Female	Yes	FL resident	CO	Yes	03/18/20
65	Broward	21	Female	Yes	FL resident	Spain	Yes	03/18/20
66	Seminole	57	Female	Yes	FL resident	EGYPT	Yes	03/18/20
67	Broward	20	Male	Yes	FL resident	BRAZIL; SPAIN	No	03/18/20
68	Broward	21	Male	Yes	FL resident	Spain	Unknown	03/18/20
69	Duval	83	Male	No	FL resident	·	No	03/18/20
70	Palm Beach	26	Male	No	FL resident		No	03/18/20
71	Dade	73	Male	Unknown	FL resident			03/18/20
72	Pinellas	21	Female	Yes	FL resident	SPAIN	No	03/18/20
73	Lee	69	Male	No	FL resident		Unknown	03/18/20
74	Broward	21	Female	Yes	FL resident	IRELAND	Yes	03/18/20
75	Pinellas	23	Male	Unknown	FL resident			03/18/20
76	Dade	38	Male	Unknown	FL resident		Unknown	03/18/20
77	Broward	65	Male	No	FL resident		No	03/18/20
78	Palm Beach	55	Male	No	FL resident		No	03/18/20
79	Orange	56	Male	No	FL resident		110	03/18/20
80	Broward	29	Male	Unknown	FL resident			03/18/20
81	Dade	67	Male	Unknown	FL resident			03/18/20
82	Dade	80	Female	Yes	FL resident	Israel; Venezuela	No	03/18/20
83	Dade	48	Female	Unknown	FL resident	isiaci, veiiezueia	INO	03/18/20
84	Dade	20	Female	Unknown	FL resident			03/18/20
85	Lee	79	Male	No	FL resident FL resident		Yes	03/18/20
							res	• •
86	Dade	63	Male	Unknown	FL resident			03/17/20
87	Duval	84	Male	Unknown	FL resident	ND/	NI -	03/17/20
88	Alachua	21	Female	Yes	FL resident	NY	No	03/17/20
89	Dade	28	Female	Yes	FL resident	IRELAND		03/17/20
90	Seminole	45	Female	Unknown	FL resident	NO	N	03/17/20
91	Broward	53	Male	Yes	FL resident	NC	No	03/17/20
92	Dade	80	Female	No	FL resident		No	03/17/20
93	Dade	45	Male	Unknown	FL resident			03/17/20
94	Dade	37	Female	Yes	FL resident	AZ; SPAIN		03/17/20
95	Dade	32	Male	Yes	FL resident	COLOMBIA; NY; SAUDI ARABIA		03/17/20
96	Seminole	70	Male	Unknown	FL resident			03/17/20
97	Lake	56	Male	Yes	FL resident	CO; FL	No	03/17/20
98	Broward	46	Female	No	FL resident		Unknown	03/17/20
99	Dade	35	Male	Yes	FL resident	EGYPT	Yes	03/17/20
100	Hillsborough	60	Male	Unknown	FL resident			03/17/20
101	Broward	70	Male	No	FL resident		Yes	03/17/20
102	Palm Beach	19	Female	Yes	FL resident	TN	Yes	03/17/20
103	Dade	69	Female	Unknown	FL resident		No	03/17/20
104	Dade	44	Male	Yes	FL resident	France	No	03/17/20
105	Dade	57	Female	Unknown	FL resident			03/17/20
106	Broward	20	Male	Unknown	FL resident			03/17/20
107	Dade	37	Male	Unknown	FL resident			03/17/20
108	Dade	57	Male	Unknown	FL resident			03/17/20
109	Dade	60	Male	No	FL resident		No	03/17/20
110	Dade	52	Male	No	FL resident		Unknown	03/17/20
111	Pinellas	30	Male	No	FL resident		Yes	03/17/20
112	Broward	19	Female	No	FL resident		Yes	03/17/20
113	Palm Beach	69	Male	Yes	FL resident	CO	No	03/17/20
114	Dade	33	Male	Unknown	FL resident			03/17/20
115	Duval	44	Male	Unknown	FL resident			03/17/20
116	Duval	27	Male	Unknown	FL resident			03/17/20
117	Hillsborough	74	Female	Unknown	FL resident			03/17/20
118	Hillsborough	23	Male	Unknown	FL resident		Yes	03/17/20
119	Volusia	60	Female	No	FL resident		Yes	03/17/20
	Hillsborough	30	Male	Yes	FL resident	FL; NY	No	03/17/20
120		38	Male	Unknown	FL resident	· -, · · ·	Unknown	03/17/20
	Palm Reach	,)()					J	
120 121 122	Palm Beach Manatee							
	Palm Beach Manatee Dade	71 52	Male Female	No No	FL resident FL resident		No Yes	03/17/20 03/17/20

Mar 18, 2020 at 5:08 PM

Case	County	Age	Gender	Travel related	Jurisdiction	Travel detail	Contact with a confirmed case	Date case counted
125	Broward	19	Female	Yes	FL resident	SPAIN	Yes	03/17/20
126	Dade	45	Female	Yes	FL resident	NY	No	03/17/20
.27	Broward	57	Female	No	FL resident		Yes	03/17/20
28	Orange	73	Male	Unknown	FL resident			03/17/20
29	Brevard	76	Female	Yes	FL resident	NY	Yes	03/17/20
30	Duval	25	Female	Unknown	FL resident			03/17/20
31	Dade	88	Male	Unknown	FL resident			03/17/20
32	Alachua	22	Male	Yes	FL resident	CANADA; NY; PA	No	03/17/20
33	Dade	61	Female	Unknown	FL resident			03/17/20
34	Dade	50	Male	Unknown	FL resident		Yes	03/17/20
35	Dade	47	Female	Unknown	FL resident			03/17/20
36	Collier	76	Male	Yes	FL resident	ST. MARTIN	Unknown	03/17/20
37	Hillsborough	38	Female	Yes	FL resident	BOSNIA AND HERZEGOVINA; GERMANY	Yes	03/17/20
38	Citrus	64	Male	No	FL resident	, , , , , , , , , , , , , , , , ,	Yes	03/17/20
39	Dade	37	Male	Yes	FL resident	DC; FL	Yes	03/17/20
40	Dade	73	Male	Unknown	FL resident	50,12	Yes	03/17/20
+0 41	Clay	66	Female	No	FL resident		Yes	03/17/20
+1 42	Broward	79	Female	Yes	FL resident	CO; FL	No	03/17/20
+∠ 43						OU, FL	INU	
	Manatee	75 74	Male	Unknown	FL resident			03/17/20
14 15	Duval	74	Male	Unknown	FL resident		No	03/17/20
45 46	Lee	67	Male	No	FL resident		No	03/17/20
46	Dade	19	Female	No	FL resident		Unknown	03/17/20
47	Okaloosa	78	Female	Yes	FL resident	FL; ITALY	No	03/17/20
48	Osceola	18	Male	No	FL resident		Yes	03/17/20
49	Osceola	29	Male	No	FL resident		No	03/17/20
50	Dade	50	Female	Unknown	FL resident			03/17/20
51	Broward	54	Female	No	FL resident		No	03/16/20
52	Dade	43	Female	Yes	FL resident	UT	Yes	03/16/20
53	Duval	91	Female	No	FL resident		Yes	03/16/20
54	Orange	51	Male	No	FL resident		No	03/16/20
55	Broward	76	Male	Yes	FL resident	TRINIDAD AND TOBAGO	Unknown	03/16/20
56	Palm Beach	25	Male	Unknown	FL resident			03/16/20
57	Palm Beach	62	Male	Yes	FL resident	UNITED KINGDOM	Yes	03/16/20
58	Lee	66	Male	Yes	FL resident	COLOMBIA; ECUADOR	Unknown	03/16/20
59	St. Johns	49	Male	Yes	FL resident	EUROPE; HUNGARY	No	03/16/20
60	Manatee	70	Male	No	FL resident		No	03/16/20
61	Pinellas	58	Male	No	FL resident		No	03/16/20
62	Palm Beach	66	Male	No	FL resident		Unknown	03/16/20
63	Broward	77	Male	Unknown	FL resident		Unknown	03/16/20
64	Broward	65	Male	No	FL resident		Yes	03/16/20
35	Escambia	53	Male	Yes	FL resident	France	No	03/16/20
36 36	Pinellas	58	Male	Yes	FL resident	CO	. 10	03/16/20
67	Broward	60	Male	Yes	FL resident	SPAIN		03/16/20
68	Sarasota	87	Male	No	FL resident	OI / WIN	No	03/16/20
69		40	Female	No	FL resident		Unknown	03/16/20
	Orange						UIIKIIUWII	
70 71	Dade	30	Female	Unknown	FL resident		Voo	03/16/20
71	Volusia	37	Female	No	FL resident		Yes	03/16/20
72	Dade	56	Male	Unknown	FL resident	FOVDT	Var	03/16/20
73	Dade	67	Female	Yes	FL resident	EGYPT	Yes	03/16/20
74	Broward	51	Female	Yes	FL resident	Colombia	Yes	03/16/20
75	Osceola	47	Female	No	FL resident		No	03/16/20
76	Collier	49	Female	No	FL resident		No	03/16/20
7	Dade	42	Male	Yes	FL resident	NC	No	03/16/20
78	Palm Beach	76	Female	Yes	FL resident	FRANCE	Unknown	03/16/20
79	Broward	66	Male	No	FL resident		Yes	03/15/20
30	Broward	19	Female	Yes	FL resident	IRELAND	Yes	03/15/20
31	Dade	58	Female	Yes	FL resident	ITALY; SPAIN	No	03/15/20
32	Broward	19	Female	Yes	FL resident	IRELAND	Yes	03/15/20
83	Collier	76	Male	Yes	FL resident	NY	Yes	03/15/20
84	Citrus	60	Female	Yes	FL resident	FL; SWITZERLAND	No	03/15/20
85	Orange	79	Female	Unknown	FL resident		No	03/15/20
	U-		Male	Yes	FL resident	UNITED ARAB EMIRATES	Yes	03/15/20

Mar 18, 2020 at 5:08 PM

Case	County	Age	Gender	Travel related	Jurisdiction	Travel detail	Contact with a confirmed case	Date case counted
187	Collier	28	Male	Yes	FL resident	ITALY	Unknown	03/15/20
188	Dade	66	Female	Unknown	FL resident			03/15/20
189	Broward	65	Male	Yes	FL resident	DC	Unknown	03/15/20
190	Broward	74	Male	No	FL resident		Yes	03/15/20
191	Dade	28	Male	No	FL resident		Yes	03/15/20
192	Dade	39	Male	Unknown	FL resident			03/15/20
193	Broward	20	Female	Yes	FL resident	IRELAND	Yes	03/15/20
194	Duval	66	Male	No	FL resident		Yes	03/15/20
195	Broward	20	Female	Yes	FL resident	IRELAND	Yes	03/15/20
196	Broward	30	Male	Yes	FL resident	FL; GA	Yes	03/15/20
197	Broward	60	Male	No	FL resident		Yes	03/15/20
198	Dade	25	Female	Yes	FL resident	SPAIN		03/15/20
199	Broward	83	Male	Unknown	FL resident	50.5	Yes	03/15/20
200	Volusia	48	Female	Yes	FL resident	DC; FL	No	03/15/20
201	Duval	57	Male	Yes	FL resident	FL; UNKNOWN	Unknown	03/15/20
202	Dade	62	Male	Yes	FL resident	FL; NY	Unknown	03/15/20
203	Duval	88	Male	No	FL resident		Yes	03/15/20
204	Broward	19	Female	Yes	FL resident	IRELAND	Yes	03/15/20
205	Broward	52	Female	Yes	FL resident	FRANCE	Yes	03/15/20
206	Broward	63	Female	Unknown	FL resident		Unknown	03/15/20
207	Dade	43	Male	Yes	FL resident	UT	Yes	03/15/20
208	Lee	72	Female	Unknown	FL resident		Yes	03/14/20
209	Volusia	89	Female	No	FL resident		Yes	03/14/20
210	Broward	58	Male	No	FL resident		Yes	03/14/20
211	Volusia	39	Male	Yes	FL resident	TRINIDAD AND TOBAGO	Yes	03/14/20
212	Dade	42	Male	Yes	FL resident	FL; FRANCE	Yes	03/14/20
213	Osceola	48	Male	Yes	FL resident	SWITZERLAND	Yes	03/14/20
214	Pasco	67	Male	Yes	FL resident	FL; NY	Yes	03/14/20
215	Dade	39	Female	Yes	FL resident	FL; NY	No	03/14/20
216	Broward	59	Male	No	FL resident		Yes	03/14/20
217	Dade	29	Male	Yes	FL resident	MA	No	03/14/20
218	Palm Beach	59	Female	Yes	FL resident	NY	Yes	03/14/20
219	Palm Beach	65	Male	Yes	FL resident	NY	Yes	03/14/20
220	Dade	77	Female	Yes	FL resident	EGYPT; IRAN; UNITED ARAB EMIRATES	No	03/14/20
221	Broward	21	Male	Yes	FL resident	ITALY; SPAIN	No	03/14/20
222	Hillsborough	47	Male	Yes	FL resident	CO	Unknown	03/14/20
223	Palm Beach	37	Male	Yes	FL resident	NY	Yes	03/14/20
224	Broward	83	Female	No	FL resident		Yes	03/14/20
225	Manatee	67	Female	No	FL resident		Unknown	03/14/20
226	Broward	22	Female	Yes	FL resident	IRELAND	Yes	03/14/20
227	Dade	18	Male	Yes	FL resident	SPAIN	Yes	03/14/20
228	Manatee	62	Female	No	FL resident		Yes	03/14/20
229	Dade	20	Male	Yes	FL resident	SPAIN	Yes	03/14/20
230	Seminole	43	Female	No	FL resident		No	03/14/20
231	Seminole	68	Female	Yes	FL resident	EGYPT; JORDAN	Yes	03/14/20
232	Clay	70	Male	No	FL resident	EL CALLVAROR EL ATENTO	Yes	03/14/20
233	Dade	37	Male	Yes	FL resident	EL SALVADOR; FL; MEXICO; SPAIN	Unknown	03/14/20
234	Dade	42	Female	No	FL resident	EDANGE CA MO CELIM	No	03/14/20
235	Broward	64	Male	Yes	FL resident	FRANCE; GA; NC; SPAIN	Yes	03/14/20
236	Hillsborough	17	Male	No	FL resident		No	03/14/20
237	Seminole	47	Male	Unknown	FL resident			03/14/20
238	Dade	73	Male	No	FL resident	ODAIN	Unknown	03/14/20
239	Dade	42	Male	Yes	FL resident	SPAIN	No	03/14/20
240	Hillsborough	32	Female	Yes	FL resident	CO	Yes	03/14/20
241	Broward	20	Female	Yes	FL resident	IRELAND	Yes	03/14/20
242	Broward	63	Male	No	FL resident		Yes	03/14/20
243	Volusia	71	Male	Yes	FL resident	EGYPT; JORDAN	Yes	03/14/20
244	Broward	20	Female	Yes	FL resident	IRELAND	Yes	03/14/20
245	Clay	55	Female	No	FL resident		Yes	03/14/20
	Ot 1.1	64	Female	No	FL resident		No	03/14/20
246	St. Johns							
246 247 248	Dade Osceola	51 54	Male Male	No No	FL resident FL resident		Unknown No	03/13/20 03/13/20

Mar 18, 2020 at 5:08 PM

Case	County	Age	Gender	Travel related	Jurisdiction	Travel detail	Contact with a confirmed case	Date case counted
249	Sarasota	50	Female	Yes	FL resident	NY	No	03/13/20
250	Broward	27	Female	No	FL resident		Yes	03/13/20
251	Osceola	31	Male	Yes	FL resident	BRAZIL	No	03/13/20
252	Broward	36	Male	No	FL resident		Yes	03/13/20
253	Volusia	70	Female	Yes	FL resident	EGYPT; JORDAN	Yes	03/13/20
254	Palm Beach	74	Male	Yes	FL resident	BELGIUM; FL	No	03/13/20
255	Alachua	24	Male	Yes	FL resident	PORTUGAL	No	03/13/20
256	Palm Beach	73	Male	Yes	FL resident	EGYPT; GERMANY	No	03/13/20
257	Broward	68	Female	No	FL resident		Yes	03/13/20
258	Hillsborough	49	Female	Yes	FL resident	FL; IRELAND	Yes	03/13/20
259	Lake	75	Female	Yes	FL resident	FL; NY	Yes	03/13/20
260	Clay	57	Male	No	FL resident		Yes	03/13/20
261	Broward	26	Female	Yes	FL resident	TRINIDAD AND TOBAGO	Yes	03/13/20
262	Broward	20	Female	Yes	FL resident	IRELAND	Yes	03/13/20
263	Orange	41	Male	No	FL resident		Yes	03/13/20
264	Lee	77	Male	No	FL resident		Unknown	03/13/20
265	Duval	83	Male	No	FL resident		Yes	03/13/20
266	Dade	45	Female	No	FL resident		Yes	03/13/20
267	Orange	48	Female	No	FL resident		Yes	03/13/20
268	Broward	65	Male	No	FL resident		Yes	03/12/20
269	Dade	56	Male	Yes	FL resident	IRAN	Yes	03/12/20
270	Seminole	68	Male	Yes	FL resident	EGYPT; JORDAN	Yes	03/12/20
271	Broward	70	Male	Unknown	FL resident		Unknown	03/12/20
272	Broward	61	Male	Yes	FL resident	ITALY	Unknown	03/12/20
273	Collier	68	Female	Yes	FL resident	EGYPT	Yes	03/11/20
274	Pinellas	67	Male	Yes	FL resident	EGYPT	Yes	03/11/20
275	Collier	73	Male	Yes	FL resident	EGYPT	Unknown	03/11/20
276	Collier	64	Female	Yes	FL resident	EGYPT	Unknown	03/11/20
277	Pasco	46	Male	No	FL resident		Yes	03/11/20
278	Pinellas	55	Male	Yes	FL resident	EGYPT	Yes	03/11/20
279	Broward	68	Female	No	FL resident		Yes	03/10/20
280	Nassau	68	Male	Yes	FL resident	GERMANY; MA	Yes	03/10/20
281	Okaloosa	61	Female	Yes	FL resident	CA; FL; MEXICO	Yes	03/09/20
282	Broward	67	Male	No	FL resident		Yes	03/09/20
283	Manatee	81	Female	Yes	FL resident	EGYPT	Yes	03/09/20
284	Volusia	60	Female	Yes	FL resident	EGYPT; GERMANY; ISRAEL	Yes	03/09/20
285	Charlotte	54	Female	Yes	FL resident	EGYPT; ISRAEL	Unknown	03/09/20
286	Volusia	66	Female	Yes	FL resident	EGYPT; GERMANY; ISRAEL	Yes	03/08/20
287	Lee	77	Female	Yes	FL resident	DOMINICAN REPUBLIC	Yes	03/07/20
288	Lee	77	Male	Yes	FL resident	DOMINICAN REPUBLIC	Yes	03/07/20
289	Broward	75	Male	No	FL resident		Yes	03/07/20
290	Broward	65	Male	Yes	FL resident	CAYMAN ISLANDS	No	03/07/20
291	Santa Rosa	71	Male	Yes	FL resident	EGYPT; ISRAEL; JORDAN	No	03/05/20
292	Manatee	63	Male	No	FL resident		Yes	03/02/20
293	Hillsborough	29	Female	Yes	FL resident	ITALY	Yes	03/02/20
294	Walton	77	Female	Yes	Non-FL resident	MI	No	03/18/20
295	Collier	64	Male	Yes	Non-FL resident	FL; HI	No	03/18/20
296	Palm Beach	73	Male	Yes	Non-FL resident	NY	Yes	03/18/20
297	Duval	46	Male	No	Non-FL resident		No	03/18/20
298	Dade	51	Male	Yes	Non-FL resident	CA; IL		03/17/20
299	Osceola	20	Female	Yes	Non-FL resident	SPAIN	No	03/17/20
300	Orange	28	Female	Unknown	Non-FL resident		Unknown	03/17/20
301	Hillsborough	28	Male	Unknown	Non-FL resident		Unknown	03/17/20
302	Sarasota	80	Male	No	Non-FL resident		No	03/16/20
303	Dade	69	Female	Unknown	Non-FL resident		Yes	03/16/20
304	Dade	66	Male	Yes	Non-FL resident	FL; NY	No	03/16/20
305	Alachua	64	Female		Non-FL resident	FL; NY	No	03/16/20
306	Broward	20	Female	Yes	Non-FL resident	IRELAND	Yes	03/15/20
307	Broward	48	Female	Yes	Non-FL resident	FRANCE; IL; NY; TX	Unknown	03/15/20
308	Broward	19	Female	Yes	Non-FL resident	IRELAND	Yes	03/15/20
309	Dade	42	Male	Yes	Non-FL resident	BRAZIL; FL; TX	No	03/15/20
310	Lee	65	Female	Unknown	Non-FL resident	DIVICIE, I E, IA	INU	03/15/20
) TO	LCC	OO	i emale	OHNHOWH	INOTITIE TESTUETIL			03/13/20

Mar 18, 2020 at 5:08 PM

Casa	County	Age	Gender	Travel related	Jurisdiction	Travel detail	Contact with a	Date case
Case							confirmed case	counted
311	Broward	48	Male	Yes	Non-FL resident	GA		03/14/20
312	Alachua	69	Male	Yes	Non-FL resident	SWEDEN	No	03/14/20
313	Collier	79	Female	Yes	Non-FL resident	CT	No	03/14/20
314	Broward	19	Female	Yes	Non-FL resident	IRELAND	Yes	03/14/20
315	Broward	41	Male	Yes	Non-FL resident	SPAIN	Unknown	03/14/20
316	Broward	19	Male	Yes	Non-FL resident	Ireland	Yes	03/14/20
317	Sarasota	70	Male	No	Non-FL resident		No	03/13/20
318	Osceola	65	Male	Yes	Non-FL resident	CANADA	No	03/13/20
319	St. Johns	63	Male	Yes	Non-FL resident	NY	No	03/12/20
320	Lee	57	Male	Yes	Non-FL resident	FL; FRANCE; UNITED KINGDOM	Unknown	03/12/20
321	Alachua	68	Female	Yes	Non-FL resident	GA	No	03/10/20
322	Hillsborough	22	Female	Yes	Non-FL resident	ITALY	Yes	03/03/20
323	Orange	68	Female	Yes	Not diagnosed/isolated in FL	PHILIPPINES; SOUTH KOREA		03/13/20
324	Dade	64	Male	Yes	Not diagnosed/isolated in FL	JAPAN	Yes	03/04/20
325	Leon	59	Female	Yes	Not diagnosed/isolated in FL	JAPAN	Unknown	03/04/20
326	Palm Beach	71	Female	Yes	Not diagnosed/isolated in FL	JAPAN	Yes	03/04/20
327	Okaloosa	66	Female	Yes	Not diagnosed/isolated in FL	JAPAN	Yes	03/04/20
328	Gadsden	54	Male	Yes	Not diagnosed/isolated in FL	JAPAN	Unknown	03/03/20