COVID-19: summary of persons monitored, persons tested, and cases

Data through Oct 3, 2020 verified as of Oct 4, 2020 at 09:25 AM

Data in this report are provisional and subject to change.

Monitored persons: people the Florida Department of Health was notified of for possible monitoring because they are a contact of a case, traveled from China, or were identified by the Centers for Disease Control and Prevention (CDC) as a part of a airline/ship contact investigation

Total reports	277,500
Total persons of high, medium, or unknown risk	273,855
High/medium/unknown risk still being monitored	20,138

Persons tested: includes PCR and antigen test results received by the Department of Health from the state public health laboratory (BPHL), as well as commercial and hospital laboratories

	Florida residents	Non-Florida residents
Total tested	5,382,685	21,397
Positive	707,751	8,708
Negative	4,667,771	12,644
Inconclusive	7,163	45

Cases: people with positive PCR or antigen test resul	lt
Total cases	716,459
Florida residents	707,751
Non-Florida residents	8,708
Type of testing	
Florida residents	707,751
Positive by BPHL/CDC	25,253
Positive by commercial/hospital lab	682,498
PCR positive	689,253
Antigen positive	18,498
Non-Florida residents	8,708
Positive by BPHL/CDC	258
Positive by commercial/hospital lab	8,450
PCR positive	8,200
Antigen positive	508
Characteristics	
Florida residents hospitalized	44,709
Florida resident deaths	14,671
Non-Florida resident deaths	174
Hospitalized counts include anyone who was hospitalized at during their illness. It does not reflect the number of people of hospitalized.	
More information on deaths identified through death certifica available on the National Center for Health Statistics website www.cdc.gov/nchs/nvss/vsrr/COVID19/index.htm.	
Risk factors for Florida residents	
Traveled	5,930
Contact with a known case	260,932
Traveled and contact with a known case	6,263
Neither	434,626
No travel and no contact	90,761
Travel is unknown	242,972
Contact is unknown	185,368
Contact is pending	139,467

Travel can be unknown and contact can be unknown or pending for the same case, these numbers will sum to more than the "neither" total.

COVID-19: cases and laboratory testing over time

Data through Oct 3, 2020 verified as of Oct 4, 2020 at 09:25 AM

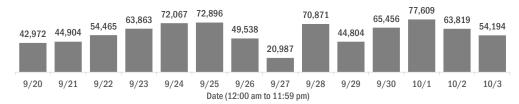
Data in this report are provisional and subject to change.



Laboratory testing for Florida residents over the past 2 weeks

Number of Florida residents tested per day

These counts include the number of people for whom the Department received PCR or antigen laboratory results by day. People tested on multiple days will be included for each day a new result was received. A person is only counted once for each day they are tested, regardless of whether multiple specimens are tested or multiple results are received.



Number and percent of Florida residents with positive test results

The percent of positive results ranged from 4.92% to 7.54% over the past 2 weeks and was 5.10% yesterday.

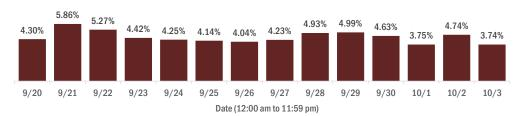
These counts include the number of people for whom the Department received PCR or antigen laboratory results by day. People tested on multiple days will be included for each day a new result was received. A person is only counted once for each day they are tested, regardless of whether multiple specimens are tested or multiple results are received. If a person has a positive specimen and a negative specimen in the same day, only the positive result is counted.



Percent positivity for new cases in Florida residents

The percent of positive results ranged from 3.74% to 5.86% over the past 2 weeks and was 3.74% yesterday.

This percent is the number of people who test PCR- or antigen-positive for the first time divided by all the people tested that day, excluding people who have previously tested positive.



Data through Oct 3, 2020 verified as of Oct 4, 2020 at 09:25 AM

Data in this report are provisional and subject to change.

Age group	Cases	Cases Hospitaliz		ations	Deaths	
0-4 years	12,132	2%	286	1%	0	0%
5-14 years	30,236	4%	263	1%	5	0%
15-24 years	112,765	16%	1,158	3%	33	0%
25-34 years	129,753	18%	2,506	6%	90	1%
35-44 years	113,548	16%	3,769	8%	258	2%
45-54 years	111,675	16%	5,640	13%	607	4%
55-64 years	92,131	13%	7,880	18%	1,612	11%
65-74 years	54,499	8%	8,842	20%	3,116	21%
75-84 years	31,649	4%	8,293	19%	4,263	29%
85+ years	18,377	3%	6,066	14%	4,687	32%
Unknown	986	0%	6	0%	0	0%
Total	707,751		44,709		14,671	

Gender	Cases	
Female	364,198	51%
Male	340,116	48%
Unknown	3,437	0%
Total	707,751	

Ethnicity	Cases	Cases		Hospitalizations		
Hispanic	206,096	29%	12,956	29%	3,740	25%
Non-Hispanic	295,228	42%	29,082	65%	9,599	65%
Unknown	206,427	29%	2,671	6%	1,332	9%
Total	707,751		44,709		14,671	

Race and ethnicity	Cases		Hospitaliz	ations	Deaths	
White	321,643	45%	26,960	60%	9,960	68%
Hispanic	135,427	19%	9,045	20%	2,913	20%
Non-Hispanic	163,280	23%	16,963	38%	6,508	44%
Unknown	22,936	3%	952	2%	539	4%
Black	109,848	16%	10,578	24%	2,787	19%
Hispanic	5,107	1%	458	1%	108	1%
Non-Hispanic	95,246	13%	9,817	22%	2,560	17%
Unknown	9,495	1%	303	1%	119	1%
Other race	95,846	14%	5,541	12%	1,188	8%
Hispanic	48,740	7%	3,100	7%	580	4%
Non-Hispanic	31,268	4%	2,162	5%	481	3%
Unknown	15,838	2%	279	1%	127	1%
Unknown race	180,414	25%	1,630	4%	736	5%
Hispanic	16,822	2%	353	1%	139	1%
Non-Hispanic	5,434	1%	140	0%	50	0%
Unknown	158,158	22%	1,137	3%	547	4%
Total	707,751		44,709		14,671	

Hospitalization counts include anyone who was hospitalized at some point during their illness. It does not reflect the number of people currently hospitalized. Other race includes any person with a race of American Indian/Alaskan native, Asian, native Hawaiian/Pacific Islander, or other.

COVID-19: deaths in Florida residents and staff of long-term care facilities

Data through Oct 3, 2020 verified as of Oct 4, 2020 at 09:25 AM

Data in this report are provisional and subject to change.

For current cases in residents or staff of long-term care facilities, please visit: https://floridahealthcovid19.gov/

TOT CUITCHE CUSCS II	in residents of staff of forig	term oare ra	omico, picase visi	c. nccps.//nondance	and loovid 13	·.60*/
County	Deaths		County	Deaths		Coun
Dade	808	14%	Hernando	63	1%	Wash
Palm Beach	609	10%	Jackson	61	1%	Gilchr
Pinellas	535	9%	Indian River	59	1%	Gads
Broward	412	7%	Okaloosa	59	1%	Lafay
Hillsborough	315	5%	Clay	55	1%	Calho
Polk	286	5%	Osceola	50	1%	Jeffer
Lee	247	4%	Suwannee	49	1%	Taylo
Duval	186	3%	Citrus	42	1%	Baker
Brevard	185	3%	St. Johns	35	1%	Flagle
Sarasota	158	3%	Highlands	33	1%	Bradf
St. Lucie	152	3%	Bay	29	0%	Harde
Seminole	150	3%	Leon	28	0%	Holme
Marion	143	2%	Alachua	27	0%	Levy
Orange	140	2%	Sumter	24	0%	Monre
Volusia	135	2%	Nassau	23	0%	Desot
Manatee	130	2%	Columbia	21	0%	Dixie
Escambia	114	2%	Hendry	18	0%	Gulf
Collier	102	2%	Santa Rosa	17	0%	Total
Pasco	100	2%	Putnam	14	0%	
Lake	91	2%	Okeechobee	13	0%	
Martin	91	2%	Walton	13	0%	
Charlotte	64	1%	Madison	12	0%	

gov/		
County	Deaths	
Washington	12	0%
Gilchrist	10	0%
Gadsden	8	0%
Lafayette	7	0%
Calhoun	6	0%
Jefferson	6	0%
Taylor	4	0%
Baker	3	0%
Flagler	3	0%
Bradford	2	0%
Hardee	2	0%
Holmes	2	0%
Levy	2	0%
Monroe	2	0%
Desoto	1	0%
Dixie	1	0%
Gulf	1	0%
Total	5,970	

Note: cases are summarized by the county of usual residence. Residents and staff may be cases associated with facilities that are n ot in their county of usual residence, resulting in cases being included below for counties that do not have facilities with known cases.

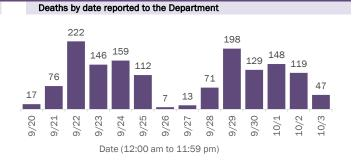
COVID-19: cases in Florida residents who have died

Data through Oct 3, 2020 verified as of Oct 4, 2020 at 09:25 AM

Data in this report are provisional and subject to change.

Demographics for all identified COVID-19 deaths

Madian - --- 70

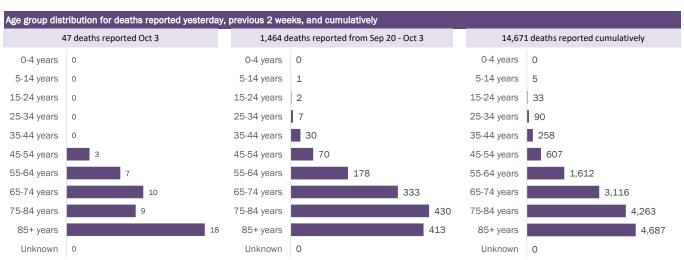


Median age: 79	9 years			
Age group	Deaths	Cases	Case fatality rate	Mortality rate per 100,000 population
0-4 years	0	12,132	0.0%	0.0
5-14 years	5	30,236	0.0%	0.2
15-24 years	33	112,765	0.0%	1.3
25-34 years	90	129,753	0.1%	3.2
35-44 years	258	113,548	0.2%	9.9
45-54 years	607	111,675	0.5%	21.8
55-64 years	1,612	92,131	1.7%	55.7
65-74 years	3,116	54,499	5.7%	128.4
75-84 years	4,263	31,649	13.5%	303.6
85+ years	4,687	18,377	25.5%	811.6
Unknown	0	986	0.0%	
Total	14,671	707,751	2.1%	67.9

Race	Deaths	Cases	Case fatality rate	Mortality rate per 100,000 population
White	9,960	321,643	3.1%	59.6
Black	2,787	109,848	2.5%	76.2
Other	1,188	95,846	1.2%	95.5
Unknown	736	180,414	0.4%	
Total	14,671	707,751	2.1%	67.9

Gender	Deaths	Cases	Case fatality rate	Mortality rate per 100,000 population
Female	6,540	364,198	1.8%	59.2
Male	8,129	340,116	2.4%	77.0
Unknown	2	3,437	0.1%	
Total	14,671	707,751	2.1%	67.9

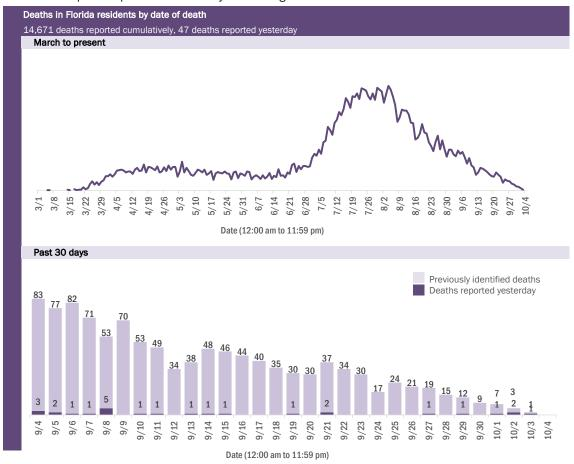
Ethnicity	Deaths	Cases	Case fatality rate	Mortality rate per 100,000 population
Hispanic	3,740	206,096	1.8%	65.9
Non-Hispanic	9,599	295,228	3.3%	60.3
Unknown	1,332	206,427	0.6%	
Total	14,671	707,751	2.1%	67.9



COVID-19: cases in Florida residents who have died

Data through Oct 3, 2020 verified as of Oct 4, 2020 at 09:25 AM

Data in this report are provisional and subject to change.



COVID-19: characteristics of 716,459 cases

Data through Oct 3, 2020 verified as of Oct 4, 2020 at 09:25 AM

Data in this report are provisional and subject to change.

Tables below include cases in Florida residents and non-Florida residents.

All 67 Florida counties have cases:

County	FL resident ca	ases	Non-FL resident cases	Total cases	FL resident deaths	FL death rate
Dade	171,032	24%	1,173	172,205	3,334	1.9%
Broward	77,267	11%	667	77,934	1,420	1.8%
Palm Beach	46,663	7%	416	47,079	1,394	3.0%
Hillsborough	42,675	6%	216	42,891	671	1.6%
Orange	40,478	6%	462	40,940	481	1.2%
Duval	30,633	4%	352	30,985	429	1.4%
Pinellas	22,355	3%	154	22,509	763	3.4%
Lee	20,457	3%	323	20,780	474	2.3%
Polk	20,346	3%	79	20,425	531	2.6%
Collier	12,784	2%	125	12,909	228	1.8%
Osceola	12,676 l	2%	84	12,760	158	1.2%
Escambia	11,332	2%	1,146	12,478	243	2.1%
Manatee	11,643	2%	123	11,766	295	2.5%
Volusia	11,040	2%	70	11,110	260	2.4%
Leon	10,521	1%	321	10,842	82	0.8%
Marion	9,920 l	1%	18	9,938	303	3.1%
Pasco	9,411	1%	65	9,476	210	2.2%
Brevard	9,341	1%	32	9,373	305	3.3%
Seminole	9,177	1%	36	9,213	227	2.5%
Alachua	8,462	1%	86	8,548	63	0.7%
Sarasota	8,278	1%	65	8,343	264	3.2%
St. Lucie	8,178	1%	27	8,205	292	3.6%
Lake	7,640	1%	53	7,693	197	2.6%
Bay	6,070 l	1%	124	6,194	113	1.9%
St. Johns	5,410	1%	108	5,518	74	1.4%
Santa Rosa	5,379	1%	51	5,430	78	1.5%
Clay	5,268	1%	17	5,285	105	2.0%
Okaloosa	5,134	1%	42	5,176	119	2.3%
Martin	4,953	1%	32	4,985	143	2.9%
Columbia	3,882	1%	13	3,895	60	1.5%
Indian River	3,298	0%	27	3,325	118	3.6%
Hernando	3,220	0%	19	3,239	135	4.2%
Charlotte	3,141	0%	8	3,149	140	4.5%
Gadsden	2,885	0%	9	2,894	47	1.6%
Jackson	2,842	0%	33	2,875	82	2.9%

			Non-FL		FL	FL
County	FL resident	cases		Total cases	resident	death
-		201	cases		deaths	rate
Citrus	2,827	0%	8	2,835	108	3.8%
Suwannee	2,754	0%	17	2,771	71	2.6%
Sumter	2,436	0%	10	2,446	73	3.0%
Highlands	2,224	0%	11	2,235	91	4.1%
Nassau	2,034	0%	148	2,182	48	2.4%
Putnam	2,160	0%	2	2,162	41	1.9%
Hendry	2,086	0%	2	2,088	40	1.9%
Walton	1,832	0%	175	2,007	25	1.4%
Monroe	1,832	0%	37	1,869	22	1.2%
Flagler	1,773	0%	14	1,787	28	1.6%
Unknown	182	0%	1,603	1,785	0	0.0%
Okeechobee	1,589	0%	3	1,592	28	1.8%
Desoto	1,579	0%	3	1,582	27	1.7%
Baker	1,522	0%	1	1,523	13	0.9%
Hardee	1,392	0%	7	1,399	11	0.8%
Taylor	1,342	0%	3	1,345	13	1.0%
Lafayette	1,233	0%	0	1,233	12	1.0%
Wakulla	1,152	0%	6	1,158	10	0.9%
Bradford	1,150	0%	1	1,151	9	0.8%
Washington	1,079	0%	11	1,090	23	2.1%
Levy	1,049	0%	6	1,055	10	1.0%
Madison	1,005	0%	17	1,022	20	2.0%
Union	992	0%	0	992	18	1.8%
Gulf	876	0%	10	886	14	1.6%
Hamilton	859	0%	6	865	8	0.9%
Dixie	834	0%	1	835	9	1.1%
Holmes	754	0%	14	768	9	1.2%
Franklin	639	0%	4	643	4	0.6%
Calhoun	629	0%	1	630	13	2.1%
Jefferson	557	0%	11	568	9	1.6%
Glades	549	0%	0	549	4	0.7%
Gilchrist	520	0%	0	520	14	2.7%
Liberty	519	0%	0	519	8	1.5%
Total	707,751		8,708	716,459	14,671	2.1%

Data through Oct 3, 2020 verified as of Oct 4, 2020 at 09:25 AM

Data in this report are provisional and subject to change.

The table below includes the cities and counties of residence for cases in Florida residents based on the patient's ZIP Code.

City and county	Cases
Miami, Dade	97,688
Orlando, Orange	30,078
Jacksonville, Duval	28,363
Tampa, Hillsborough	25,140
Hialeah, Dade	23,865
Fort Lauderdale, Broward	16,734
Hollywood, Broward	14,467
West Palm Beach, Palm Beach	11,532
Homestead, Dade	11,143
Kissimmee, Osceola	10,062
Tallahassee, Leon	9,648
Naples, Collier	9,538
Pensacola, Escambia	9,124
Saint Petersburg, Pinellas	9,077
Pompano Beach, Broward	8,825
Fort Myers, Lee	8,423
Bradenton, Manatee	7,909
Ocala, Marion	7,675
Gainesville, Alachua	6,987
Boca Raton, Palm Beach	6,891
Lakeland, Polk	6,648
Lake Worth, Palm Beach	6,308
Sarasota, Sarasota	5,847
Miramar, Broward	4,986
Port Saint Lucie, St. Lucie	4,843
Cape Coral, Lee Miami Gardens, Dade	4,770 4,749
Clearwater, Pinellas	4,749
Boynton Beach, Palm Beach	4,148
Lehigh Acres, Lee	3,927
Panama City, Bay	3,883
Winter Haven, Polk	3,849
Lake City, Columbia	3,627
Miami Beach, Dade	3,481
Coral Springs, Broward	3,441
Delray Beach, Palm Beach	3,191
Missing, Broward	3,085
Sunrise, Broward	2,885
Davie, Broward	2,871
Saint Augustine, St. Johns	2,851
Fort Pierce, St. Lucie	2,836
Milton, Santa Rosa	2,819
Miami Lakes, Dade	2,797
Coral Gables, Dade	2,746
Plant City, Hillsborough	2,725
Riverview, Hillsborough	2,698
Melbourne, Brevard	2,692
Brandon, Hillsborough	2,691
Daytona Beach, Volusia	2,584
Apopka, Orange	2,535
Cutler Ridge, Dade	2,405
Missing, Dade	2,364
Immokalee, Collier	2,335
Largo, Pinellas	2,332
Stuart, Martin	2,326
Vero Beach, Indian River	2,304
Live Oak, Suwannee	2,276
Sanford, Seminole	2,252

Data through Oct 3, 2020 verified as of Oct 4, 2020 at 09:25 AM

Data in this report are provisional and subject to change.

The table below includes the cities and counties of residence for cases in Florida residents based on the patient's ZIP Code.

City and county	Coooo
City and county	Cases
Plantation, Broward	2,210
North Miami Beach, Dade	2,208
Deerfield Beach, Broward	2,178
Orange Park, Clay	2,156
Opa Locka, Dade	2,154
Tamarac, Broward	2,145
Saint Cloud, Osceola	2,118
Jupiter, Palm Beach	2,070
New Port Richey, Pasco	2,062
Doral, Dade	2,000
Palm Bay, Brevard	1,987
Clermont, Lake	1,926
Deltona, Volusia	1,901
Weston, Broward	1,864
Palmetto, Manatee	1,719
Margate, Broward	1,718
Deland, Volusia	1,677
Spring Hill, Hernando	1,669
Fort Walton Beach, Okaloosa	1,662
Lake Worth Beach, Palm Beach	1,651
Port Charlotte, Charlotte	1,630
Davenport, Polk	1,595
Winter Park, Orange	1,541
Coconut Creek, Broward	1,540
Haines City, Polk	1,539
Palm Beach Gardens, Palm Beach	1,529
North Lauderdale, Broward	1,487
Okeechobee, Okeechobee	1,486
Winter Garden, Orange	1,476
Oviedo, Seminole	1,460
Altamonte Springs, Seminole	1,455
Hallandale, Broward	1,443
Ocoee, Orange	1,425
Arcadia, Desoto	1,401
North Miami, Dade	1,365
Quincy, Gadsden	1,345
Palm Coast, Flagler	1,343
Land O Lakes, Pasco	1,322
Palm Harbor, Pinellas	1,311
Wellington, Palm Beach	1,310
Bonita Springs, Lee	1,299
Leesburg, Lake	1,275
Wesley Chapel, Pasco	1,266
Ruskin, Hillsborough	1,261
Perry, Taylor	1,206
Mayo, Lafayette	1,198
Valrico, Hillsborough	1,195
Lutz, Hillsborough	1,181
Royal Palm Beach, Palm Beach	1,176
Missing, Palm Beach	1,175
Punta Gorda, Charlotte	1,159
Oakland Park, Broward	1,158
Middleburg, Clay	1,145
Brooksville, Hernando	1,140
Carol City, Dade	1,131
Pinellas Park, Pinellas	1,119
Seminole, Pinellas	1,093
Crossings, Dade	1,093
Clewiston, Hendry	1,085
olomotoli, fichaly	1,000

Data through Oct 3, 2020 verified as of Oct 4, 2020 at 09:25 AM

Data in this report are provisional and subject to change.

The table below includes the cities and counties of residence for cases in Florida residents based on the patient's ZIP Code.

City and county	Cases
Crestview, Okaloosa	1,062
Pembroke Pines, Broward	1,059
Longwood, Seminole	1,047
North Port, Sarasota	1,036
Coconut Grove, Dade	1,027
Casselberry, Seminole	1,018
Palatka, Putnam Ormond Beach, Volusia	1,012
	1,006
Wimauma, Hillsborough	1,001
Bartow, Polk	996
Belle Glade, Palm Beach	987 969
Windermere, Orange	969
Indiantown, Martin	946
Cocoa, Brevard	943
Sebring, Highlands Green Cove Springs, Clay	941
Century, Escambia	933
Cantonment, Escambia	932
Crawfordville, Wakulla	929
Lynn Haven, Bay	925
Jacksonville Beach, Duval	910
Biscayne Park, Dade	904
Auburndale, Polk	884
Kissimmee, Polk	883
,	858
Port Orange, Volusia Graceville, Jackson	845
	841
Key West, Monroe Lake Mary, Seminole	835
Lake Wales, Polk	832
Chipley, Washington	827
Florida City, Dade	826
Starke, Bradford	820
Everglades National Park, Dade	817
Marianna, Jackson	810
Dade City, Pasco	801
Gulf Breeze, Santa Rosa	788
Hudson, Pasco	787
Zephyrhills, Pasco	781
Port Richey, Pasco	776
Panama City Beach, Bay	766
North Fort Myers, Lee	760
Venice, Sarasota	755
Tavares, Lake	741
Inverness, Citrus	724
Merritt Island, Brevard	714
El Portal, Dade	714
Saint Johns, St. Johns	711
Aventura, Dade	708
Fernandina Beach, Nassau	708
Missing, Hillsborough	705
Tarpon Springs, Pinellas	702
Mulberry, Polk	695
Labelle, Hendry	691
Navarre, Santa Rosa	685
Sanderson, Baker	680
Loxahatchee, Palm Beach	675
Seffner, Hillsborough	665
Riviera Beach, Palm Beach	663
Lake Butler, Union	659

Data through Oct 3, 2020 verified as of Oct 4, 2020 at 09:25 AM

Data in this report are provisional and subject to change.

The table below includes the cities and counties of residence for cases in Florida residents based on the patient's ZIP Code.

City and county	Cases
	656
Destin, Okaloosa	
Missing, Duval	653
Niceville, Okaloosa	653
Avon Park, Highlands	645 638
Sarasota, Manatee	
Ponte Vedra Beach, St. Johns	634
Cooper City, Broward	632
Fleming Island, Clay	632
Wauchula, Hardee	629
The Villages, Sumter	629
Santa Rosa Beach, Walton	614
Maitland, Orange	613
Eustis, Lake	611 608
Titusville, Brevard	608
Defuniak Springs, Walton	604
Jasper, Hamilton	
Mount Dora, Lake	603
Holiday, Pasco	603
Winter Springs, Seminole	597
Orange City, Volusia	596 595
Palm City, Martin	585
Missing, Collier	584
Dover, Hillsborough	580
Madison, Madison	
Olympia Heights, Dade	579 579
Coral, Dade	574
Dunedin, Pinellas Uleta, Dade	574
Missing, Orange	569
Rockledge, Brevard	567
New Smyrna Beach, Volusia	562
Parrish, Manatee	552
Bonifay, Holmes	548
Key Biscayne, Dade	546
Havana, Gadsden	536
Coleman, Sumter	533
Dania, Broward	529
Parkland, Broward	528
Groveland, Lake	527
Gibsonton, Hillsborough	518
South Bay, Palm Beach	510
Chattahoochee, Gadsden	510
Hobe Sound, Martin	507
Odessa, Hillsborough	506
Missing, Polk	504
Macclenny, Baker	501
Moore Haven, Glades	499
Missing, Pasco	497
Estero, Lee	496
Wewahitchka, Gulf	492
Lantana, Palm Beach	487
Monticello, Jefferson	484
Cross City, Dixie	481
Missing, St. Lucie	479
Missing, St. Johns	477
Pahokee, Palm Beach	471
Lithia, Hillsborough	458
Missing, Santa Rosa	454
Pace, Santa Rosa	450

Data through Oct 3, 2020 verified as of Oct 4, 2020 at 09:25 AM

Data in this report are provisional and subject to change.

The table below includes the cities and counties of residence for cases in Florida residents based on the patient's ZIP Code.

City and county	Cases
Palm Springs, Palm Beach	433
	433
Alachua, Alachua Wildwood, Sumter	420
Atlantic Beach, Duval	418
Sun City Center, Hillsborough	416
Lauderdale Lakes, Broward	415
Fellsmere, Indian River	413
	412
Oldsmar, Pinellas South Miami, Dade	409
	409
Crescent City, Putnam	403
Debary, Volusia Bristol, Liberty	404
, ,	
Yulee, Nassau	399 391
Blountstown, Calhoun	
Polk City, Polk	391
Summerfield, Marion	389
Carrabelle, Franklin	387
Pinecrest, Dade	385
Frostproof, Polk	382 380
Lake Placid, Highlands	
Missing, Brevard	371
Crystal River, Citrus	371
Lauderhill, Broward	369
North Palm Beach, Palm Beach	368
Missing, Volusia	359
Belleview, Marion	359
Centerville, Leon	357
Sebastian, Indian River	356
Apollo Beach, Hillsborough	354
Callahan, Nassau	352
Bowling Green, Hardee	348
Florida State University, Leon	344
Sweetwater, Dade	340
Missing, Marion	338
Ponte Vedra, St. Johns	337
Missing, Citrus	332
Williston, Levy	332
Dunnellon, Marion	331
Newberry, Alachua	326
Fort Meade, Polk	321
Homosassa, Citrus	320
Missing, Osceola	318
Hilliard, Nassau	317
Ellenton, Manatee	316
Jensen Beach, Martin	312
Wilton Manors, Broward	312
Lady Lake, Lake	309
Bushnell, Sumter	307
Fisher Island, Dade	307
Trenton, Gilchrist	294
Safety Harbor, Pinellas	293
Old Town, Dixie	283
Chiefland, Levy	279
Missing, Hernando	273
Port Saint Joe, Gulf	269
Lecanto, Citrus	266
Missing, Hendry	263
Sneads, Jackson	263
Key Largo, Monroe	259

Data through Oct 3, 2020 verified as of Oct 4, 2020 at 09:25 AM

Data in this report are provisional and subject to change.

The table below includes the cities and counties of residence for cases in Florida residents based on the patient's ZIP Code.

City and county	Cases
Raiford, Union	258
Malone, Jackson	258
Edgewater, Volusia	256
Beverly Hills, Citrus	255
Mary Esther, Okaloosa	250
Lake Alfred, Polk	250
Shalimar, Okaloosa	247
Missing, Seminole	242
Missing, Hardee	242
Freeport, Walton	242
Missing, Highlands	232
Keystone Heights, Clay	229
Missing, Okaloosa	229
Mascotte, Lake	229
Thonotosassa, Hillsborough	222
Southwest Ranches, Broward	221
Glen Saint Mary, Baker	221
Missing, Madison	220
Bronson, Levy	216
Palmetto Bay, Dade	216
Satellite Beach, Brevard	215
Dunnellon, Citrus	214
Missing, Lake	212
Jacksonville, St. Johns	210
Missing, Indian River	207
Minneola, Lake	206
Missing, Sarasota	204
Marco Island, Collier	204
Cocoa Beach, Brevard	203
Spring Hill, Pasco	200
Marathon, Monroe	199
Midway, Gadsden	198
Belle Isle, Orange	194
Missing, Nassau	194
Neptune Beach, Duval	191
Oakland, Orange	191
Citra, Marion	190
West Melbourne, Brevard	190
High Springs, Alachua	188
Fort White, Columbia	188
Cottondale, Jackson	187
Nokomis, Sarasota	184
Missing, Lee	183
Missing, Martin	175
Englewood, Charlotte	175
Sorrento, Lake	174
Pierson, Volusia	171
Myakka City, Manatee	170
Hernando, Citrus	169
Missing, Monroe	168
Indialantic, Brevard	168
Miramar Beach, Walton	162
Missing, Pinellas	162
Fruitland Park, Lake	160
Lake Park, Palm Beach	157
Bell, Gilchrist	157
Umatilla, Lake	157
Jay, Santa Rosa	155
Zolfo Springs, Hardee	155
Long Opinigo, Haraco	100

Data through Oct 3, 2020 verified as of Oct 4, 2020 at 09:25 AM

Data in this report are provisional and subject to change.

The table below includes the cities and counties of residence for cases in Florida residents based on the patient's ZIP Code.

City and county	Cases
Clearwater Beach, Pinellas	152
De Leon Springs, Volusia	151
Missing, Desoto	151
Missing, Flagler	151
Silver Springs, Marion	150
Haverhill, Palm Beach	150
Missing, Clay	150
Missing, Wakulla	149
Molino, Escambia	149
Jennings, Hamilton	149
South Daytona, Volusia	148
Bunnell, Flagler	144
Tavernier, Monroe	144
Gulfport, Pinellas	143
Holly Hill, Volusia	143
Missing, Jackson	140
Edgewood, Orange	138
Lawtey, Bradford	138
Palm Beach, Palm Beach	136
Gretna, Gadsden	135
Medley, Dade	135
Englewood, Sarasota	134
Youngstown, Bay	134
Oxford, Sumter	134
Bay Harbor Islands, Dade	133
Flagler Beach, Flagler	132
Kenneth City, Pinellas	129
Branford, Suwannee	129
Ocklawaha, Marion	128
Trinity, Pasco	127
Interlachen, Putnam	126
Tequesta, Palm Beach	126
Archer, Alachua	124
Missing, Gadsden	121
East Palatka, Putnam Alva, Lee	120 120
Missing, Baker	119
Weeki Wachee. Hernando	119
Greenville, Madison	119
Missing, Leon	118
Montverde, Lake	117
Greenwood, Jackson	116
Eagle Lake, Polk	116
Missing, Bradford	115
Missing, Bay	113
Hawthorne, Alachua	113
Missing, Gulf	112
Apalachicola, Franklin	111
Altha, Calhoun	109
Missing, Manatee	109
Missing, Levy	108
Clair-Mel City, Hillsborough	108
South Pasadena, Pinellas	108
Cape Canaveral, Brevard	107
Floral City, Citrus	107
Missing, Sumter	106
Dundee, Polk	103
Baker, Okaloosa Mims Brayard	103
Mims, Brevard	103

Data through Oct 3, 2020 verified as of Oct 4, 2020 at 09:25 AM

Data in this report are provisional and subject to change.

The table below includes the cities and counties of residence for cases in Florida residents based on the patient's ZIP Code.

City and county	Cases
Melbourne Beach, Brevard	101
Missing, Washington	100
O Brien, Suwannee	100
Missing, Okeechobee	98
Satsuma, Putnam	98
White Springs, Hamilton	98
Gotha, Orange	97
Missing, Suwannee	95
Rotunda West, Charlotte	95
Osprey, Sarasota	95
Melrose, Putnam	94
Southport, Bay	93
Hiawassee, Orange	92
Hastings, St. Johns	91
Webster, Sumter	91
Missing, Walton	90
Azalea Park, Orange	90
Fort Myers Beach, Lee	90
Missing, Alachua	87
Lehigh, Lee	87
Zellwood, Orange	86
Chuluota, Seminole	85
Geneva, Seminole	85
Missing, Calhoun	84
Grand Island, Lake	84
Grand Ridge, Jackson	84
Indian Harbour Beach, Brevard	83
Lake Panasoffkee, Sumter	82
Eastpoint, Franklin	81
Missing, Taylor	81
Reddick, Marion	80
Alford, Jackson	79
Vernon, Washington	79
Ave Maria, Collier	78
Pomona Park, Putnam	77
Eglin Air Force Base, Okaloosa	76
Mcdavid, Escambia	74
Indian Rocks Beach, Pinellas San Antonio, Pasco	72 71
,	70
Missing, Holmes	70
Wellborn, Suwannee Westville, Holmes	69
Elkton, St. Johns	69
Lockhart, Orange	69
Fountain, Bay	67
Mcalpin, Suwannee	67
Lee, Madison	66
Avon Park, Polk	66
Lakewood Ranch, Manatee	66
Anthony, Marion	66
Celebration, Osceola	65
West Miami, Dade	64
Astatula, Lake	62
Temple Terrace, Hillsborough	62
Missing, Gilchrist	62
Juno Beach, Palm Beach	62
Bryceville, Nassau	61
Ponce De Leon, Holmes	61
Surfside, Dade	61

Data through Oct 3, 2020 verified as of Oct 4, 2020 at 09:25 AM

Data in this report are provisional and subject to change.

The table below includes the cities and counties of residence for cases in Florida residents based on the patient's ZIP Code.

City and county	Cases
	61
Missing, Escambia Morriston, Levy	61
Weirsdale, Marion	60 60
Valparaiso, Okaloosa	57
Greenacres, Palm Beach	57
Mangonia Park, Palm Beach	57
Missing, Liberty	57
Poinciana, Polk Cloud Lake, Palm Beach	55
Air Mail Facility, Dade	55
Eatonville, Orange	55
Missing, Dixie	54
Hosford, Liberty	54
Bay Lake, Orange	54
Fort Mccoy, Marion	54
Inlet Beach, Walton	53
Islamorada, Monroe	53
Malabar, Brevard	53
Missing, Franklin	53
Sanibel, Lee	53
Stock Island, Monroe	53
Howey-In-The-Hills, Lake	52
University Of FI, Alachua	52
Missing, Union	52
Viera, Brevard	51
Bokeelia, Lee	51
Center Hill, Sumter	51
Micanopy, Alachua	50
Seville, Volusia	50
Bal Harbour, Dade	50
Citrus Springs, Citrus	50
Babson Park, Polk	49
Lake Helen, Volusia	49
Caryville, Washington	49
Missing, Putnam	49
Laurel Hill, Okaloosa	49
Fern Park, Seminole	48
Missing, Jefferson	48
Sebastian, Brevard	48
Carrollwood, Hillsborough	48
Missing, Columbia	48
Lake Hamilton, Polk	47 47
Atlantis, Palm Beach	44
Steinhatchee, Taylor Cutler Bay, Dade	44
Sumterville, Sumter	44
Belleair, Pinellas	43
Christmas, Orange	43
Dinsmore, Duval	42
Hallandale Beach, Broward	42
San Mateo, Putnam	42
Osteen, Volusia	41
Lady Lake, Sumter	40
Summerland Key, Monroe	40
Waldo, Alachua	39
Greensboro, Gadsden	39
Lauderdale By The Sea, Broward	39
Welaka, Putnam	38
The Villages, Lake	38

Data through Oct 3, 2020 verified as of Oct 4, 2020 at 09:25 AM

Data in this report are provisional and subject to change.

The table below includes the cities and counties of residence for cases in Florida residents based on the patient's ZIP Code.

City and county	Cases
Holt, Okaloosa	38
•	37
Big Pine Key, Monroe	37
University Of Central Florida, Orange Sewalls Point, Martin	37
Brooker, Bradford	36
Princeton, Dade	35
Odessa, Pasco	35
Altoona, Lake	35
Hypoluxo, Palm Beach	34
Cinco Bayou, Okaloosa	34
Madeira Beach, Pinellas	34
Sopchoppy, Wakulla	34
Missing, Charlotte	34
Matlacha, Lee	34
Hampton, Bradford	33
Canal Point, Palm Beach	33
Flemington, Marion	33
Grant-Valkaria. Brevard	33
Missing, Unknown	33
Yalaha, Lake	32
University Of South Florida, Hillsborough	32
Sunny Isles Beach, Dade	31
Astor, Lake	31
Barefoot Bay, Brevard	31
Manalapan, Palm Beach	31
Golden Beach, Dade	30
Felda, Hendry	30
Kendall, Dade	30
South Fort Myers, Lee	30
Saint James City, Lee	30
Destin, Walton	29
Campbellton, Jackson	29
Bascom, Jackson	28
Bradenton Beach, Manatee	28
Placida, Charlotte	28
Kindred, Osceola	28
Patrick Air Force Base, Brevard	28
Oak Hill, Volusia	28
Clarksville, Calhoun	28
Palm Beach Shores, Palm Beach	28
Ochopee, Collier	27
Panacea, Wakulla	27
Callaway, Bay	27
Holmes Beach, Manatee	27
Hollister, Putnam	26
Inglis, Levy	26
Longboat Key, Manatee	26
Missing, Lafayette	26
Naranja, Dade	26
Paisley, Lake	26
Palma Ceia, Hillsborough	26
Belleair Beach, Pinellas	26
Missing, Glades	26
South Miami Heights, Dade	25
Lamont, Jefferson	25
University Of Central FI, Orange	25
Florida State, Leon	25
Crystal Beach, Pinellas	25
F M, Lee	25

Data through Oct 3, 2020 verified as of Oct 4, 2020 at 09:25 AM

Data in this report are provisional and subject to change.

The table below includes the cities and counties of residence for cases in Florida residents based on the patient's ZIP Code.

City and county	Cases
Florahome, Putnam	24
Fruit Cove, St. Johns	23
Winter Park, Seminole Ponce Inlet, Volusia	23
Jupiter, Martin	23
Alafaya, Orange	22
Florida Dept Of Corrections, Union	22
Village Of Wellington, Palm Beach	22
Georgetown, Putnam	22
Baldwin, Duval	21
Singer Island, Palm Beach	21
Miami Springs, Dade	20
Pinetta, Madison	20
Harmony, Osceola	20
Hialeah Gardens, Dade	19
Waverly, Polk	19
Lighthouse Point, Broward	19
Highland Beach, Palm Beach	18
Lutz, Pasco	18
Ona, Hardee	18
Walnut Hill, Escambia	18
Fort Denaud, Hendry	17
Terra Ceia, Manatee	17
Miami Shores, Dade	17
Okahumpka, Lake	17
Tice, Lee	17
North Bay Village, Dade	17
Tierra Verde, Pinellas	17
Florida Gulf Coast Univ, Lee	17
West Panama City Beach, Bay	17
Miami, Unknown	16
Bonita Beach, Lee	16
Saint Pete Beach, Pinellas	16
Bellview, Escambia	16
Santa Fe, Alachua	16
West Park, Broward	16
Tioga, Alachua	16
Lorida, Highlands	15
Balm, Hillsborough	15
Buena Ventura Lakes, Osceola	15
Eaton Park, Polk	15
Dania Beach, Broward	15
Pensacola Beach, Santa Rosa	15
Palm Shores, Brevard	15
Kinard, Calhoun	14
North Redington Beach, Pinellas	14
Bay Pines, Pinellas	14
Mexico Beach, Bay	14
Sydney, Hillsborough	14
Nocatee, Desoto	14
Saint Leo, Pasco	14
Ocean Ridge, Palm Beach	13
Sun City, Hillsborough	13
Village Of Palmetto Bay, Dade	13
University Of Miami, Dade	13
Intercession City, Osceola	13
Tangerine, Orange	13
Florida A And M University, Leon	13
La Crosse, Alachua	12

Data through Oct 3, 2020 verified as of Oct 4, 2020 at 09:25 AM

Data in this report are provisional and subject to change.

The table below includes the cities and counties of residence for cases in Florida residents based on the patient's ZIP Code.

City and county	Cases
Bagdad, Santa Rosa	12 12
Tyndall Air Force Base, Bay	12
Kathleen, Polk	12
Palmdale, Glades Labelle, Glades	12
Goulds, Dade	12
Kenansville, Osceola	12
Lulu, Columbia	12
Bayonet Point, Pasco	12
Orange Lake, Marion	12
Treasure Island, Pinellas	12
Homosassa Springs, Citrus	11
Key Colony Beach, Monroe	11
Highland City, Polk	11
South Palm Beach, Palm Beach	11
Univ Of FI Student Dorms, Alachua	11
Paxton, Walton	11
North Venice, Sarasota	11
Unknown, Dade	10
Reunion, Osceola	10
Lake Suzy, Desoto	10
Cedar Key, Levy	10
Enterprise, Volusia	10
Hernando Beach, Hernando	9
Lacoochee. Pasco	9
Indian Lake Estates, Polk	9
Salt Springs, Marion	9
Wabasso, Indian River	9
Branford, Lafayette	9
Dowling Park, Suwannee	9
Bostwick, Putnam	9
Horseshoe Beach, Dixie	9
Hurlburt Field, Okaloosa	9
Micco, Brevard	9
Kissimmee, Orange	8
Bradley, Polk	8
Hialeah, Unknown	8
Missing, Hamilton	8
Sparr, Marion	8
Lake City, Suwannee	8
Ebro, Washington	8
Penney Farms, Clay	8
Venus, Highlands	8
Mcintosh, Marion	8
Pasadena, Pinellas	8
Perrine, Dade	8
Heathrow, Seminole	8
Aloma, Orange	8
Earleton, Alachua	8
Poinciana, Osceola	8
Eloise, Polk	8
Gonzalez, Escambia	7
Tallevast, Manatee	7
Saint Marks, Wakulla	7
University Of Tampa, Hillsborough	7
Goodland, Collier	7
Wahneta, Polk	7
West Delray Beach, Palm Beach	7
Perdido Key, Escambia	7

Data through Oct 3, 2020 verified as of Oct 4, 2020 at 09:25 AM

Data in this report are provisional and subject to change.

The table below includes the cities and counties of residence for cases in Florida residents based on the patient's ZIP Code.

City and county	Cases
Plymouth, Orange	7
Loughman, Polk	7
Candler, Marion	7
Jacksonville, Unknown	7
Lake Como, Putnam	7
Hawthorne, Putnam	6
Hallandle Beach, Broward	6
Long Boat Key, Manatee	6
Champions Gate, Polk	6
Bonifay, Washington	6
Palma Sola, Manatee	6
Murdock, Charlotte	6
Unknown, Orange	6
Homeland, Polk	6
Anna Maria, Manatee	6
Trilby, Pasco	6
New Smyrna, Volusia	6
Nichols, Polk	6
Evinston, Alachua	6
Steinhatchee, Dixie	6
Psl, Unknown	6
Rubonia, Manatee	6
Gulf Hammank Laur	6
Gulf Hammock, Levy	6
White Springs, Columbia	6 5
Stetson University, Volusia Pensacola, Unknown	5
Rosemary Beach, Walton	5
Florida State Univ Admin, Leon	5
Maxville, Duval	5
Miromar Lakes, Lee	5
Nobleton, Hernando	5
Northdale, Hillsborough	5
Port Saint John, Brevard	5
Mayport Naval Station, Duval	5
Fort Charlotte, Charlotte	5
Ponce De Leon, Walton	5
Maitland, Seminole	5
Wausau, Washington	5
Woodville, Leon	5
Yankeetown, Levy	5
Saint George Island, Franklin	5
Green Acres, Palm Beach	5
Cortez, Manatee	5
Boca Grande, Lee	5
Mango, Hillsborough	5
Parker, Bay	5
Lake Monroe, Seminole	5
Little Torch Key, Monroe	5
Lowell, Marion	5
Apopka, Seminole	5
Ferndale, Lake	5
Siesta Key, Sarasota	5
Ridge Manor, Pasco	5
Quail Heights, Dade	4
Saint Lucie West, St. Lucie	4
Ponte Vedra, Duval	4
The Villages, Marion	4
University Park, Manatee	4

Data through Oct 3, 2020 verified as of Oct 4, 2020 at 09:25 AM

Data in this report are provisional and subject to change.

The table below includes the cities and counties of residence for cases in Florida residents based on the patient's ZIP Code.

City and county	Cases
Belleair Bluffs, Pinellas	4
Laud-By-The-Sea, Broward	4
Valkaria, Brevard	4
Pembroke Park, Broward	4
Pine Hills, Orange	4
Shady Grove, Taylor	4
Mayport, Duval	4
Buckingham, Lee	4
Alturas, Polk	4
Forest City, Orange	4
Davenport, Osceola	4
Westlake, Palm Beach	4
Long Key, Monroe	4
Redington Shores, Pinellas	4
Cudjoe Key, Monroe	4
Bayshore Gardens, Manatee	4
Leisure City, Dade	4
Florida International University, Dade	4
Durant, Hillsborough	4
Oneco, Manatee	4
Fanning Springs, Gilchrist	4
City Of Sunrise, Broward	4
Babcock Ranch, Lee	4
Holder, Citrus	4
Hollywood, Unknown	4
International Service Center, Dade	4
Gulf Stream, Palm Beach	4
Graham, Bradford	4
Westchase, Hillsborough	4
Wakulla Springs, Wakulla	4
Ft Pierce, St. Lucie	4
Ybor City, Hillsborough	4
Shady Hills, Pasco	4
San Carlos Park, Lee	3
Miami Gardens, Unknown	3
Morriston, Marion	3
Lakeshore, Polk	3
Longboat Key, Sarasota	3
Sugarloaf, Monroe	3
Pine Castle, Orange	3
Ozona, Pinellas	3
Orchid, Indian River	3
Cypress, Jackson	3
Clarcona, Orange	3
Virginia Gardens, Dade	3
Vernon, Bay	3
Indian River Shores, Indian River	3
Mayport Naval Housing, Duval	3
Braden River, Manatee	3
Elfers, Pasco	3
Fpo, Duval	3
Cypress Gardens, Polk	3
Salem, Taylor	3
Mount Plymouth, Lake	3
Citrus Hills, Citrus	3
El Jobean, Charlotte	3
Basinger, Okeechobee	3
Lauderhill, Unknown	3
Roseland, Indian River	3

Data through Oct 3, 2020 verified as of Oct 4, 2020 at 09:25 AM

Data in this report are provisional and subject to change.

The table below includes the cities and counties of residence for cases in Florida residents based on the patient's ZIP Code.

City and county Cases Point Washington, Walton 3 West Palm Beach, Unknown 3 Cottondale, Washington 3 Crystal Springs, Pasco 3 Daytona Beach Shores, Volusia 3 Deer Island, Lake 3 Duette, Manatee 3 East Lake, Marion 3 Everglades City, Collier 3 Eglin, Okaloosa 3 Grove City, Charlotte 3 Redington Beach, Pinellas 3 Port Salerno, Martin 3 Eealman, Pinellas 3 Port Salerno, Martin 3 Lealman, Pinellas 3 Margate, Unknown 3 Telogia, Liberty 3 Orlando, Breward 3 Fort Ogden, Desoto 3 Chokoloskee, Collier 3 Graceville, Holmes 3 Jacksonville, Clay 3 Florence Villa, Polk 3 West Bradenton, Manatee 3 Lynbrook, Broward 3
West Palm Beach, Unknown 3 Cottondale, Washington 3 Crystal Springs, Pasco 3 Daytona Beach Shores, Volusia 3 Deer Island, Lake 3 Duette, Manatee 3 East Lake, Marion 3 Everglades City, Collier 3 Eglin, Okaloosa 3 Grove City, Charlotte 3 Redington Beach, Pinellas 3 Port Salerno, Martin 3 Lealman, Pinellas 3 Margate, Unknown 3 Telogia, Liberty 3 Orlando, Brevard 3 Fort Ogden, Desoto 3 Chokoloskee, Collier 3 Graceville, Holmes 3 Jacksonville, Clay 3 Florence Villa, Polk 3 West Bradenton, Manatee 3 Lynbrook, Broward 3 Indian Shores, Pinellas 3 Jensen Beach, St. Lucie 3 Hallandale Beach, Unknown 3 Brooksville, Pasco 3
Cottondale, Washington 3 Crystal Springs, Pasco 3 Daytona Beach Shores, Volusia 3 Deer Island, Lake 3 Duette, Manatee 3 East Lake, Marion 3 Everglades City, Collier 3 Eglin, Okaloosa 3 Grove City, Charlotte 3 Redington Beach, Pinellas 3 Port Salerno, Martin 3 Lealman, Pinellas 3 Margate, Unknown 3 Telogia, Liberty 3 Orlando, Brevard 3 Fort Ogden, Desoto 3 Chokoloskee, Collier 3 Graceville, Holmes 3 Jacksonville, Clay 3 Florence Villa, Polk 3 West Bradenton, Manatee 3 Lynbrook, Broward 3 Indian Shores, Pinellas 3 Jensen Beach, St. Lucie 3 Hallandale Beach, Unknown 3 Brooksville, Pasco 3 Captiva, Lee 3 <
Crystal Springs, Pasco 3 Daytona Beach Shores, Volusia 3 Deer Island, Lake 3 Duette, Manatee 3 East Lake, Marion 3 Everglades City, Collier 3 Eglin, Okaloosa 3 Grove City, Charlotte 3 Redington Beach, Pinellas 3 Port Salerno, Martin 3 Lealman, Pinellas 3 Margate, Unknown 3 Telogia, Liberty 3 Orlando, Brevard 3 Fort Ogden, Desoto 3 Chokoloskee, Collier 3 Graceville, Holmes 3 Jacksonville, Clay 3 Florence Villa, Polk 3 West Bradenton, Manatee 3 Lynbrook, Broward 3 Indian Shores, Pinellas 3 Jensen Beach, St. Lucie 3 Hallandale Beach, Unknown 3 Brooksville, Pasco 3 Captiva, Lee 3 Fort Lauderdale, Unknown 3
Daytona Beach Shores, Volusia 3 Deer Island, Lake 3 Duette, Manatee 3 East Lake, Marion 3 Everglades City, Collier 3 Eglin, Okaloosa 3 Grove City, Charlotte 3 Redington Beach, Pinellas 3 Port Salerno, Martin 3 Lealman, Pinellas 3 Margate, Unknown 3 Telogia, Liberty 3 Orlando, Brevard 3 Fort Ogden, Desoto 3 Chokoloskee, Collier 3 Graceville, Holmes 3 Jacksonville, Clay 3 Florence Villa, Polk 3 West Bradenton, Manatee 3 Lynbrook, Broward 3 Indian Shores, Pinellas 3 Jensen Beach, St. Lucie 3 Hallandale Beach, Unknown 3 Brooksville, Pasco 3 Captiva, Lee 3 Fort Lauderdale, Unknown 3 Trenton, Levy 3
Deer Island, Lake 3 Duette, Manatee 3 East Lake, Marion 3 Everglades City, Collier 3 Eglin, Okaloosa 3 Grove City, Charlotte 3 Redington Beach, Pinellas 3 Port Salerno, Martin 3 Lealman, Pinellas 3 Margate, Unknown 3 Telogia, Liberty 3 Orlando, Brevard 3 Fort Ogden, Desoto 3 Chokoloskee, Collier 3 Graceville, Holmes 3 Jacksonville, Clay 3 Florence Villa, Polk 3 West Bradenton, Manatee 3 Lynbrook, Broward 3 Indian Shores, Pinellas 3 Jensen Beach, St. Lucie 3 Hallandale Beach, Unknown 3 Brooksville, Pasco 3 Captiva, Lee 3 Fort Lauderdale, Unknown 3 Trenton, Levy 3 Putnam Hall, Putnam 3 O
Duette, Manatee 3 East Lake, Marion 3 Everglades City, Collier 3 Eglin, Okaloosa 3 Grove City, Charlotte 3 Redington Beach, Pinellas 3 Port Salerno, Martin 3 Lealman, Pinellas 3 Margate, Unknown 3 Telogia, Liberty 3 Orlando, Brevard 3 Fort Ogden, Desoto 3 Chokoloskee, Collier 3 Graceville, Holmes 3 Jacksonville, Clay 3 Florence Villa, Polk 3 West Bradenton, Manatee 3 Lynbrook, Broward 3 Indian Shores, Pinellas 3 Jensen Beach, St. Lucie 3 Hallandale Beach, Unknown 3 Brooksville, Pasco 3 Captiva, Lee 3 Fort Lauderdale, Unknown 3 Trenton, Levy 3 Putnam Hall, Putnam 3 Orlando, Unknown 3 Ra
East Lake, Marion 3 Everglades City, Collier 3 Eglin, Okaloosa 3 Grove City, Charlotte 3 Redington Beach, Pinellas 3 Port Salerno, Martin 3 Lealman, Pinellas 3 Margate, Unknown 3 Telogia, Liberty 3 Orlando, Brevard 3 Fort Ogden, Desoto 3 Chokoloskee, Collier 3 Graceville, Holmes 3 Jacksonville, Clay 3 Florence Villa, Polk 3 West Bradenton, Manatee 3 Lynbrook, Broward 3 Indian Shores, Pinellas 3 Jensen Beach, St. Lucie 3 Hallandale Beach, Unknown 3 Brooksville, Pasco 3 Captiva, Lee 3 Fort Lauderdale, Unknown 3 Trenton, Levy 3 Putnam Hall, Putnam 3 Orlando, Unknown 3 Ramrod Key, Monroe 2 <td< td=""></td<>
Everglades City, Collier 3 Eglin, Okaloosa 3 Grove City, Charlotte 3 Redington Beach, Pinellas 3 Port Salerno, Martin 3 Lealman, Pinellas 3 Margate, Unknown 3 Telogia, Liberty 3 Orlando, Brevard 3 Fort Ogden, Desoto 3 Chokoloskee, Collier 3 Graceville, Holmes 3 Jacksonville, Clay 3 Florence Villa, Polk 3 West Bradenton, Manatee 3 Lynbrook, Broward 3 Indian Shores, Pinellas 3 Jensen Beach, St. Lucie 3 Hallandale Beach, Unknown 3 Brooksville, Pasco 3 Captiva, Lee 3 Fort Lauderdale, Unknown 3 Trenton, Levy 3 Putnam Hall, Putnam 3 Orlando, Unknown 3 Ramrod Key, Monroe 2 River Ranch, Polk 2 <td< td=""></td<>
Eglin, Okaloosa 3 Grove City, Charlotte 3 Redington Beach, Pinellas 3 Port Salerno, Martin 3 Lealman, Pinellas 3 Margate, Unknown 3 Telogia, Liberty 3 Orlando, Brevard 3 Fort Ogden, Desoto 3 Chokoloskee, Collier 3 Graceville, Holmes 3 Jacksonville, Clay 3 Florence Villa, Polk 3 West Bradenton, Manatee 3 Lynbrook, Broward 3 Indian Shores, Pinellas 3 Jensen Beach, St. Lucie 3 Hallandale Beach, Unknown 3 Brooksville, Pasco 3 Captiva, Lee 3 Fort Lauderdale, Unknown 3 Trenton, Levy 3 Putnam Hall, Putnam 3 Orlando, Unknown 3 Ramrod Key, Monroe 2 River Ranch, Polk 2 Port Charlotte, Unknown 2
Grove City, Charlotte 3 Redington Beach, Pinellas 3 Port Salerno, Martin 3 Lealman, Pinellas 3 Margate, Unknown 3 Telogia, Liberty 3 Orlando, Brevard 3 Fort Ogden, Desoto 3 Chokoloskee, Collier 3 Graceville, Holmes 3 Jacksonville, Clay 3 Florence Villa, Polk 3 West Bradenton, Manatee 3 Lynbrook, Broward 3 Indian Shores, Pinellas 3 Jensen Beach, St. Lucie 3 Hallandale Beach, Unknown 3 Brooksville, Pasco 3 Captiva, Lee 3 Fort Lauderdale, Unknown 3 Trenton, Levy 3 Putnam Hall, Putnam 3 Orlando, Unknown 3 Ramrod Key, Monroe 2 River Ranch, Polk 2 Port Charlotte, Unknown 2 Seven Springs, Pasco 2
Redington Beach, Pinellas 3 Port Salerno, Martin 3 Lealman, Pinellas 3 Margate, Unknown 3 Telogia, Liberty 3 Orlando, Brevard 3 Fort Ogden, Desoto 3 Chokoloskee, Collier 3 Graceville, Holmes 3 Jacksonville, Clay 3 Florence Villa, Polk 3 West Bradenton, Manatee 3 Lynbrook, Broward 3 Indian Shores, Pinellas 3 Jensen Beach, St. Lucie 3 Hallandale Beach, Unknown 3 Brooksville, Pasco 3 Captiva, Lee 3 Fort Lauderdale, Unknown 3 Trenton, Levy 3 Putnam Hall, Putnam 3 Orlando, Unknown 3 Ramrod Key, Monroe 2 River Ranch, Polk 2 Port Charlotte, Unknown 2 Seven Springs, Pasco 2 Niceville, Walton 2
Port Salerno, Martin 3 Lealman, Pinellas 3 Margate, Unknown 3 Telogia, Liberty 3 Orlando, Brevard 3 Fort Ogden, Desoto 3 Chokoloskee, Collier 3 Graceville, Holmes 3 Jacksonville, Clay 3 Florence Villa, Polk 3 West Bradenton, Manatee 3 Lynbrook, Broward 3 Indian Shores, Pinellas 3 Jensen Beach, St. Lucie 3 Hallandale Beach, Unknown 3 Brooksville, Pasco 3 Captiva, Lee 3 Fort Lauderdale, Unknown 3 Trenton, Levy 3 Putnam Hall, Putnam 3 Orlando, Unknown 3 Ramrod Key, Monroe 2 River Ranch, Polk 2 Port Charlotte, Unknown 2 Seven Springs, Pasco 2 Niceville, Walton 2 None, Dade 2
Lealman, Pinellas 3 Margate, Unknown 3 Telogia, Liberty 3 Orlando, Brevard 3 Fort Ogden, Desoto 3 Chokoloskee, Collier 3 Graceville, Holmes 3 Jacksonville, Clay 3 Florence Villa, Polk 3 West Bradenton, Manatee 3 Lynbrook, Broward 3 Indian Shores, Pinellas 3 Jensen Beach, St. Lucie 3 Hallandale Beach, Unknown 3 Brooksville, Pasco 3 Captiva, Lee 3 Fort Lauderdale, Unknown 3 Trenton, Levy 3 Putnam Hall, Putnam 3 Orlando, Unknown 3 Ramrod Key, Monroe 2 River Ranch, Polk 2 Port Charlotte, Unknown 2 Seven Springs, Pasco 2 Niceville, Walton 2 None, Dade 2
Margate, Unknown 3 Telogia, Liberty 3 Orlando, Brevard 3 Fort Ogden, Desoto 3 Chokoloskee, Collier 3 Graceville, Holmes 3 Jacksonville, Clay 3 Florence Villa, Polk 3 West Bradenton, Manatee 3 Lynbrook, Broward 3 Indian Shores, Pinellas 3 Jensen Beach, St. Lucie 3 Hallandale Beach, Unknown 3 Brooksville, Pasco 3 Captiva, Lee 3 Fort Lauderdale, Unknown 3 Trenton, Levy 3 Putnam Hall, Putnam 3 Orlando, Unknown 3 Ramrod Key, Monroe 2 River Ranch, Polk 2 Port Charlotte, Unknown 2 Seven Springs, Pasco 2 Niceville, Walton 2 None, Dade 2
Telogia, Liberty 3 Orlando, Brevard 3 Fort Ogden, Desoto 3 Chokoloskee, Collier 3 Graceville, Holmes 3 Jacksonville, Clay 3 Florence Villa, Polk 3 West Bradenton, Manatee 3 Lynbrook, Broward 3 Indian Shores, Pinellas 3 Jensen Beach, St. Lucie 3 Hallandale Beach, Unknown 3 Brooksville, Pasco 3 Captiva, Lee 3 Fort Lauderdale, Unknown 3 Trenton, Levy 3 Putnam Hall, Putnam 3 Orlando, Unknown 3 Ramrod Key, Monroe 2 River Ranch, Polk 2 Port Charlotte, Unknown 2 Seven Springs, Pasco 2 Niceville, Walton 2 None, Dade 2
Orlando, Brevard 3 Fort Ogden, Desoto 3 Chokoloskee, Collier 3 Graceville, Holmes 3 Jacksonville, Clay 3 Florence Villa, Polk 3 West Bradenton, Manatee 3 Lynbrook, Broward 3 Indian Shores, Pinellas 3 Jensen Beach, St. Lucie 3 Hallandale Beach, Unknown 3 Brooksville, Pasco 3 Captiva, Lee 3 Fort Lauderdale, Unknown 3 Trenton, Levy 3 Putnam Hall, Putnam 3 Orlando, Unknown 3 Ramrod Key, Monroe 2 River Ranch, Polk 2 Port Charlotte, Unknown 2 Seven Springs, Pasco 2 Niceville, Walton 2 None, Dade 2
Fort Ogden, Desoto 3 Chokoloskee, Collier 3 Graceville, Holmes 3 Jacksonville, Clay 3 Florence Villa, Polk 3 West Bradenton, Manatee 3 Lynbrook, Broward 3 Indian Shores, Pinellas 3 Jensen Beach, St. Lucie 3 Hallandale Beach, Unknown 3 Brooksville, Pasco 3 Captiva, Lee 3 Fort Lauderdale, Unknown 3 Trenton, Levy 3 Putnam Hall, Putnam 3 Orlando, Unknown 3 Ramrod Key, Monroe 2 River Ranch, Polk 2 Port Charlotte, Unknown 2 Seven Springs, Pasco 2 Niceville, Walton 2 None, Dade 2
Chokoloskee, Collier 3 Graceville, Holmes 3 Jacksonville, Clay 3 Florence Villa, Polk 3 West Bradenton, Manatee 3 Lynbrook, Broward 3 Indian Shores, Pinellas 3 Jensen Beach, St. Lucie 3 Hallandale Beach, Unknown 3 Brooksville, Pasco 3 Captiva, Lee 3 Fort Lauderdale, Unknown 3 Trenton, Levy 3 Putnam Hall, Putnam 3 Orlando, Unknown 3 Ramrod Key, Monroe 2 River Ranch, Polk 2 Port Charlotte, Unknown 2 Seven Springs, Pasco 2 Niceville, Walton 2 None, Dade 2
Graceville, Holmes 3 Jacksonville, Clay 3 Florence Villa, Polk 3 West Bradenton, Manatee 3 Lynbrook, Broward 3 Indian Shores, Pinellas 3 Jensen Beach, St. Lucie 3 Hallandale Beach, Unknown 3 Brooksville, Pasco 3 Captiva, Lee 3 Fort Lauderdale, Unknown 3 Trenton, Levy 3 Putnam Hall, Putnam 3 Orlando, Unknown 3 Ramrod Key, Monroe 2 River Ranch, Polk 2 Port Charlotte, Unknown 2 Seven Springs, Pasco 2 Niceville, Walton 2 None, Dade 2
Jacksonville, Clay 3 Florence Villa, Polk 3 West Bradenton, Manatee 3 Lynbrook, Broward 3 Indian Shores, Pinellas 3 Jensen Beach, St. Lucie 3 Hallandale Beach, Unknown 3 Brooksville, Pasco 3 Captiva, Lee 3 Fort Lauderdale, Unknown 3 Trenton, Levy 3 Putnam Hall, Putnam 3 Orlando, Unknown 3 Ramrod Key, Monroe 2 River Ranch, Polk 2 Port Charlotte, Unknown 2 Seven Springs, Pasco 2 Niceville, Walton 2 None, Dade 2
Florence Villa, Polk 3 West Bradenton, Manatee 3 Lynbrook, Broward 3 Indian Shores, Pinellas 3 Jensen Beach, St. Lucie 3 Hallandale Beach, Unknown 3 Brooksville, Pasco 3 Captiva, Lee 3 Fort Lauderdale, Unknown 3 Trenton, Levy 3 Putnam Hall, Putnam 3 Orlando, Unknown 3 Ramrod Key, Monroe 2 River Ranch, Polk 2 Port Charlotte, Unknown 2 Seven Springs, Pasco 2 Niceville, Walton 2 None, Dade 2
West Bradenton, Manatee 3 Lynbrook, Broward 3 Indian Shores, Pinellas 3 Jensen Beach, St. Lucie 3 Hallandale Beach, Unknown 3 Brooksville, Pasco 3 Captiva, Lee 3 Fort Lauderdale, Unknown 3 Trenton, Levy 3 Putnam Hall, Putnam 3 Orlando, Unknown 3 Ramrod Key, Monroe 2 River Ranch, Polk 2 Port Charlotte, Unknown 2 Seven Springs, Pasco 2 Niceville, Walton 2 None, Dade 2
Indian Shores, Pinellas 3 Jensen Beach, St. Lucie 3 Hallandale Beach, Unknown 3 Brooksville, Pasco 3 Captiva, Lee 3 Fort Lauderdale, Unknown 3 Trenton, Levy 3 Putnam Hall, Putnam 3 Orlando, Unknown 3 Ramrod Key, Monroe 2 River Ranch, Polk 2 Port Charlotte, Unknown 2 Seven Springs, Pasco 2 Niceville, Walton 2 None, Dade 2
Jensen Beach, St. Lucie 3 Hallandale Beach, Unknown 3 Brooksville, Pasco 3 Captiva, Lee 3 Fort Lauderdale, Unknown 3 Trenton, Levy 3 Putnam Hall, Putnam 3 Orlando, Unknown 3 Ramrod Key, Monroe 2 River Ranch, Polk 2 Port Charlotte, Unknown 2 Seven Springs, Pasco 2 Niceville, Walton 2 None, Dade 2
Hallandale Beach, Unknown 3 Brooksville, Pasco 3 Captiva, Lee 3 Fort Lauderdale, Unknown 3 Trenton, Levy 3 Putnam Hall, Putnam 3 Orlando, Unknown 3 Ramrod Key, Monroe 2 River Ranch, Polk 2 Port Charlotte, Unknown 2 Seven Springs, Pasco 2 Niceville, Walton 2 None, Dade 2
Brooksville, Pasco 3 Captiva, Lee 3 Fort Lauderdale, Unknown 3 Trenton, Levy 3 Putnam Hall, Putnam 3 Orlando, Unknown 3 Ramrod Key, Monroe 2 River Ranch, Polk 2 Port Charlotte, Unknown 2 Seven Springs, Pasco 2 Niceville, Walton 2 None, Dade 2
Captiva, Lee 3 Fort Lauderdale, Unknown 3 Trenton, Levy 3 Putnam Hall, Putnam 3 Orlando, Unknown 3 Ramrod Key, Monroe 2 River Ranch, Polk 2 Port Charlotte, Unknown 2 Seven Springs, Pasco 2 Niceville, Walton 2 None, Dade 2
Fort Lauderdale, Unknown 3 Trenton, Levy 3 Putnam Hall, Putnam 3 Orlando, Unknown 3 Ramrod Key, Monroe 2 River Ranch, Polk 2 Port Charlotte, Unknown 2 Seven Springs, Pasco 2 Niceville, Walton 2 None, Dade 2
Trenton, Levy 3 Putnam Hall, Putnam 3 Orlando, Unknown 3 Ramrod Key, Monroe 2 River Ranch, Polk 2 Port Charlotte, Unknown 2 Seven Springs, Pasco 2 Niceville, Walton 2 None, Dade 2
Putnam Hall, Putnam 3 Orlando, Unknown 3 Ramrod Key, Monroe 2 River Ranch, Polk 2 Port Charlotte, Unknown 2 Seven Springs, Pasco 2 Niceville, Walton 2 None, Dade 2
Orlando, Unknown 3 Ramrod Key, Monroe 2 River Ranch, Polk 2 Port Charlotte, Unknown 2 Seven Springs, Pasco 2 Niceville, Walton 2 None, Dade 2
Ramrod Key, Monroe 2 River Ranch, Polk 2 Port Charlotte, Unknown 2 Seven Springs, Pasco 2 Niceville, Walton 2 None, Dade 2
River Ranch, Polk 2 Port Charlotte, Unknown 2 Seven Springs, Pasco 2 Niceville, Walton 2 None, Dade 2
Port Charlotte, Unknown 2 Seven Springs, Pasco 2 Niceville, Walton 2 None, Dade 2
Seven Springs, Pasco2Niceville, Walton2None, Dade2
Niceville, Walton 2 None, Dade 2
None, Dade 2
Paim City, St. Lucie 2
Fairfield, Marion 2
Fairfield, Marion 2 Archer, Levy 2
Loxahatchee Groves, Palm Beach 2
Upper Key Largo, Monroe 2
Clermont, Polk 2
Doctors Inlet, Clay 2
Hollywood, Dade 2
Inlet Beach, Bay 2
Grandin, Putnam 2
Oklawaha, Marion 2
Ludlam, Dade 2
Laurel, Sarasota 2
Tarpon Springs, Pasco 2
Tampa, Pinellas 2
Watersound, Walton 2
Sunny Hills, Washington 2
Switzerland, St. Johns 2
White City, Gulf 2
Brewton, Escambia 2

Data through Oct 3, 2020 verified as of Oct 4, 2020 at 09:25 AM

Data in this report are provisional and subject to change.

The table below includes the cities and counties of residence for cases in Florida residents based on the patient's ZIP Code.

City and county	Cases
Caryville, Holmes	2
Cassadaga, Volusia	2
Lake Harbor, Palm Beach	2
Lanark Village, Franklin	2
Scottsmoor, Brevard	2
Madison, Unknown	2
Gibsonia, Polk	2
Florida Power & Light Co, Dade	2
Destin, Unknown	2
Alligator Point, Wakulla	2
Bonita Springs, Collier	2
Town N Country, Hillsborough	2
Wewahitchka, Calhoun	2
Sugarloaf Key, Monroe	2
Sand Lake, Orange	2
Miramar, Unknown	2
Mount Dora, Orange	2
Laurel Hill, Walton	2
Miami, Martin	2
Haines City, Orange	2
Jonesville, Alachua	2
Lake Butler, Bradford	2
Bella Collina, Lake	2
Dade City, Hernando	2
Orange Springs, Marion	2
Oakland Park, Unknown	2
Samoset, Manatee	2
Sarasota, Unknown	2
Union Park, Orange	2
Sunrise, Unknown	2
Hillsboro Beach, Broward	2
Deerfield Beach, Unknown	2
Lamont, Taylor	2
Miligan Okalaga	2
Milligan, Okaloosa	
Glenwood, Volusia	2
High Springs, Gilchrist	
Nalcrest, Polk	2
Unknown, Seminole	2
Jacksonville Naval Hospital, Duval	2
Mesa, Unknown Sorrento, Orange	2
	2
Pompano Beach, Unknown Ormond Beach, Flagler	2
Bayou George, Bay	2
Clewiston, Palm Beach	2
Champions Gate, Osceola	2
Yeehaw, Okeechobee	2
Unk, Alachua	1
Uknown, Unknown	1
Watersound, Bay	1
Vero Beach, Unknown	1
Wtixrat, Dade	1
Cicero, Leon	1
Cincinnati, Dade	1
Cape Haze, Charlotte	1
Branford, Gilchrist	1
Cross City, Seminole	1
Alva, Escambia	1
-,	_

Data through Oct 3, 2020 verified as of Oct 4, 2020 at 09:25 AM

Data in this report are provisional and subject to change.

The table below includes the cities and counties of residence for cases in Florida residents based on the patient's ZIP Code.

City and county	Cases
Babcock Ranch, Charlotte	1
Baker, Santa Rosa	1
Hialeahgardens, Dade	1
Hosford, Calhoun	1
Indian Creek Village, Dade	1
Interlachen, Duval	1
Jacksonville Naval Air Station, Duval	1
Duck Key, Monroe	1
Davie, Unknown	1
Oldsrav, Manatee	1
Panama City, Unknown	1
Perth Amboy, Hillsborough	1
Punta Gorda, Unknown	1
Sunrtise, Dade	1
Sharpes, Brevard	1
Saint Lucie Village, St. Lucie	1
Miramar, Dade	1
North Fort Myers, Charlotte	1
North Laud, Unknown	1
Monroe, Hillsborough	1
Lucedale, St. Lucie	1
Jacksonville, Nassau Kingsley Lake, Bradford	1
Kissimmee, Unknown	1
Unknown, Volusia	1
Venetian Islands, Dade	1
Venice, Manatee	1
Westville, Walton	1
Tamarac, Dade	1
Town Of Nocatee, St. Johns	1
Unkn, Duval	1
Northport, Sarasota	1
Orlo Vista, Orange	1
Other, Dade	1
Pass-A-Grille Beach, Pinellas	1
Pensacola Beach, Escambia	1
Red Bay, Holmes	1
Rocky Point, Hillsborough	1
Saint Johns, Duval	1
Hoclywsod, Dade	1
Istachatta, Hernando	1
Kenilworth, Leon	1
Lakeland, Unknown	1
Layton, Monroe	1
Los Angeles, Dade	1
Mckinney, Broward	1
Miamc, Dade	1
Coconut Ck, Unknown	1
Carl Fisher, Dade	1
Brooklyn, Lee	1
Apollo Beach, Manatee	1
Alpharetta, Broward	1
Garden City, Alachua	1
Franklin, Unknown	1
Hallandale, Unknown Homeless, Hillsborough	1
Homeless, Pinellas	1
Hutchinson Island, St. Lucie	1
Greenville, Taylor	1
arconville, rayioi	1

Data through Oct 3, 2020 verified as of Oct 4, 2020 at 09:25 AM

Data in this report are provisional and subject to change.

The table below includes the cities and counties of residence for cases in Florida residents based on the patient's ZIP Code.

City and county	Cases
Lauderdale Lakes, Unknown	1
Kilgore, Dade	1
Indian Rock Beach, Pinellas	1
Island Grove, Alachua	1
Jupiter Inlet, Palm Beach	1
Dade City, Unknown	1
Crestview, Walton	1
Fellsmere, Brevard	1
Fernandina, Nassau	1
Bogota, Unknown	1
Suwannee, Dixie	1
Syracuse, Unknown	1
Twentynine Palms, Broward	1
Seguin, Unknown	1
St Cloud, Orange	1
Seacrest, Walton	1
San Fernando, Unknown	1
San Marcos, Unknown	1
Plantation, Leon	1
Pooler, Broward	1
Panomo City, Bay	1
Pensacola, Dade	1
North Porte, Unknown	1
Notrealville, Polk	1
Okeechobi, Unknown	1
Mount, Lake	1
North Port, Manatee	1
North Lauderdale, Unknown	1
Miami, Broward	1
Miamksaohes, Dade	1
Metter, Manatee	1
Mexico Beach, Gulf Miami Dade, Unknown	1
Vernon, Walton	1
Unknown, Manatee	1
Xifamk, Dade	1
Windermere, Unknown	1
East Rockland Key, Monroe	1
Celebration, Orange	1
Fort Lauderdale, Dade	1
Altamonte Springs, Orange	1
Apo, Collier	1
Arcadia, Unknown	1
Astor, Volusia	1
At Large, Broward	1
Austin, Dade	1
Big Torch Key, Monroe	1
Bonifay, Unknown	1
Lake Worth, Unknown	1
Julington Creek, St. Johns	1
Jupiter Island, Martin	1
Jena, Taylor	1
Milford, Bay	1
Marathon Shores, Monroe	1
Litchfield Park, Unknown	1
Los Angeles, Orange	1
Na, Dade	1
Okeechobee, Highlands	1
Orange Park, Duval	1

Data through Oct 3, 2020 verified as of Oct 4, 2020 at 09:25 AM

Data in this report are provisional and subject to change.

The table below includes the cities and counties of residence for cases in Florida residents based on the patient's ZIP Code.

City and county	Cases
Orlando, Osceola	1
Palatka, Marion	1
Port St Luice, Unknown	1
Port St. Lucie, St. Lucie	1
Pensacola Naval Hospital, Escambia	1
Seacrest, Bay	1
Stiamk, Dade	1
Tavares, Unknown	1
Temple, Palm Beach	1
Unknown, Duval	1
Venice, Dade	1
Weston, Unknown	1
West Hollywood, Broward	1
Webster, Hernando	1
Wilhers By The Coo Veliceia	1
Wilbur By The Sea, Volusia	1
Winterpark, Unknown	1
Unknown Out Of Area, Duval Bryn Mawr, Palm Beach	1
	1
Alys Beach, Bay Amelia City, Nassau	1
Apopka, Unknown	1
Bellmore, Orange	1
Chattanooga, Dade	1
FI State Lot, Leon	1
Fort Walton Beac, Alachua	1
Fortlauderdale, Unknown	1
Ft Pierce, Unknown	1
Garland, Orange	1
Ebro, Bay	1
Eustic, Unknown	1
Everett, Dade	1
Greenacres, Unknown	1
Hallandate Ben, Unknown	1
Homeless, Dade	1
Hickory, Lee	1
Hialeah, Broward	1
Melrose, Bradford	1
Miamt, Dade	1
Mid Florida, Seminole	1
Jacksonville, Dade	1
Innovation, Pasco	1
Lauderdale Hill, Unknown	1
Live Oak, Columbia Pt St Lucie, St. Lucie	1
San Diego, Unknown	1
Palm City, Unknown	1
Ocala, Unknown	1
Ocean Breeze, Martin	1
N/A, Duval	1
Sea Ranch Lakes, Broward	1
Saint Petersburg, Dade	1
San Pedro Sula, Dade	1
Rosemary Beach, Bay	1
Port Charlotte FI, Unknown	1
Wimauma, Manatee	1
Wayne, Dade	1
Sumatra, Liberty	1
Palm Coast, Orange	1

Data through Oct 3, 2020 verified as of Oct 4, 2020 at 09:25 AM

Data in this report are provisional and subject to change.

The table below includes the cities and counties of residence for cases in Florida residents based on the patient's ZIP Code.

City and county	Cases
Opa Locka, Unknown	1
Orange, Orange	1
Orl, Orange	1
Los Angeles, Polk	1
Miami Granders, Dade	1
Green, Clay	1
Fwb, Unknown	1
Gastonia, Polk	1
Goldenrod, Seminole	1
Grand Island, Unknown	1
Hialean, Unknown	1
Hilliard, Dade	1
Holt, Unknown Bartow, Unknown	1
Boca Rotan, Unknown	1
Crestview, Dade	1
Dania, Unknown	1
Darien, Pasco	1
Deltona , Volusia	1
Duke Field Air Force Station, Okaloosa	1
Dunnellon, Levy	1
Worthington Springs, Union	1
Weston, Dade	1
Wesley Chapel, Alachua	1
Tewksbury, Orange	1
Tampa Palms, Hillsborough	1
South Daytona Beach, Volusia	1
San Antonio, Unknown	1
Riverview, Unknown	1
Pine Ridge, Citrus	1
Pineland, Lee	1
Lecanto, Marion	1
Olustee, Baker	1
Opalocka, Dade	1
Okeechobee, St. Lucie	1
Miamf, Dade	1
Hispanic, St. Lucie	1
Florida International Univ, Dade	1
Fort Pierce, Martin	1
Kissimmee, Brevard	1
Dade City, Hillsborough	1
Dallas, Lee	1
Deland, Lake	1
Estero, Collier	1
Fellsmele, Brevard	1
Boca Raton, Unknown	1
Aollywoss, Dade	1
Beverly Beach, Flagler	1
Clermont, Orange	1
Carol Stream, Orange	1
99, Unknown	1
West Villages, Sarasota	1
Los Angeles Ca, Unknown	1
Lake Geneva, Clay Harrison, Pinellas	1
Hailandale, Unknown	1
Homeless, Polk	1
Immokalee, Lee	1
Coconut Creek, Unknown	1
Occorde Oreck, Officiowil	

Data through Oct 3, 2020 verified as of Oct 4, 2020 at 09:25 AM

Data in this report are provisional and subject to change.

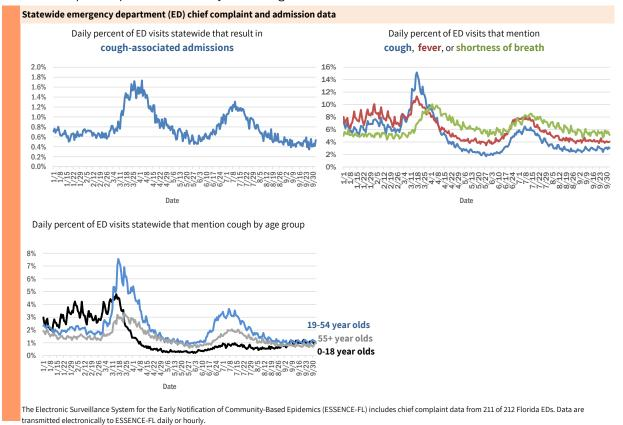
The table below includes the cities and counties of residence for cases in Florida residents based on the patient's ZIP Code.

City and county	Cases
Fort Myers, Unknown	1
Fort Pierce, Unknown	1
Peoria, Unknown	1
Orlando, Lake	1
Newark, Broward	1
Middlesburg, Duval	1
Miami, Palm Beach	1
Mount Pleasant, Gadsden	1
South Miami, Unknown	1
Spring Hill , Hernando	1
Unkown, Seminole	1
Washington, Unknown	1
Wekiva Springs, Seminole	1
Port Everglades, Broward	1
Port Saint Lucie, Martin	1
Saint Augusaintine Beach, St. Johns	1
Saint Augustine Beach, St. Johns	1
Total	707,751

COVID-19: additional surveillance information

Data through Oct 3, 2020 verified as of Oct 4, 2020 at 09:25 AM

Data in this report are provisional and subject to change.



COVID-19: All Florida residents with test results reported

Data through Oct 3, 2020 verified as of Oct 4, 2020 at 09:25 AM

Data in this report are provisional and subject to change.

The table below includes persons with laboratory results that the Department of Health has received electronically or by mail/fax for Florida residents.

County	Awaiting testing	Inconclusive	Negative	Positive	Perc ent posit ive	Total tested
Dade	570	1,994	758,085	171,032	18%	931,111
Broward	110	884	498,652	77,267	13%	576,803
Palm Beach	237	624	326,878	46,663	12%	374,165
Hillsborough	457	528	283,071	42,675	13%	326,274
Orange	429	309	316,562	40,478	11%	357,349
Duval	233	273	250,351	30,633	11%	281,257
Pinellas	18	140	203,513	22,355	10%	226,008
Lee	27	115	126,799	20,457	14%	147,371
Polk	79	112	118,896	20,346	15%	139,354
Collier	45	98	67,930	12,784	16%	80,812
Osceola	222	136	73,663	12,676	15%	86,475
Manatee	14	77	96,936	11,643	11%	108,656
Escambia	6	58	79,592	11,332	12%	90,982
Volusia	93	121	86,465	11,040	11%	97,626
Leon	22	144	79,900	10,521	12%	90,565
Marion	18	112	65,389	9,920	13%	75,421
Pasco	152	57	84,727	9,411	10%	94,195
Brevard	11	63	99,363	9,341	9%	108,767
Seminole	166	68	77,113	9,177	11%	86,358
Alachua	34	30	92,878	8,462	8%	101,370
Sarasota	23	61	87,967	8,278	9%	96,306
St. Lucie	252	53	55,045	8,178	13%	63,276
Lake	188	105	79,503	7,640	9%	87,248
Bay	18	69	28,881	6,070	17%	35,020
St. Johns	15	40	52,997	5,410	9%	58,447
Santa Rosa	39	38	32,004	5,379	14%	37,421
Clay	28	28	44,472	5,268	11%	49,768
Okaloosa	47	53	33,557	5,134	13%	38,744
Martin	49	47	32,895	4,953	13%	37,895
Columbia	5	56	13,869	3,882	22%	17,807
Indian River	50	19	33,727	3,298	9%	37,044
Hernando	5	18	25,200	3,220	11%	28,438
Charlotte	7	39	31,273	3,141	9%	34,453
Gadsden	4	42	14,139	2,885	17%	17,066
Jackson	28	12	14,126	2,842	17%	16,980
Citrus	49	10	23,930	2,827	11%	26,767
Suwannee	2	47	8,643	2,754	24%	11,444
Sumter	30	30	22,613	2,436	10%	25,079
Highlands	12	10	19,406	2,224	10%	21,640
Putnam	18	11	15,661	2,160	12%	17,832
Hendry	1	18	8,309	2,086	20%	10,413
Nassau	47	18	19,425	2,034	9%	21,477
Monroe	46	12	16,283	1,832	10%	18,127
Monroe Walton	46 2	12 37	16,283 11,687	1,832 1,832		18,127 13,556

COVID-19: All Florida residents with test results reported

Data through Oct 3, 2020 verified as of Oct 4, 2020 at 09:25 AM

Data in this report are provisional and subject to change.

The table below includes persons with laboratory results that the Department of Health has received electronically or by mail/fax for Florida residents.

County	Awaiting testing	Inconclusive	Negative	Positive	Perc ent posit ive	Total tested
Okeechobee	4	12	9,701	1,589	14%	11,302
Desoto	6	6	9,736	1,579	14%	11,321
Baker	35	27	6,642	1,522	19%	8,191
Hardee	4	9	6,666	1,392	17%	8,067
Taylor	6	28	5,343	1,342	20%	6,713
Lafayette	3	13	1,485	1,233	45%	2,731
Wakulla	3	43	9,234	1,152	11%	10,429
Bradford	4	20	5,854	1,150	16%	7,024
Washington	12	21	5,908	1,079	15%	7,008
Levy		8	7,734	1,049	12%	8,791
Madison	1	11	5,132	1,005	16%	6,148
Union		17	8,749	992	10%	9,758
Gulf	4	6	4,912	876	15%	5,794
Hamilton	1	2	4,701	859	15%	5,562
Dixie		12	4,537	834	15%	5,383
Holmes	2	10	4,602	754	14%	5,366
Franklin	6	12	4,425	639	13%	5,076
Calhoun	1	10	4,386	629	13%	5,025
Jefferson		15	3,349	557	14%	3,921
Glades		1	971	549	36%	1,521
Gilchrist	1	9	4,238	520	11%	4,767
Liberty			3,068	519	14%	3,587
Unknown	1	37	14,879	182	1%	15,098
Total	4,012	7,163	4,667,771	707,751	13%	5,382,685

COVID-19: testing by laboratory Data through Oct 3, 2020 verified as of Oct 4, 2020 at 09:25 AM

Data in this report are provisional and subject to change.

The numbers in the table below represent the number of Florida and non-Florida residents for whom test results were received by the Department of Health. A person can be tested by more than one laboratory and can have both positive and negative results. Therefore, the sum of the numbers in each column will be larger than the total number of people tested.

LAKELAND REGIONAL MEDICAL CENTER 96 31,498 3,560 10% 35,154 AIT LABORATORIES 30,314 3,362 10% 33,676 AKESOGEN 23,972 3,679 13% 27,651 TALLAHASSEE MEMORIAL HOSPITAL 105 23,361 2,799 11% 26,265 CAPE CORAL HOSPITAL CLINICAL LABORATORY 3 20,612 3,344 14% 23,959 WALGREENS 16 20,014 3,483 15% 23,513 BAPTIST MEDICAL CENTER JACKSONVILLE 2 20,650 1,271 6% 21,923 BAPTIST HOSPITAL OF MIAMI CLINICAL LABORATORY 48 18,558 3,288 15% 21,894	Reporting lab	Inconclusive	Negative	Positive	Percent positive	Total
BIO PERFERNCE LABORATORIES, INC 669, 857	LABORATORY CORPORATION OF AMERICA	1,613	951,378	122,078	11%	1,075,069
GENETWORX 661 39,956 32,877 6% 424,124 CURATIVE LABS LIC 3,427 27,245 42,82 14% 32,291 ELABSETWORK 1,041 125,322 10,330 8% 136,693 NORTHWEST LABORATORY 239 11,330 6,319 5% 124,888 MAKO GENOMICS 5,576 64,612 15,603 14% 115,791 ADVENT HEALTH LAB 112 101,361 14,177 12% 116,869 KORVALARS, INC 1,249 88,866 4,497 5% 94,603 MAYO CLINIC LABORATORIES 228 81,559 8,008 8% 89,885 ROCA LABORATORY SERVICES, LL 37 71,524 6,233 1% 18,102 BIOCAL LABORATORIES LL 37 71,534 6,235 8,838 78,154 MADY SERVICES, LL 387 71,534 6,235 8,831 17,02 BIOCAL LABORATORIES 39 6,525 8,831 17,150 MEDICAL LABORATORIES	QUEST DIAGNOSTICS - TAMPA	7,446	842,752	119,986	12%	970,184
CURATIVE LABS 5,860 378,615 38,816 9% 423,221 REALTOX LABS LLC 3,427 272,645 46,282 14% 322,354 ELABNETWORK 1,041 125,322 10,303 8% 136,693 NORTHWEST LABORATORY 239 118,330 6,319 5% 124,888 MAKO GENOMAS 5,376 194,121 130,301 14.17 12% 115,650 MEDICAL DIAGNOSTIC LABORATORIES 917 3,377 13,501 12% 108,492 MAYO CLINIC LABORATORIES 228 81,559 8,098 9% 89,885 RCA LABORATORY SERVICES, LLC 37 7,092 3,510 4% 82,802 BACKAR LABORATORY SERVICES, LLC 387 7,153 6,233 8% 78,154 BEYCHALL REGIONAL HOSPITAL SOUTH 22 83,70 14,021 18% 77,150 BEYCHALL ACKSONWILLE 17 66,159 8,331 14% 73,91 BEYCHALL ACKSONWILLE 17 66,159 8,31	BIO REFERENCE LABORATORIES, INC	7,114	582,825	109,918	16%	699,857
REALINC LABS LLC	GENETWORX	661	390,586	32,877	8%	424,124
ELABNETWORK 1.041 1.25.322 1.033 8% 136,693 NORTHWEST LABORATORY 29 118,330 5.36 124,888 MACKO GENOMICS 5.376 94,612 15.03 14% 115,791 AUVENT HEALTH LAB 112 101,361 14,177 12% 115,690 MEDICAL DIAGNOSTIC LABORATORIES 1240 88,866 47,77 5% 40,619 MYO CLINIC LABORATORIES 228 81,559 8,098 9% 89,885 RCA LABORATORY SERVICES, LIC 495 70,892 3,510 4% 82,002 BIOCOLLECTIONS WORLDWIDE INC 495 70,890 15% 77,179 BAYCAR LABORATORY SERVICES, LIC 367 71,54 6,233 6% 78,180 BAYCAR LABORATORY SERVICES, LIC 367 76,54 6,231 8% 77,190 BAYCAR LABORATORY SERVICES, LIC 367 76,56 66,25 8,331 11% 77,100 QUEST DIAGNOSTICS NICHOLIS MITTUTE, INC. 345 66,25 8,331 1	CURATIVE LABS	5,860	378,615	38,816	9%	423,291
NORTHWEST LABORATORY 29 118.33 6.319 5% 124,888 MAKO GENOMICS 5,376 94.612 15.803 14% 115,791 MADVENT HEALTH LAB 112 10.1361 14.177 12% 115,680 MEDICAL DIGNOSTIC LABORATORIES 124 88.66 4.67 5% 94,603 MAYO CLINIC LABORATORIES 228 81.559 80,88 9% 89,885 RCA LABORATORY SERVICES, LLC 70.292 3.510 4% 82,802 BIOCOLLECTIONS WORLDWIDE INC 495 70.890 10.317 3% 81,702 BAYCARE LABORATORIES LLC 367 70.890 10.317 13% 81,702 BENCARL REGIONAL MOSPITAL SOUTH 29 63.750 14.021 19% 77,160 QUEST DIAGNOSTICS INCHOLS INSTITUTE, INC 45 65.255 53.31 11% 73,911 SACRED HEART HOSPITAL LABORATORY 2 61.394 7.410 4 61.525 63.877 UF PATHLABS 33 62.591 3.687	REALTOX LABS LLC	3,427	272,645	46,282	14%	322,354
MAKO GENOMICS 5,376	ELABNETWORK	1,041	125,322	10,330	8%	136,693
ADVENT HEALTH LAB	NORTHWEST LABORATORY	239	118,330	6,319	5%	124,888
MEDICAL DIAGNOSTIC LABORATORIES 917 93.774 13.501 12% 108,192 KORVALABS, INC 1.240 88.866 4.497 5% 94,603 MOYO CLINIC LABORATORIES 228 81.559 80,88 9% 89,885 RCA LABORATORY SERVICES, LLC 79.292 3.510 4% 82,802 BIOCOLLECTIONS WORLDWIGH, INC 495 70.909 10.31 13% 81,702 BINCARE LABORATORIES LLC 37 16.55 10.98 14% 77,793 BINCARE LABORATORIES LLC 37 6.155 10.98 14% 77,170 BINCARE LABORATORIES LLC 37 6.155 10.98 14% 77,170 BINCARE LABORATORIES 345 6.253 8.33 11% 77,160 QUEST DIAGNOSTICS NICHOLIS INSTITUTE, INC. 345 6.525 8.331 11% 77,160 GUEST DIAGNOSTICS LABORATORY 29 6.072 22% 6.580 69 63,877 LEP PATHLABS 33 5.251 4 4 <td>MAKO GENOMICS</td> <td>5,376</td> <td>94,612</td> <td>15,803</td> <td>14%</td> <td>115,791</td>	MAKO GENOMICS	5,376	94,612	15,803	14%	115,791
KORVALABS, INC 1.240 88.86 4.497 5% 94.603 MAYO CLINIC LABORATORIES 228 81.599 80,98 89, 89.885 ROCA LABORATORY SERVICES, LIC 79.292 3.510 4% 82.802 BIOCOLLECTIONS WORLDWIDE, INC 495 70.890 10.317 13% 81.702 BAYCARE LABORATORIES LIC 387 71.534 6.333 8% 78,154 MEMORIAL REGIONAL HOSPITAL SOUTH 22 66.755 10.988 14% 77,7160 GUEST DIAGNOSTICS NICHOLI INSTITUTE, INC. 345 66.255 8.331 11% 73,911 SACRED HEART HOSPITAL LABORATORY 2 61.394 7,410 11% 68,006 FORDIA JULIA 49 57,523 5.85 9% 63,877 UF PATHLABS 33 52,591 3,632 6% 56,256 DIATHERIX LABORATORIES 49,095 6,672 12% 55,656 DIATHERIX LABORATORIES 40,005 6,672 12% 55,656 DIATHERIX LABORATO	ADVENT HEALTH LAB	112	101,361	14,177	12%	115,650
MAYO CLINIC LABORATORIES 28 81,599 8,998 9% 89,885 RCA LABORATORY SERVICES, LLC 79,292 3,510 4% 82,802 BAYCARE LABORATORIES LLC 387 71,534 6,233 8% 78,154 MEMORIAL REGIONAL HOSPITAL SOUTH 22 63,750 14,021 18% 77,793 BPHL-JACKSONVILLE 17 66,155 10,988 14% 77,193 BPHL-JACKSONVILLE 17 66,155 10,988 14% 77,193 BPHL-JACKSONVILLE 17 66,155 10,988 14% 77,193 SACRED HEART HOSPITAL LABORATORY 2 61,394 7,410 11% 68,806 FLOYALLAS 33 52,591 3,632 6% 56,256 FLOYALLAS 33 52,591 3,632 6% 56,256 MEMORITA HOSPITAL 4 51,767 3,632 6% 55,767 TAMPA GENERAL HOSPITAL 4 51,767 4,649 5,630 11% 52,254	MEDICAL DIAGNOSTIC LABORATORIES	917	93,774	13,501	12%	108,192
RCA LABORATORY SERVICES, LLC BIOCOLLECTIONS WORLDWIDE, INC BIOCOLLECTIONS WORLDWIDE, INC BY 70,809 10,317 13% 81,702 BYCAREL LABORATORIES LLC BYCAREL LABORATORIES NICHOLS INSTITUTE, INC. BYCAREL PLAREL LABORATORY BYCAREL LABORATORIES BYCAREL	KORVALABS, INC	1,240	88,866	4,497	5%	94,603
BIOCOLLECTIONS WORLDWIDE, INC 495 70,890 10,317 13% 81,702 BAYCARE LABORATORIES LLC 387 71,534 6,233 8% 78,1544 MEMORIAL REGIONAL HOSPITAL SOUTH 22 63,750 14,021 18% 77,793 BPHL-JACKSONVILLE 17 60,655 10,988 14% 777,160 QUEST DIAGNOSTICS NICHOLS INSTITUTE, INC 345 65,235 8,331 11% 73,911 SACRED HEART HOSPITAL LABORATORY 2 61,994 7,410 11% 68,806 Florida_Hospital 69 57,923 5,885 9% 63,877 UF PATHLABS 33 52,591 3,632 6% 56,256 DIATHERIX LABORATORIES 49,095 6,672 12% 55,767 TAMPA GENERAL HOSPITAL 44 45,761 45,965 45,976 TAMPA GENERAL HOSPITAL 44 46,423 5,684 11% 55,254 HELIX 447 46,423 5,684 11% 55,254 HELIX 447 46,423 5,684 11% 52,5754 HELIX 447 46,423 5,684 11% 52,5754 HELIX 447 46,423 5,684 11% 52,5754 HELIX 44,005 46,294 5,630 11% 52,5754 HELIX 44,305 46,294 5,630 11% 52,5754 HELIX	MAYO CLINIC LABORATORIES	228	81,559	8,098	9%	89,885
BAYCARE LABORATORIES LLC 387 71,534 6.233 6% 78,154 MEMORIAL REGIONAL HOSPITAL SOUTH 22 63,755 14,021 18% 77,750 SPHL-JACKSONVILLE 17 66,155 14,021 14% 77,160 QUEST DIAGNOSTICS NICHOLS INSTITUTE, INC. 18 65,235 63,331 11% 78,911 SACRED HEART HOSPITAL LABORATORY 19 61,334 74.01 11% 68,806 Florida, Hospital 69 57,923 5,885 9% 63,876 LIP PATHLABS 30 78,915 66,756 62,565 DIATHERIX LABORATORIES 49,095 6,672 12% 55,767 TAMPA GENERAL HOSPITAL 44 51,761 38.91 7 55,566 ORLANDO REG MED CENTER CLINICAL LAB 30 48,575 6,149 11% 55,254 HELIX 44 46,223 6,534 11% 55,254 HELIX 44 44,205 6,537 11% 55,254 HELIX	RCA LABORATORY SERVICES, LLC		79,292	3,510	4%	82,802
MEMORIAL REGIONAL HOSPITAL SOUTH 22 63,750 14,021 18% 77,793 BPHL-JACKSONVILLE 17 66,155 10,988 14% 77,160 QUEST DIAGNOSTICS NICHOLS INSTITUTE, INC. 34 65,235 8,331 11% 73,911 SACRED HEART HOSPITAL LABORATORY 2 61,394 7,410 11% 68,876 Florida_Hospital 69 57,923 5,885 9% 63,877 UF PATHLABS 33 52,991 3,622 60 55,767 TAMPA GENERAL HOSPITAL 4 61,761 3,891 7% 55,676 TAMPA GENERAL HOSPITAL 4 41,761 3,891 7% 55,656 OLAHDRIX GENERAL HOSPITAL 44 46,423 5,684 11% 52,554 HELX 47 46,423 5,689 11% 52,554 HELX 47 46,423 5,689 11% 52,554 HELX 44 46,423 5,689 11% 52,554 HELX	BIOCOLLECTIONS WORLDWIDE, INC	495	70,890	10,317	13%	81,702
BPHL-JACKSONVILLE 17 66.155 10.988 14% 77,160 QUEST DIAGNOSTICS NICHOLS INSTITUTE, INC. 345 65.235 8.331 11% 73,911 SACRED HEART HOSPITAL LABORATORY 2 61.394 7.41 11% 68,806 DIATHERIK LABORATORIES 33 52.51 3.632 6% 56,256 DIATHERIK LABORATORIES 49.095 6.672 12% 55,767 TAMPA GENERAL HOSPITAL 4 51,761 3.891 7% 55,564 TAMPA GENERAL HOSPITAL 447 46.423 5.684 11% 55,5254 RELIX 447 46.423 5.684 11% 55,5254 HELIX 447 46.423 5.684 11% 52,534 HELIX 447 46.423 5.684 11% 52,554 HELIX 447 46.423 5.684 11% 52,554 HELIX 447 46.423 5.684 11% 52,554 HELIX 447 46.4	BAYCARE LABORATORIES LLC	387	71,534	6,233	8%	78,154
QUEST DIAGNOSTICS NICHOLS INSTITUTE, INC. 345 65,235 8,331 11% 73,911 SACRED HEART HOSPITAL LABORATORY 2 61,394 7,410 11% 68,806 Florida, Hospital 69 57,923 5,885 9% 33,877 LEPATHLABS 33 52,591 3,632 6% 56,256 DIATHERIX LABORATORIES 49,095 6,672 12% 55,767 TAMPA GENERAL HOSPITAL 4 51,761 3,891 7% 55,656 ORLANDO REG MED CENTER CLINICAL LAB 530 48,575 6,149 11% 55,254 HELIX 447 46,423 5,684 11% 52,374 MELY 44,46,423 5,684 11% 52,374 MELIX 447 46,223 5,684 11% 52,374 MELIX 447 46,224 45,69 11% 52,274 MEPLATHABING 148 43,19 5,338 11% 48,531 BPHL-MIAMI 222 42,082	MEMORIAL REGIONAL HOSPITAL SOUTH	22	63,750	14,021	18%	77,793
SACRED HEART HOSPITAL LABORATORY 2 61,394 7,410 11% 68,806 Florida_Hospital 69 57,933 5,855 9% 63,877 UF PATHLABS 33 52,591 3,632 6% 56,256 DATHERIX LABORATORIES 49,095 6,672 12% 55,767 TAMPA GENERAL HOSPITAL 4 51,761 3,891 7% 55,656 ORLANDO REG MED CENTER CLINICAL LAB 530 48,575 6,149 11% 55,254 HELIX 447 46,423 5,684 11% 52,574 MELIX 447 44,643 5,684 11% 52,574 MPACT HEALTH BIOMETRIC TESTING, INC 450 44,082 6,537 11% 52,374 MIPLATINAMI 1400 43,093 43,083 11% 50,265 BPHL-MIAMI 22 42,082 8,648 17% 50,255 SETTING MATTERS INC 43,193 5,338 11% 48,531 ARCHELA MPAC (SPECTUM BLVD) 34,193	BPHL-JACKSONVILLE	17	66,155	10,988	14%	77,160
Florida_Hospital 69 57.923 5.885 9% 63.877 UF PATHLABS 33 52.591 3.632 6% 56.256 56.2	QUEST DIAGNOSTICS NICHOLS INSTITUTE, INC.	345	65,235	8,331	11%	73,911
UF PATHLABS 33 52,591 3,632 6% 56,256 DIATHERIX LABORATORIES 49,095 6,672 12% 55,767 TAMPA GENERAL HOSPITAL 4 51,761 3,891 7% 55,656 ORLANDO REG MED CENTER CLINICAL LAB 530 447 46,452 5,684 11% 52,554 MELIX 447 46,452 5,684 11% 52,574 MIPACT HEALTH BIOMETRIC TESTING, INC 450 46,294 5,630 11% 52,374 SUMPATH MEDICAL DIAGNOSTICS LABORATORY 421 44,305 6,537 13% 51,263 BPHL-MIAMI 222 42,082 8,648 17% 50,952 TESTING MATTERS INC 43,193 53,38 11% 48,531 ARUP LABORATORIES 43,193 53,38 11% 48,531 PHIL-TAMPA (SPECTRUM BLVD) 45 38,148 6,112 14% 44,305 JACKSON MEMORIAL HOSPITAL CLINICAL LAB 79 33,940 7,364 18% 41,383	SACRED HEART HOSPITAL LABORATORY	2	61,394	7,410	11%	68,806
DIATHERIX LABORATORIES 49,095 6,672 12% 55,767 TAMPA GENERAL HOSPITAL 4 51,761 3,891 7% 55,656 ORLANDO REG MED CENTER CLINICAL LAB 530 48,575 6,149 11% 55,254 HELIX 447 46,423 5,684 11% 52,374 MMPACT HEALTH BIOMETRIC TESTING, INC 450 46,294 5,630 11% 52,374 SUMPATH MEDICAL DIAGNOSTICS LABORATORY 421 44,305 6,537 13% 51,263 BPHL-MIAMI 222 42,082 8,648 17% 50,952 TESTING MATTERS INC 43,193 5,338 11% 48,531 ARUP LABORATORIES 6 43,265 2,677 6% 45,948 BPHL-TAMPA (SPECTRUM BLVD) 45 38,148 6,112 14% 44,305 JACKSON MEMORIAL HOSPITAL CLINICAL LAB 79 33,940 7,364 41,383 ST VINICEDRIS LABORATORIES 1 34,422 3,912 10% 38,405 ST	Florida_Hospital	69	57,923	5,885	9%	63,877
TAMPA GENERAL HOSPITAL 4 51,761 3,891 7% 55,656 ORLANDO REG MED CENTER CLINICAL LAB 530 48,575 6,149 11% 55,254 HELIX 447 46,423 5,684 11% 52,554 IMPACT HEALTH BIOMETRIC TESTING, INC 450 46,294 5,630 11% 52,374 SUPHATH MEDICAL DIAGNOSTICS LABORATORY 421 44,305 6,537 13% 51,263 BPHL-MIAMI 222 42,082 8,648 17% 50,952 TESTING MATTERS INC 43,193 5,338 11% 48,531 ARUP LABORATORIES 6 43,265 2,677 44,505 PHI-TAMPA (SPECTRUM BLVD) 45 38,48 6,112 44 44,305 JACKSON MEMORIAL HOSPITAL CLINICAL LAB 79 33,940 7,364 18% 41,383 VINCEONT'S MEDICAL CENTER - RIVERSIDE 1 34,492 3,912 10% 38,405 SHANDS AT THE UNIVERSITY OF FLORIDA 23 3,25 2,05 5% 37,553<	UF PATHLABS	33	52,591	3,632	6%	56,256
ORLANDO REG MED CENTER CLINICAL LAB 530 48,575 6,149 11% 55,254 HELIX 447 46,423 5,684 11% 52,554 IMPACT HEALTH BIOMETRIC TESTING, INC 450 46,294 5,630 11% 52,374 SUNPATH MEDICAL DIAGNOSTICS LABORATORY 421 44,305 6,537 13% 51,263 BPHL-MIAMI 222 42,092 8,648 17% 50,952 TESTING MATTERS INC 43,193 5,338 11% 48,531 ARUP LABORATORIES 6 43,265 2,677 6% 45,948 BPHL-TAMPA (SPECTRUM BLVD) 45 38,148 6,112 14% 44,305 JACKSON MEMORIAL HOSPITAL CLINICAL LAB 79 33,940 7,364 18% 41,383 VINCEON'ES MEDICAL CENTER - RIVERSIDE 1 34,492 3,912 10% 38,405 SHANDS AT THE UNIVERSITY OF FLORIDA 243 35,285 2,025 5% 37,553 AMERICAN HEALTH ASSOCIATES 8 32,996 2,941	DIATHERIX LABORATORIES		49,095	6,672	12%	55,767
HELIX 447 46.423 5.684 11% 52,554 IMPACT HEALTH BIOMETRIC TESTING, INC 450 46,294 5,630 11% 52,374 SUNPATH MEDICAL DIAGNOSTICS LABORATORY 421 44,305 6,537 13% 51,263 BPHL-MIAMI 222 42,082 8,648 17% 50,952 TESTING MATTERS INC 43,193 5,338 11% 48,531 ARUP LABORATORIES 6 43,265 2,677 6% 45,948 BPHL-TAMPA (SPECTRUM BLVD) 45 38,148 6,112 14% 44,305 JACKSON MEMORIAL HOSPITAL CLINICAL LAB 79 33,940 7,364 18% 41,383 VIRACKSON ELIZORIFICA CENTER - RIVERSIDE 1 34,492 3,912 10% 38,405 STANDAS AT THE UNIVERSITY OF FLORIDA 243 32,269 2,941 8% 35,918 AMERICAN HEALTH ASSOCIATES 8 32,969 2,941 8% 35,918 ALKELAND REGIONAL MEDICAL CENTER 1 30,314 3,362 <t< td=""><td>TAMPA GENERAL HOSPITAL</td><td>4</td><td>51,761</td><td>3,891</td><td>7%</td><td>55,656</td></t<>	TAMPA GENERAL HOSPITAL	4	51,761	3,891	7%	55,656
IMPACT HEALTH BIOMETRIC TESTING, INC 450 46,294 5,630 11% 52,374 SUNPATH MEDICAL DIAGNOSTICS LABORATORY 421 44,305 6,537 13% 51,263 BPHL-MIAMI 222 42,082 8,648 17% 50,952 TESTING MATTERS INC 43,193 5,338 11% 48,531 ARUP LABORATORIES 6 43,265 2,677 6% 45,948 BPHL-TAMPA (SPECTRUM BLVD) 45 38,148 6,112 14% 44,305 JACKSON MEMORIAL HOSPITAL CLINICAL LAB 79 33,940 7,364 18% 41,383 VIRACOR-EUROFINS LABORATORIES 31,233 9,131 23% 40,364 ST VINCENT'S MEDICAL CENTER - RIVERSIDE 1 34,492 3,912 10% 38,405 SHANDS AT THE UNIVERSITY OF FLORIDA 243 35,285 2,025 5% 37,553 AMERICAN HEALTH ASSOCIATES 8 32,969 2,941 8% 35,918 AIT LABORATORIES 9 31,498 3,362 10%	ORLANDO REG MED CENTER CLINICAL LAB	530	48,575	6,149	11%	55,254
SUNPATH MEDICAL DIAGNOSTICS LABORATORY 421 44,305 6,537 13% 51,263 BPHL-MIAMI 222 42,082 8,648 17% 50,952 TESTING MATTERS INC 43,193 5,338 11% 48,531 ARUP LABORATORIES 6 43,265 2,677 6% 45,948 BPHL-TAMPA (SPECTRUM BLVD) 45 38,148 6,112 14% 44,305 JACKSON MEMORIAL HOSPITAL CLINICAL LAB 79 33,940 7,364 18% 41,383 VIRACOR-EUROFINS LABORATORIES 31,233 9,131 23% 40,364 ST VINCENT'S MEDICAL CENTER - RIVERSIDE 1 34,492 3,912 10% 38,405 ST VINCENT'S MEDICAL CENTER - RIVERSIDE 1 34,492 3,912 10% 38,405 ST VINCENT'S MEDICAL CENTER - RIVERSIDE 1 34,492 3,912 10% 37,553 AMERICAN HEALTH ASSOCIATES 8 32,969 2,941 8% 35,918 AKESOGEN 30,314 3,362 10% 33,676	HELIX	447	46,423	5,684	11%	52,554
BPHL-MIAMI 222 42,082 8,648 17% 50,952 TESTING MATTERS INC 43,193 5,338 11% 48,531 ARUP LABORATORIES 6 43,265 2,677 6% 45,948 BPHL-TAMPA (SPECTRUM BLVD) 45 38,148 6,112 14% 44,305 JACKSON MEMORIAL HOSPITAL CLINICAL LAB 79 33,940 7,364 18% 41,383 VIRACOR-EUROFINS LABORATORIES 31,233 9,131 23% 40,364 ST VINCENT'S MEDICAL CENTER - RIVERSIDE 1 34,492 3,912 10% 38,405 SHANDS AT THE UNIVERSITY OF FLORIDA 243 35,285 2,025 5% 37,553 AMERICAN HEALTH ASSOCIATES 8 32,969 2,941 8% 35,918 LAKELAND REGIONAL MEDICAL CENTER 96 31,498 3,560 10% 35,154 AIT LABORATORIES 30,314 3,362 10% 33,676 AKESOGEN 23,972 3,679 13% 27,651 TALLAHASSEE MEMORIAL HOS	IMPACT HEALTH BIOMETRIC TESTING, INC	450	46,294	5,630	11%	52,374
TESTING MATTERS INC 43,193 5,338 11% 48,531 ARUP LABORATORIES 6 43,265 2,677 6% 45,948 BPHL-TAMPA (SPECTRUM BLVD) 45 38,148 6,112 14% 44,305 JACKSON MEMORIAL HOSPITAL CLINICAL LAB 79 33,940 7,364 18% 41,383 VIRACOR-EUROFINS LABORATORIES 31,233 9,131 23% 40,364 ST VINCENT'S MEDICAL CENTER - RIVERSIDE 1 34,492 3,912 10% 38,405 SHANDS AT THE UNIVERSITY OF FLORIDA 243 35,285 2,025 5% 37,553 AMERICAN HEALTH ASSOCIATES 8 32,969 2,941 8% 35,918 LAKELAND REGIONAL MEDICAL CENTER 96 31,498 3,560 10% 35,154 AIT LABORATORIES 30,314 3,362 10% 33,676 AKESOGEN 23,972 3,679 13% 27,651 TALLAHASSEE MEMORIAL HOSPITAL 105 23,361 2,799 11% 26,265 CAPE	SUNPATH MEDICAL DIAGNOSTICS LABORATORY	421	44,305	6,537	13%	51,263
ARUP LABORATORIES 6 43,265 2,677 6% 45,948 BPHL-TAMPA (SPECTRUM BLVD) 45 38,148 6,112 14% 44,305 JACKSON MEMORIAL HOSPITAL CLINICAL LAB 79 33,940 7,364 18% 41,383 VIRACOR-EUROFINS LABORATORIES 31,233 9,131 23% 40,364 ST VINCENT'S MEDICAL CENTER - RIVERSIDE 1 34,492 3,912 10% 38,405 SHANDS AT THE UNIVERSITY OF FLORIDA 243 35,285 2,025 5% 37,553 AMERICAN HEALTH ASSOCIATES 8 32,969 2,941 8% 35,918 LAKELAND REGIONAL MEDICAL CENTER 96 31,498 3,560 10% 35,154 AIT LABORATORIES 30,314 3,362 10% 33,676 AKESOGEN 23,972 3,679 13% 27,651 TALLAHASSEE MEMORIAL HOSPITAL 105 23,361 2,799 11% 26,265 CAPE CORAL HOSPITAL CLINICAL LABORATORY 3 20,612 3,344 14% 23,959 WALGREENS 16 20,014 3,483 15%	BPHL-MIAMI	222	42,082	8,648	17%	50,952
BPHL-TAMPA (SPECTRUM BLVD) 45 38,148 6,112 14% 44,305 JACKSON MEMORIAL HOSPITAL CLINICAL LAB 79 33,940 7,364 18% 41,383 VIRACOR-EUROFINS LABORATORIES 31,233 9,131 23% 40,364 ST VINCENT'S MEDICAL CENTER - RIVERSIDE 1 34,492 3,912 10% 38,405 SHANDS AT THE UNIVERSITY OF FLORIDA 243 35,285 2,025 5% 37,553 AMERICAN HEALTH ASSOCIATES 8 32,969 2,941 8% 35,918 LAKELAND REGIONAL MEDICAL CENTER 96 31,498 3,560 10% 35,154 AIT LABORATORIES 30,314 3,362 10% 33,676 AKESOGEN 23,972 3,679 13% 27,651 TALLAHASSEE MEMORIAL HOSPITAL 105 23,361 2,799 11% 26,265 CAPE CORAL HOSPITAL CLINICAL LABORATORY 3 20,612 3,344 14% 23,959 WALGREENS 16 20,014 3,483 15% 21,923	TESTING MATTERS INC		43,193	5,338	11%	
JACKSON MEMORIAL HOSPITAL CLINICAL LAB 79 33,940 7,364 18% 41,383 VIRACOR-EUROFINS LABORATORIES 31,233 9,131 23% 40,364 ST VINCENT'S MEDICAL CENTER - RIVERSIDE 1 34,492 3,912 10% 38,405 SHANDS AT THE UNIVERSITY OF FLORIDA 243 35,285 2,025 5% 37,553 AMERICAN HEALTH ASSOCIATES 8 32,969 2,941 8% 35,918 LAKELAND REGIONAL MEDICAL CENTER 96 31,498 3,560 10% 35,154 AIT LABORATORIES 30,314 3,362 10% 33,676 AKESOGEN 23,972 3,679 13% 27,651 TALLAHASSEE MEMORIAL HOSPITAL 105 23,361 2,799 11% 26,265 CAPE CORAL HOSPITAL CLINICAL LABORATORY 3 20,612 3,344 14% 23,959 WALGREENS 16 20,014 3,483 15% 23,513 BAPTIST MEDICAL CENTER JACKSONVILLE 2 20,650 1,271 6% 21,923 </td <td>ARUP LABORATORIES</td> <td>6</td> <td>43,265</td> <td>2,677</td> <td>6%</td> <td>45,948</td>	ARUP LABORATORIES	6	43,265	2,677	6%	45,948
VIRACOR-EUROFINS LABORATORIES 31,233 9,131 23% 40,364 ST VINCENT'S MEDICAL CENTER - RIVERSIDE 1 34,492 3,912 10% 38,405 SHANDS AT THE UNIVERSITY OF FLORIDA 243 35,285 2,025 5% 37,553 AMERICAN HEALTH ASSOCIATES 8 32,969 2,941 8% 35,918 LAKELAND REGIONAL MEDICAL CENTER 96 31,498 3,560 10% 35,154 AIT LABORATORIES 30,314 3,362 10% 33,676 AKESOGEN 23,972 3,679 13% 27,651 TALLAHASSEE MEMORIAL HOSPITAL 105 23,361 2,799 11% 26,265 CAPE CORAL HOSPITAL CLINICAL LABORATORY 3 20,612 3,344 14% 23,959 WALGREENS 16 20,014 3,483 15% 23,513 BAPTIST MEDICAL CENTER JACKSONVILLE 2 20,650 1,271 6% 21,923 BAPTIST HOSPITAL OF MIAMI CLINICAL LABORATORY 48 18,558 3,288 15% 21,894	BPHL-TAMPA (SPECTRUM BLVD)	45	38,148	6,112	14%	44,305
ST VINCENT'S MEDICAL CENTER - RIVERSIDE 1 34,492 3,912 10% 38,405 SHANDS AT THE UNIVERSITY OF FLORIDA 243 35,285 2,025 5% 37,553 AMERICAN HEALTH ASSOCIATES 8 32,969 2,941 8% 35,918 LAKELAND REGIONAL MEDICAL CENTER 96 31,498 3,560 10% 35,154 AIT LABORATORIES 30,314 3,362 10% 33,676 AKESOGEN 23,972 3,679 13% 27,651 TALLAHASSEE MEMORIAL HOSPITAL 105 23,361 2,799 11% 26,265 CAPE CORAL HOSPITAL CLINICAL LABORATORY 3 20,612 3,344 14% 23,959 WALGREENS 16 20,014 3,483 15% 23,513 BAPTIST MEDICAL CENTER JACKSONVILLE 2 20,650 1,271 6% 21,923 BAPTIST HOSPITAL OF MIAMI CLINICAL LABORATORY 48 18,558 3,288 15% 21,894	JACKSON MEMORIAL HOSPITAL CLINICAL LAB	79	33,940	7,364	18%	41,383
SHANDS AT THE UNIVERSITY OF FLORIDA 243 35,285 2,025 5% 37,553 AMERICAN HEALTH ASSOCIATES 8 32,969 2,941 8% 35,918 LAKELAND REGIONAL MEDICAL CENTER 96 31,498 3,560 10% 35,154 AIT LABORATORIES 30,314 3,362 10% 33,676 AKESOGEN 23,972 3,679 13% 27,651 TALLAHASSEE MEMORIAL HOSPITAL 105 23,361 2,799 11% 26,265 CAPE CORAL HOSPITAL CLINICAL LABORATORY 3 20,612 3,344 14% 23,959 WALGREENS 16 20,014 3,483 15% 23,513 BAPTIST MEDICAL CENTER JACKSONVILLE 2 20,650 1,271 6% 21,923 BAPTIST HOSPITAL OF MIAMI CLINICAL LABORATORY 48 18,558 3,288 15% 21,894	VIRACOR-EUROFINS LABORATORIES		31,233	9,131	23%	40,364
AMERICAN HEALTH ASSOCIATES 8 32,969 2,941 8% 35,918 LAKELAND REGIONAL MEDICAL CENTER 96 31,498 3,560 10% 35,154 AIT LABORATORIES 30,314 3,362 10% 33,676 AKESOGEN 23,972 3,679 13% 27,651 TALLAHASSEE MEMORIAL HOSPITAL 105 23,361 2,799 11% 26,265 CAPE CORAL HOSPITAL CLINICAL LABORATORY 3 20,612 3,344 14% 23,959 WALGREENS 16 20,014 3,483 15% 23,513 BAPTIST MEDICAL CENTER JACKSONVILLE 2 20,650 1,271 6% 21,923 BAPTIST HOSPITAL OF MIAMI CLINICAL LABORATORY 48 18,558 3,288 15% 21,894	ST VINCENT'S MEDICAL CENTER - RIVERSIDE	1	34,492	3,912	10%	38,405
LAKELAND REGIONAL MEDICAL CENTER 96 31,498 3,560 10% 35,154 AIT LABORATORIES 30,314 3,362 10% 33,676 AKESOGEN 23,972 3,679 13% 27,651 TALLAHASSEE MEMORIAL HOSPITAL 105 23,361 2,799 11% 26,265 CAPE CORAL HOSPITAL CLINICAL LABORATORY 3 20,612 3,344 14% 23,959 WALGREENS 16 20,014 3,483 15% 23,513 BAPTIST MEDICAL CENTER JACKSONVILLE 2 20,650 1,271 6% 21,923 BAPTIST HOSPITAL OF MIAMI CLINICAL LABORATORY 48 18,558 3,288 15% 21,894	SHANDS AT THE UNIVERSITY OF FLORIDA	243	35,285	2,025	5%	37,553
AIT LABORATORIES 30,314 3,362 10% 33,676 AKESOGEN 23,972 3,679 13% 27,651 TALLAHASSEE MEMORIAL HOSPITAL 105 23,361 2,799 11% 26,265 CAPE CORAL HOSPITAL CLINICAL LABORATORY 3 20,612 3,344 14% 23,959 WALGREENS 16 20,014 3,483 15% 23,513 BAPTIST MEDICAL CENTER JACKSONVILLE 2 20,650 1,271 6% 21,923 BAPTIST HOSPITAL OF MIAMI CLINICAL LABORATORY 48 18,558 3,288 15% 21,894	AMERICAN HEALTH ASSOCIATES	8	32,969	2,941	8%	35,918
AKESOGEN 23,972 3,679 13% 27,651 TALLAHASSEE MEMORIAL HOSPITAL 105 23,361 2,799 11% 26,265 CAPE CORAL HOSPITAL CLINICAL LABORATORY 3 20,612 3,344 14% 23,959 WALGREENS 16 20,014 3,483 15% 23,513 BAPTIST MEDICAL CENTER JACKSONVILLE 2 20,650 1,271 6% 21,923 BAPTIST HOSPITAL OF MIAMI CLINICAL LABORATORY 48 18,558 3,288 15% 21,894	LAKELAND REGIONAL MEDICAL CENTER	96	31,498	3,560	10%	35,154
TALLAHASSEE MEMORIAL HOSPITAL 105 23,361 2,799 11% 26,265 CAPE CORAL HOSPITAL CLINICAL LABORATORY 3 20,612 3,344 14% 23,959 WALGREENS 16 20,014 3,483 15% 23,513 BAPTIST MEDICAL CENTER JACKSONVILLE 2 20,650 1,271 6% 21,923 BAPTIST HOSPITAL OF MIAMI CLINICAL LABORATORY 48 18,558 3,288 15% 21,894	AIT LABORATORIES		30,314	3,362	10%	33,676
CAPE CORAL HOSPITAL CLINICAL LABORATORY 3 20,612 3,344 14% 23,959 WALGREENS 16 20,014 3,483 15% 23,513 BAPTIST MEDICAL CENTER JACKSONVILLE 2 20,650 1,271 6% 21,923 BAPTIST HOSPITAL OF MIAMI CLINICAL LABORATORY 48 18,558 3,288 15% 21,894	AKESOGEN		23,972	3,679	13%	27,651
WALGREENS 16 20,014 3,483 15% 23,513 BAPTIST MEDICAL CENTER JACKSONVILLE 2 20,650 1,271 6% 21,923 BAPTIST HOSPITAL OF MIAMI CLINICAL LABORATORY 48 18,558 3,288 15% 21,894	TALLAHASSEE MEMORIAL HOSPITAL	105	23,361	2,799	11%	26,265
BAPTIST MEDICAL CENTER JACKSONVILLE 2 20,650 1,271 6% 21,923 BAPTIST HOSPITAL OF MIAMI CLINICAL LABORATORY 48 18,558 3,288 15% 21,894	CAPE CORAL HOSPITAL CLINICAL LABORATORY	3	20,612	3,344	14%	23,959
BAPTIST HOSPITAL OF MIAMI CLINICAL LABORATORY 48 18,558 3,288 15% 21,894	WALGREENS	16	20,014	3,483	15%	23,513
	BAPTIST MEDICAL CENTER JACKSONVILLE	2	20,650	1,271	6%	21,923
BROWARD GENERAL MEDICAL CENTER-CLINICAL LAB 2 19,178 2,203 10% 21,383	BAPTIST HOSPITAL OF MIAMI CLINICAL LABORATORY	48	18,558	3,288	15%	21,894
	BROWARD GENERAL MEDICAL CENTER-CLINICAL LAB	2	19,178	2,203	10%	21,383

COVID-19: testing by laboratory Data through Oct 3, 2020 verified as of Oct 4, 2020 at 09:25 AM

Data in this report are provisional and subject to change.

The numbers in the table below represent the number of Florida and non-Florida residents for whom test results were received by the Department of Health. A person can be tested by more than one laboratory and can have both positive and negative results. Therefore, the sum of the numbers in each column will be larger than the total number of people tested.

Reporting lab	Inconclusive	Negative	Positive	Percent positive	Total
SHANDS JACKSONVILLE MEDICAL CENTER INC	33	17,958	1,595	8%	19,586
APPLIED INGENUITY DIAGNOSTICS LLC		17,832	954	5%	18,786
SARASOTA MEMORIAL HOSPITAL MAIN LAB	12	17,038	1,217	7%	18,267
FULGENT DIAGNOSTICS LABORATORY	323	16,653	1,138	6%	18,114
UNIVERSITY OF MIAMI HOSPITAL	10	16,115	1,957	11%	18,082
ECCO LAB GROUP CO	318	14,168	3,229	18%	17,715
ADVENTHEALTH DAYTONA BEACH	32	16,414	1,178	7%	17,624
LAB DIAGNOSTICS LLC	349	11,509	5,064	30%	16,922
FLORIDA HOSPITAL - TAMPA	37	15,055	1,404	9%	16,496
STATLAB_MOBILE	1	14,401	1,462	9%	15,864
NICKLAUS CHILDREN'S HOSPITAL	41	12,842	2,514	16%	15,397
MOUNT SINAI MEDICAL CENTER	7	13,593	1,419	9%	15,019
MILLENNIUM PHYSICIAN GROUP		12,633	2,273	15%	14,906
PALMETTO GENERAL HOSPITAL LAB	3	11,685	3,013	20%	14,701
ST JOSEPHS HOSPITAL LABORATORY	12	12,687	1,776	12%	14,475
NAPLES COMMUNITY HOSPITAL	50	12,801	1,423	10%	14,274
NORTH FLORIDA REGIONAL MEDICAL CENTER		12,702	1,428	10%	14,130
ACCESS DX LABORATORY	157	12,363	1,470	11%	13,990
BIOCERNA LABS	422	11,072	1,652	13%	13,146
SOUTH MIAMI HOSPITAL LAB	26	11,062	1,414	11%	12,502
BRANDON REGIONAL HOSPITAL		10,703	1,673	14%	12,376
ABL MEDICAL CARE LLC	1	11,273	1,099	9%	12,373
CLEVELAND CLINIC HOSPITAL LAB	4	11,131	1,235	10%	12,370
JFK MEDICAL CENTER LAB	1	10,598	1,694	14%	12,293
SAINT MARY'S MEDICAL CENTER	18	10,248	1,415	12%	11,681
JUPITER MEDICAL CENTER LAB	43	10,463	1,141	10%	11,647
DRS CLACK SPENCER WHITE & MCCORMACK PA D/B/A		10,191	924	8%	11,115
INDIAN RIVER MEDICAL CENTER LAB		10,352	601	5%	10,953
INTEGRATED REGIONAL LABORATORIES LLP		9,184	1,640	15%	10,824
LARKIN COMMUNITY HOSPITAL INC DBA CARDIOTROPIC		6,822	3,624	35%	10,446
FLORIDA HOSPITAL WATERMAN LABORATORY	70	9,522	765	7%	10,357
MORTON PLANT HOSPITAL-ADLER INSTITUTE	8	9,567	691	7%	10,266
WELLINGTON REGIONAL MED CTR LAB	4	8,877	1,241	12%	10,122
QUEST NEW ENGLAND	35	9,049	1,014	10%	10,098
QUEST DIAGNOSTICS INFECTIOUS DISEASE INC	58	8,079	1,758	18%	9,895
LEESBURG REGIONAL MEDICAL CENTER	30	8,549	911	10%	9,460
PANCARE OF FLORIDA INC		8,438	749	8%	9,187
	24				
COAST DIAGNOSTICS LLC	24	8,328	579	6%	8,931
HOMESTEAD HOSPITAL CLINICAL LABORATORY	15	7,112	1,775	20%	8,902
MEMORIAL REGIONAL HOSPITAL CLINICAL LABORATORY	9	8,213	589	7%	8,811
LABCORP BURLINGTON (LPP)	4	8,321	461	5%	8,786
ARNOLD PALMER MEDICAL CENTER CLINICAL LAB		8,409	293	3%	8,702
OSCEOLA REGIONAL MEDICAL CENTER	1	7,001	1,171	14%	8,173
DELRAY MEDICAL CENTER	3	7,311	809	10%	8,123

COVID-19: testing by laboratory

Data through Oct 3, 2020 verified as of Oct 4, 2020 at 09:25 AM

Data in this report are provisional and subject to change.

The numbers in the table below represent the number of Florida and non-Florida residents for whom test results were received by the Department of Health. A person can be tested by more than one laboratory and can have both positive and negative results. **Therefore, the sum of the numbers in each column will be larger than the total number of people tested.**

Reporting lab	Inconclusive	Negative	Positive	Percent positive	Total
LARKIN COMMUNITY HOSPITAL	10	6,895	1,178	15%	8,083
WEST KENDALL BAPTIST HOSPITAL LABORATORY	6	6,517	1,529	19%	8,052
LAWNWOOD REGIONAL MEDICAL CENTER	1	6,963	1,059	13%	8,023
BOSTON HEART DIAGNOSTICS CORP		6,869	1,097	14%	7,966
MEMORIAL HOSPITAL JACKSONVILLE	8	6,111	1,488	20%	7,607
ST ANTHONY'S HOSPITAL LAB	11	6,709	815	11%	7,535
Lee Memorial Hospital		5,825	1,669	22%	7,494
PATIENTS FIRST LAKE ELLA MEDICAL CENTER PA		5,538	1,939	26%	7,477
WINTER HAVEN HOSPITAL CLINICAL LABORATORY	3	6,320	1,148	15%	7,471
BAPTIST MEDICAL CENTER SOUTH		6,854	503	7%	7,357
AEGIS SCIENCES CORPORATION	30	6,549	618	9%	7,197
REAL DIAGNOSTICS	77	6,557	476	7%	7,110
EXACT SCIENCES LABORATORIES		6,631	445	6%	7,076
GOOD SAMARITAN MEDICAL CENTER LAB	1	5,994	989	14%	6,984
BETHESDA HOSPITAL EAST		6,306	649	9%	6,955
BAPTIST HOSPITAL OF MIAMI MOLECULAR DIAGNOSTICS	58	5,861	847	13%	6,766
ORANGE PARK MEDICAL CENTER	9	5,458	1,281	19%	6,748
ST JOSEPHS HOSPITAL	7	5,932	801	12%	6,740
MEASE COUNTRYSIDE LAB	1	6,122	587	9%	6,710
QUEST DIAGNOSTICS - WEST HILLS	21	6,257	244	4%	6,522
LUMINUS DIAGNOSTICS		5,991	518	8%	6,509
GULF COAST MEDICAL CENTER MICROLAB		4,933	1,456	23%	6,389
AVECINA MEDICAL OAKLEAF	3	5,610	662	11%	6,275
OUEST DIAGNOSTICS	4	5,729	466	8%	6,199
INGENIOUS PERSONALIZED MEDICINE	64	4,818	1,306	21%	6,188
HALIFAX MEDICAL CENTER LAB	31	5,281	859	14%	6,171
FLORIDA HOSPITAL HEARTLAND MED CTR CLINICAL LAB	33	5,464	634	10%	6,131
THE VILLAGES REGIONAL HOSPITAL		5,629	408	7%	6,037
PRIVA PATH LABS	14	5,759	244	4%	6,017
MANATEE MEMORIAL HOSPITAL		5,490	526	9%	6,016
WEST FLORIDA HOSPITAL LAB		4,854	1,161	19%	6,015
WEST BOCA MEDICAL CENTER LAB		5,443	526	9%	5,969
BAPTIST HOSPITAL LABORATORY	4	5,045	892	15%	5,941
ADVENTHEALTH WESLEY CHAPEL	14	5,353	425	7%	5,792
CORAL GABLES HOSPITAL CLINICAL LABORATORY		4,615	1,140	20%	5,755
NORTHWEST MEDICAL CENTER	1	4,663	1,067	19%	5,731
LARGO MEDICAL CENTER		5,070	653	11%	5,723
WESTSIDE REGIONAL MED CTR	2	4,704	981	17%	5,687
PALM BEACH GARDENS MEDICAL CTR LAB		5,171	485	9%	5,656
HEALTH PARK MEDICAL CENTER CLINICAL LAB		4,635	949	17%	5,584
QUEST DIAGNOSTICS NICHOLS INSTITUTE - SJC (ELR)	34	4,788	752	13%	5,574
AVECINA MEDICAL - SOUTHSIDE BLVD	16	5,360	182	3%	5,558
OAK HILL HOSPITAL		4,946	602	11%	5,548
DOCTORS HOSPITAL	3	4,534	958	17%	5,495

COVID-19: testing by laboratory

Data through Oct 3, 2020 verified as of Oct 4, 2020 at 09:25 AM

Data in this report are provisional and subject to change.

The numbers in the table below represent the number of Florida and non-Florida residents for whom test results were received by the Department of Health. A person can be tested by more than one laboratory and can have both positive and negative results. **Therefore, the sum of the numbers in each column will be larger than the total number of people tested.**

Reporting lab	Inconclusive	Negative	Positive	Percent positive	Total
Capital Regional Medical Ctr		4,280	1,069	20%	5,349
NCH NORTH NAPLES HOSPITAL LAB	11	4,599	687	13%	5,297
MERCY HOSPITAL A CAMPUS OF PLANTATION GEN HOSP LAB	1	4,090	1,201	23%	5,292
FLORIDA HOSPITAL FLAGLER	29	4,908	339	6%	5,276
AVENTURA HOSPITAL LAB		3,955	1,161	23%	5,116
INFORM DIAGNOSTICS, INC		4,799	250	5%	5,049
MARTIN HOSPITAL SOUTH LAB		4,763	279	6%	5,042
FLORIDA HOSPITAL ZEPHYRHILLS	10	4,602	338	7%	4,950
CORAL SPRINGS MED CTR		4,466	473	10%	4,939
PALMS WEST HOSPITAL LAB	2	4,013	920	19%	4,935
FLORIDA MEDICAL CENTER - A CAMPUS OF NORTH SHORE	2	4,268	650	13%	4,920
BLAKE MEDICAL CENTER		4,119	771	16%	4,890
NORTH SHORE MEDICAL CENTER		3,915	965	20%	4,880
BROWARD HEALTH NORTH CLINICAL LABORATORY		4,218	612	13%	4,830
FLORIDA HOSPITAL DELAND	10	4,044	664	14%	4,718
RUTGERS CLINICAL GENOMICS LABORATORY	10	4,500	190	4%	4,700
REGIONAL MEDCIAL CENTER BAYONET POINT	2	4,336	345	7%	4,683
FLORIDA HOSPITAL OF CARROLLWOOD	22	4,119	542	12%	4,683
GENESIS REFERENCE LABORATORIES		4,199	341	8%	4,540
MEDICAL CENTER OF TRINITY CLINICAL LABORATORY		3,986	552	12%	4,538
PLANTATION GENERAL HOSPITAL		3,620	914	20%	4,534
NEMOURS CHILDRENS HOSPITAL		4,397	131	3%	4,528
UHEALTH CORAL GABLES/LENNAR MED CTR		4,341	181	4%	4,522
CLEVELAND CLINIC MARTIN SOUTH HOSPITAL		4,101	384	9%	4,485
PWN HEALTH	11	3,530	903	20%	4,444
MEMORIAL HOSPITAL WEST LABORATORY SERVICES	13	3,949	441	10%	4,403
NORTHSIDE HOSPITAL AND HEART INSTITUTE		3,846	503	12%	4,349
BAYFRONT MEDICAL CENTER	13	3,255	991	23%	4,259
LAKE CITY MEDICAL CENTER		3,321	935	22%	4,256
ALL CHILDREN'S HOSPITAL LAB		4,015	216	5%	4,231
ACCESS MEDICAL LABORATORIES		2,755	1,468	35%	4,223
MOFFITT CANCER CENTER	6	4,082	74	2%	4,162
AVECINA MEDICAL JULINGTON	5	3,632	507	12%	4,144
NIGHT LITE PEDIATRICS	4	3,076	1,006	25%	4,086
DR. P. PHILLIPS HOSPITAL		3,892	166	4%	4,058
FULGENT DIAGNOSTICS	91	3,664	243	6%	3,998
OCALA REGIONAL MEDICAL CENTER		3,495	494	12%	3,989
BAPTIST MEDICAL CENTER - BEACHES		3,721	249	6%	3,970
CENTRAL FLORIDA REGIONAL HOSPITAL		3,418	451	12%	3,869
HEALTHQUEST ESOTERICS		2,685	1,033	28%	3,718
NIGHT LITE PEDIATRICS URGENT CARE	1	3,332	384	10%	3,717
CARDIOTROPIC LABS	81	2,911	724	19%	3,716
MORTON PLANT-MEASE	1	3,410	264	7%	3,675
CLEVELAND CLINIC TRADITION HOSPITAL		3,387	280	8%	3,667
LEON MEDICAL CENTERS LLC		3,005	656	18%	3,661
GULF COAST MEDICAL CENTER LAB		2,901	741	20%	3,642

COVID-19: testing by laboratory Data through Oct 3, 2020 verified as of Oct 4, 2020 at 09:25 AM

Data in this report are provisional and subject to change.

The numbers in the table below represent the number of Florida and non-Florida residents for whom test results were received by the Department of Health. A person can be tested by more than one laboratory and can have both positive and negative results. Therefore, the sum of the numbers in each column will be larger than the total number of people tested.

Reporting lab	Inconclusive	Negative	Positive	Percent positive	Total
ST JOSEPHS NORTH HOSPITAL LAB		3,192	377	11%	3,569
VISTA CLINICAL	1	1,647	1,916	54%	3,564
LAKEWOOD RANCH MEDICAL CENTER		3,273	278	8%	3,551
IMPERIAL POINT MEDICAL CENTER		3,237	300	8%	3,537
SOUTH LAKE HOSPITAL		3,290	167	5%	3,457
NEW YORK STATE ELR - SUNRISE MEDICAL LABORATORIES		3,364	79	2%	3,443
NONA SCIENTIFIC	3	2,882	539	16%	3,424
ST LUCIE MEDICAL CENTER		2,696	628	19%	3,324
POINCIANA MEDICAL CENTER		2,484	811	25%	3,295
HOLY CROSS HOSPITAL CLINICAL LAB	1	3,209	84	3%	3,294
SOUTH FLORIDA BAPTIST HOSPITAL MICRO	1	2,821	447	14%	3,269
WEST MARION COMMUINITY HOSPTIAL LAB		2,854	414	13%	3,268
FLORIDA HOSPITAL FISH MEMORIAL	18	2,833	396	12%	3,247
BAPTIST MEDICAL CENTER - NASSAU		3,009	147	5%	3,156
UNITED CLINICAL LABORATORY LLC	2	2,340	775	25%	3,117
ANNE BATES LEACH EYE HOSPITAL/ ABLEH MICROBIOLOGY LABORATORY		3,027	59	2%	3,086
SOUTH SEMINOLE HOSPITAL LABORATORY		2,959	111	4%	3,070
WEST PALM HOSPITAL LAB		2,592	360	12%	2,952
PHYSICIANS REGIONAL MEDICAL CENTER - PINE RIDGE RD		2,431	519	18%	2,950
WALGREENS OAKLAND PARK	5	2,618	269	9%	2,892
FLORIDA HOSPITAL NORTH PINELLAS	11	2,687	192	7%	2,890
AVERO DIAGNOSTICS - IRVING		2,667	168	6%	2,835
WESTCHESTER HOSPITAL	23	2,345	453	16%	2,821
UNIVERSITY HOSPITAL AND MEDICAL CENTER		2,138	658	24%	2,796
QUEST DIAGNOSTICS - ATLANTA	4	2,413	315	12%	2,732
HIALEAH HOSPITAL	4	2,177	543	20%	2,724
GENE BY GENE, GENOMICS RESEARCH CENTER LAB	32	2,592	72	3%	2,696
MEMORIAL HOSPITAL MICRO		2,366	237	9%	2,603
MEDCOMP SCIENCES LLC	29	1,298	1,234	48%	2,561
CLEVELAND CLINIC MARTIN NORTH HOSPITAL		2,286	270	11%	2,556
HOLIDAY CVS LLC		2,413	78	3%	2,491
ST PETERSBURG GENERAL HOSPITAL		1,933	513	21%	2,446
ADVENTHEALTH OCALA LABORATORY		2,036	371	15%	2,407
FORT WALTON BEACH MEDICAL CENTER		2,059	346	14%	2,405
WALGREEN CO	2	2,113	280	12%	2,395
BAPTIST NORTH EMERGENCY CENTER		1,831	540	23%	2,371
LABSTAT LLC	1	2,282	22	1%	2,305
MEMORIAL HOSPITAL- MIRAMAR	11	2,110	177	8%	2,298
MEASE DUNEDIN HOSPITAL	4	2,068	203	9%	2,275
QUEST DIAGNOSTICS LENEXA	19	2,012	206	9%	2,237
RAULERSON HOSPITAL		1,851	369	17%	2,220
OVIEDO MEDICAL CENTER		1,862	313	14%	2,175
DOCTORS HOSPITAL OF SARASOTA CLINICAL LABORATORY		1,925	210	10%	2,135
CITDUC MEMORIAL HOSPITAL LABORATORY		4.044	400	•••	0.400
CITRUS MEMORIAL HOSPITAL LABORATORY		1,944	189	9%	2,133
PUTNAM COMMUNITY MEDICAL CENTER		1,944 1,692	254	13%	1,946

Data in this report are provisional and subject to change.

LEE HEALTH COCONUT POINT CLINICAL LAB 2 1,522 362 19% BETHESDA HOSPITAL WEST 1,692 163 9% STS LAB 2 LLC 1,844 5 0% P4 CLINICAL, LLC 28 1,616 198 11% SOUTH BAY HOSPITAL MICRO 1,552 278 15% ARCPOINT LABS - FORT MYERS 2 1,643 175 10% UNKNOWN 2 1,385 416 23% UNKNOWD 1 1,608 163 9% LOWER KEYS MEDICAL CENTER 1 1,608 163 9% LOWER KEYS MEDICAL CENTER 1,560 152 9% LOWER KEYS MEDICAL CENTER 1 1,440 228 14% PHYSICIANS REGIONAL MEDICAL CENTER COLLIER BLVD 1 1,261 354 22% SYNERGY LABORATORIES 7 1,447 155 10% DOC SMILEY'S URGENT CARE 1,317 264 17% LAKSIDE MEDICAL CENTER 1,313 393 25%	
BETHESDA HOSPITAL WEST 1,692 163 9% STS LAB 2 LLC 1,844 5 0% P4 CLINICAL, LLC 28 1,616 198 11% SOUTH BAY HOSPITAL MICRO 1,552 278 15% ARCPOINT LABS - FORT MYERS 2 1,643 175 10% UNKNOWN 2 1,385 416 23% TWIN CITIES HOSPITAL 1 1,608 163 9% GENOVA DIAGNOSTICS LABORATORY 5 1,675 85 5% LOWER KEYS MEDICAL CENTER 1,560 152 9% BARTOW REGIONAL MEDICAL CENTER 1 1,440 228 14% PHYSICIANS REGIONAL MEDICAL CENTER - COLLIER BLVD 1 1,261 354 22% SYNERGY LABORATORIES 7 1,447 155 10% DOC SMILEY'S URGENT CARE 1,468 124 8% FLORIDA LABORATORY ANALYSIS 1,131 264 17% LAKESIDE MEDICAL CENTER 1,183 393 25%	1,900
STS LAB 2 LLC 1,844 5 0% P4 CLINICAL, LLC 28 1,616 198 11% SOUTH BAY HOSPITAL MICRO 1,552 278 15% ARCPOINT LABS - FORT MYERS 2 1,643 175 10% UNKNOWN 2 1,385 416 23% UNKNOWN 1 1,608 163 9% GENOVA DIAGNOSTICS LABORATORY 5 1,675 85 5% LOWER KEYS MEDICAL CENTER 1,560 152 9% BARTOW REGIONAL MEDICAL CENTER 1 1,440 228 14% PHYSICIANS REGIONAL MEDICAL CENTER - COLLIER BLVD 1 1,261 354 22% SYNERGY LABORATORIES 7 1,447 155 10% DOC SMILEY'S URGENT CARE 1,468 124 8% FLORIDA LABORATORY ANALYSIS 1,317 264 17% LAKESIDE MEDICAL CENTER 1,183 393 25% WATSON CLINIC LLP MAIN 1,161 393 25% OPTEO	1,886
P4 CLINICAL, LLC 28 1,616 198 11% SOUTH BAY HOSPITAL MICRO 1,552 278 15% ARCPOINT LABS - FORT MYERS 2 1,643 175 10% UNKNOWN 2 1,385 416 23% TWIN CITIES HOSPITAL 1 1,608 163 9% GENOVA DIAGNOSTICS LABORATORY 5 1,675 85 5% LOWER KEYS MEDICAL CENTER 1,560 152 9% BARTOW REGIONAL MEDICAL CENTER 1 1,440 228 14% PHYSICIANS REGIONAL MEDICAL CENTER - COLLIER BLVD 1 1,261 354 22% SYNERGY LABORATORIES 7 1,447 155 10% DOC SMILEY'S URGENT CARE 1,468 124 8% FLORIDA LABORATORY ANALYSIS 1,317 264 17% LAKESIDE MEDICAL CENTER 1,183 393 25% WATSON CLINIC LLP MAIN 1,161 393 25% OPTEO LABORATORY 1,506 30 2%	1,855
SOUTH BAY HOSPITAL MICRO 1,552 278 15% ARCPOINT LABS - FORT MYERS 2 1,643 175 10% UNKNOWN 2 1,385 416 23% TWIN CITIES HOSPITAL 1 1,608 163 9% GENOVA DIAGNOSTICS LABORATORY 5 1,675 85 5% LOWER KEYS MEDICAL CENTER 1,560 152 9% BARTOW REGIONAL MEDICAL CENTER 1 1,440 228 14% PHYSICIANS REGIONAL MEDICAL CENTER - COLLIER BLVD 1 1,261 354 22% SYNERGY LABORATORIES 7 1,447 155 10% DOC SMILEY'S URGENT CARE 1,468 124 8% FLORIDA LABORATORY ANALYSIS 1,317 264 17% LAKESIDE MEDICAL CENTER 1,183 393 25% WATSON CLINIC LLP MAIN 1,161 393 25% OPTEO LABORATORY 1,506 30 2% CLARITY LAB SOLUTIONS 1,327 158 11% UNIV	1,849
ARCPOINT LABS - FORT MYERS 2 1,643 175 10% UNKNOWN 2 1,385 416 23% TWIN CITIES HOSPITAL 1 1,608 163 9% GENOVA DIAGNOSTICS LABORATORY 5 1,675 85 5% LOWER KEYS MEDICAL CENTER 1,560 152 9% BARTOW REGIONAL MEDICAL CENTER 1 1,440 228 14% PHYSICIANS REGIONAL MEDICAL CENTER - COLLIER BLVD 1 1,261 354 22% SYNERGY LABORATORIES 7 1,447 155 10% DOC SMILEY'S URGENT CARE 1,468 124 8% FLORIDA LABORATORY ANALYSIS 1,317 264 17% LAKESIDE MEDICAL CENTER 1,183 393 25% WATSON CLINIC LLP MAIN 1,161 393 25% OPTEO LABORATORY 1,506 30 2% CLARITY LAB SOLUTIONS 1,327 158 11% UNIVERSITY OF MIAMI HOSPITAL & CLINICS 2 1,410 71 5% BMCT Molecular Diagnostics Subsection 1,228 253 17% QUEST DIAGNOSTICS WOOD DALE 3 1,332 99 7%	1,842
UNKNOWN 2 1,385 416 23% TWIN CITIES HOSPITAL 1 1,608 163 9% GENOVA DIAGNOSTICS LABORATORY 5 1,675 85 5% LOWER KEYS MEDICAL CENTER 1,560 152 9% BARTOW REGIONAL MEDICAL CENTER 1 1,440 228 14% PHYSICIANS REGIONAL MEDICAL CENTER - COLLIER BLVD 1 1,261 354 22% SYNERGY LABORATORIES 7 1,447 155 10% SYNERGY LABORATORIES 7 1,447 155 10% DOC SMILEY'S URGENT CARE 1,468 124 8% FLORIDA LABORATORY ANALYSIS 1,317 264 17% LAKESIDE MEDICAL CENTER 1,183 393 25% WATSON CLINIC LLP MAIN 1,161 393 25% OPTEO LABORATORY 1,506 30 2% CLARITY LAB SOLUTIONS 1,327 158 11% UNIVERSITY OF MIAMI HOSPITAL & CLINICS 2 1,410 71 5%	1,830
TWIN CITIES HOSPITAL 1 1,608 163 9% GENOVA DIAGNOSTICS LABORATORY 5 1,675 85 5% LOWER KEYS MEDICAL CENTER 1,560 152 9% BARTOW REGIONAL MEDICAL CENTER 1 1,440 228 14% PHYSICIANS REGIONAL MEDICAL CENTER - COLLIER BLVD 1 1,261 354 22% SYNERGY LABORATORIES 7 1,447 155 10% DOC SMILEY'S URGENT CARE 1,468 124 8% FLORIDA LABORATORY ANALYSIS 1,317 264 17% LAKESIDE MEDICAL CENTER 1,183 393 25% WATSON CLINIC LLP MAIN 1,161 393 25% OPTEO LABORATORY 1,506 30 2% CLARITY LAB SOLUTIONS 1,327 158 11% UNIVERSITY OF MIAMI HOSPITAL & CLINICS 2 1,410 71 5% BMCT Molecular Diagnostics Subsection 1,228 253 17% QUEST DIAGNOSTICS WOOD DALE 3 1,332 99 7%	1,820
GENOVA DIAGNOSTICS LABORATORY 5 1,675 85 5% LOWER KEYS MEDICAL CENTER 1,560 152 9% BARTOW REGIONAL MEDICAL CENTER 1 1,440 228 14% PHYSICIANS REGIONAL MEDICAL CENTER - COLLIER BLVD 1 1,261 354 22% SYNERGY LABORATORIES 7 1,447 155 10% DOC SMILEY'S URGENT CARE 1,468 124 8% FLORIDA LABORATORY ANALYSIS 1,317 264 17% LAKESIDE MEDICAL CENTER 1,183 393 25% WATSON CLINIC LLP MAIN 1,161 393 25% OPTEO LABORATORY 1,506 30 2% CLARITY LAB SOLUTIONS 1,327 158 11% UNIVERSITY OF MIAMI HOSPITAL & CLINICS 2 1,410 71 5% BMCT Molecular Diagnostics Subsection 1,228 253 17% QUEST DIAGNOSTICS WOOD DALE 3 1,332 99 7%	1,803
LOWER KEYS MEDICAL CENTER 1,560 152 9% 158 14% 1440 228 14% 1440 228 14% 1440 228 14% 1440 144	1,772
BARTOW REGIONAL MEDICAL CENTER 1 1,440 228 14% PHYSICIANS REGIONAL MEDICAL CENTER - COLLIER BLVD 1 1,261 354 22% SYNERGY LABORATORIES 7 1,447 155 10% 1 DOC SMILEY'S URGENT CARE 1,468 124 8% 1 FLORIDA LABORATORY ANALYSIS 1,317 264 17% 1 LAKESIDE MEDICAL CENTER 1,183 393 25% 1 WATSON CLINIC LLIP MAIN 1,161 393 25% 1 OPTEO LABORATORY 1,506 30 2% 1 CLARITY LAB SOLUTIONS 1,327 158 11% UNIVERSITY OF MIAMI HOSPITAL & CLINICS 2 1,410 71 5% BMCT Molecular Diagnostics Subsection 1,228 253 17% QUEST DIAGNOSTICS WOOD DALE 3 1,332 99 7%	1,765
PHYSICIANS REGIONAL MEDICAL CENTER - COLLIER BLVD 1 1,261 354 22% SYNERGY LABORATORIES 7 1,447 155 10% DOC SMILEY'S URGENT CARE 1,468 124 8% 5 FLORIDA LABORATORY ANALYSIS 1,317 264 17% 5 LAKESIDE MEDICAL CENTER 1,183 393 25% 5 WATSON CLINIC LLIP MAIN 1,161 393 25% 5 OPTEO LABORATORY 1,506 30 2% 5 CLARITY LAB SOLUTIONS 1,327 158 11% UNIVERSITY OF MIAMI HOSPITAL & CLINICS 2 1,410 71 5% BMCT Molecular Diagnostics Subsection 1,228 253 17% QUEST DIAGNOSTICS WOOD DALE 3 1,332 99 7%	1,712
SYNERGY LABORATORIES 7 1,447 155 10% 1 DOC SMILEY'S URGENT CARE 1,468 124 8% 1 FLORIDA LABORATORY ANALYSIS 1,317 264 17% 1 LAKESIDE MEDICAL CENTER 1,183 393 25% 1 WATSON CLINIC LLP MAIN 1,161 393 25% 1 OPTEO LABORATORY 1,506 30 2% 1 CLARITY LAB SOLUTIONS 1,327 158 11% UNIVERSITY OF MIAMI HOSPITAL & CLINICS 2 1,410 71 5% BMCT Molecular Diagnostics Subsection 1,228 253 17% QUEST DIAGNOSTICS WOOD DALE 3 1,332 99 7%	1,669
DOC SMILEY'S URGENT CARE 1,468 124 8% 1 FLORIDA LABORATORY ANALYSIS 1,317 264 17% 1 LAKESIDE MEDICAL CENTER 1,183 393 25% 1 WATSON CLINIC LLP MAIN 1,161 393 25% 1 OPTEO LABORATORY 1,506 30 2% 1 CLARITY LAB SOLUTIONS 1,327 158 11% 1 UNIVERSITY OF MIAMI HOSPITAL & CLINICS 2 1,410 71 5% 1 BMCT Molecular Diagnostics Subsection 1,228 253 17% QUEST DIAGNOSTICS WOOD DALE 3 1,332 99 7%	1,616
FLORIDA LABORATORY ANALYSIS 1,317 264 17% 1 LAKESIDE MEDICAL CENTER 1,183 393 25% WATSON CLINIC LLIP MAIN 1,161 393 25% OPTEO LABORATORY 1,506 30 2% CLARITY LAB SOLUTIONS 1,327 158 11% UNIVERSITY OF MIAMI HOSPITAL & CLINICS 2 1,410 71 5% BMCT Molecular Diagnostics Subsection 1,228 253 17% QUEST DIAGNOSTICS WOOD DALE 3 1,332 99 7%	1,609
LAKESIDE MEDICAL CENTER 1,183 393 25% 1 WATSON CLINIC LLP MAIN 1,161 393 25% 1 OPTEO LABORATORY 1,506 30 2% 1 CLARITY LAB SOLUTIONS 1,327 158 11% 1 UNIVERSITY OF MIAMI HOSPITAL & CLINICS 2 1,410 71 5% 1 BMCT Molecular Diagnostics Subsection 1,228 253 17% 1 QUEST DIAGNOSTICS WOOD DALE 3 1,332 99 7% 1	1,592
WATSON CLINIC LLP MAIN 1,161 393 25% 1 OPTEO LABORATORY 1,506 30 2% CLARITY LAB SOLUTIONS 1,327 158 11% UNIVERSITY OF MIAMI HOSPITAL & CLINICS 2 1,410 71 5% BMCT Molecular Diagnostics Subsection 1,228 253 17% QUEST DIAGNOSTICS WOOD DALE 3 1,332 99 7%	1,581
OPTEO LABORATORY 1,506 30 2% 1 CLARITY LAB SOLUTIONS 1,327 158 11% 1 UNIVERSITY OF MIAMI HOSPITAL & CLINICS 2 1,410 71 5% 1 BMCT Molecular Diagnostics Subsection 1,228 253 17% 1 QUEST DIAGNOSTICS WOOD DALE 3 1,332 99 7% 1	1,576
CLARITY LAB SOLUTIONS 1,327 158 11% 1 UNIVERSITY OF MIAMI HOSPITAL & CLINICS 2 1,410 71 5% 1 BMCT Molecular Diagnostics Subsection 1,228 253 17% 1 QUEST DIAGNOSTICS WOOD DALE 3 1,332 99 7% 1	1,554
UNIVERSITY OF MIAMI HOSPITAL & CLINICS 2 1,410 71 5% 5 BMCT Molecular Diagnostics Subsection 1,228 253 17% 5 QUEST DIAGNOSTICS WOOD DALE 3 1,332 99 7% 5	1,536
BMCT Molecular Diagnostics Subsection 1,228 253 17% QUEST DIAGNOSTICS WOOD DALE 3 1,332 99 7% 2	1,485
QUEST DIAGNOSTICS WOOD DALE 3 1,332 99 7%	1,483
	1,481
SACRED HEART-EMERALD COAST 1 227 205 14%	1,434
5/6/(E) HE WE EMERGED 60/6/	1,432
QUEST DIAGNOSTICS - MIRAMAR 6 372 1,031 73%	1,409
AVENTUS BIOLABS 1 842 546 39%	1,389
HIGHLANDS REGIONAL MEDICAL CENTER 1,145 228 17%	1,373
WALGREENS ORLANDO 1,201 146 11%	1,347
GULF BREEZE HOSPITAL LAB 2 1,177 157 12%	1,336
ST VINCENT'S MEDICAL CENTER - SOUTHSIDE 1,308 27 2%	1,335
PATIENTS CHOICE LABORATORIES 799 536 40%	1,335
AMELIA URGENT CARE 919 389 30%	1,308
UHEALTH DEERFIELD BEACH/UMSYLVESTER DEERFIELD BEACH LABORATORY 3 1,210 45 4%	1,258
MARINERS HOSPITAL 1,113 107 9%	1,220
VIKOR SCIENTIFIC 2 743 471 39%	1,216
CLINICORE 1,124 91 7%	1,215
ACUTIS DIAGNOSTICS 12 1,035 135 11%	1,182
LABCORP 1 747 434 37%	1,182
MINUTECLINIC LLC #3703 1,056 120 10%	1,176
BAPTIST EMERGENCY CENTER OAKLEAF 965 194 17%	1,159
ENGLEWOOD COMMUNITY HOSPITAL 999 84 8%	1,083
BAPTIST EMERGENCY CENTER CLAY 946 127 12%	1,073
	1,067
	1,065
	1,060
MIDWAY SPECIALTY CARE CENTER DIAGNOSTICS 19 956 74 7%	1,049

Data through Oct 3, 2020 verified as of Oct 4, 2020 at 09:25 AM

Data in this report are provisional and subject to change.

Reporting lab	Inconclusive	Negative	Positive	Percent positive	Total
LABCORP RTP	3	295	728	71%	1,026
DESOTO MEMORIAL HOSPITAL CLINICAL LABORATORY	3	864	156	15%	1,023
SELECT LABORATORIES MARION COUNTY, LLC.	2	918	100	10%	1,020
AVECINA MEDICAL		738	261	26%	999
ATLANTIS URGENT CARE	1	610	387	39%	998
LMHS		902	83	8%	985
CENTRA CARE - WATERFORD LAKES		751	210	22%	961
TALLAHASSEE PRIMARY CARE ASSOCIATES		860	72	8%	932
PATHNOSTICS		84	812	91%	896
PHYSICIANS STAT LAB		164	712	81%	876
TAMPA COMMUNITY HOSPITAL		685	190	22%	875
ASSURANCE SCIENTIFIC LABORATORIES		702	173	20%	875
INDIAN RIVER PATHOLOGY LLC		804	69	8%	873
ADVANCE MEDICAL OF NAPLES		141	732	84%	873
JACKSON HOSPITAL CLINICAL LABORATORY		739	110	13%	849
NEW YORK STATE ELR - NORTH SHORE LONG ISLAND JEWISH HEALTH		798	33	4%	831
FLORIDA HOSPITAL ORLANDO		742	74	9%	816
EGLIN AIRFORCE BASE LAB		510	304	37%	814
ASSOCIATED PATHOLOGISTS, LLC	3	668	134	17%	805
ST VINCENTS CLAY COUNTY		775	26	3%	801
SANTA ROSA MEDICAL CENTER		560	240	30%	800
MEDICAL DNA LABS LLC	1	766	31	4%	798
CAPSTONE HEALTHCARE		528	270	34%	798
LAB24 INC	3	164	626	79%	793
URGENT CARE CURE	1	690	83	11%	774
NXGEN MDX LLC	2	701	68	9%	771
BARDMOOR LABORATORY	1	658	93	12%	752
NEW YORK STATE ELR - NYU HOSPITALS CENTER CLINICAL LABORATORIES		707	16	2%	723
DYNIX DIAGNOSTICS	2	504	201	28%	707
MINUTECLINIC		635	70	10%	705
VAMC ORLANDO		304	382	56%	686
NCH NORTHEAST	5	457	206	31%	668
MARTIN MEMORIAL LABORATORY AT ST LUCIE WEST		603	64	10%	667
BAYFRONT HEALTH SEVEN RIVERS		658	8	1%	666
QUEST	5	173	479	73%	657
NONE		282	363	56%	645
HISTOPATHOLOGY SERVICES, LLC		550	77	12%	627
NORTH FLORIDA PEDIATRICS-TALLAHASSEE		573	46	7%	619
TOM LEE COMMUNITY HEALTH CENTER		355	260	42%	615
STEWARD REFERENCE LABORATORY		388	225	37%	613
LEE MEMORIAL HOSPITAL LAB			611	100%	611
PHAROS HEALTH		457	141	24%	598
PATIENTS FIRST - MAHAN DRIVE		164	433	73%	597
CENTRA CARE		370	209	36%	579
SCIONLAB SERVICES LLC	1	558	19	3%	578
NCH HEALTHCARE SYSTEM MICROBIOLOGY LAB		1	576	100%	577

Data in this report are provisional and subject to change.

Reporting lab	Inconclusive	Negative	Positive	Percent positive	Total
THE CENTER FOR URGENT CARE		392	162	29%	554
HOLIDAY CVS LLC DBA CVSPHARMACY #5155		537	15	3%	552
MINUTECLINIC LLC		491	61	11%	552
ARCPOINT LABS OF TAMPA		435	112	20%	547
ADVENT HEALTH CENTRA CARE: WATERFORD LAKES		463	83	15%	546
QUEST DIAGNOSTICS - IRVING	10	353	178	33%	541
MAVERICK LABS		387	153	28%	540
SUNRISE MEDICAL LABORATORIES		391	148	27%	539
NEW YORK STATE ELR - LENCO MEDICAL LABORATORY		517	15	3%	532
CENTRA CARE SAINT CLOUD		471	55	10%	526
HOLY CROSS HOSPITAL LABORATORY			522	100%	522
EMERGENCY PHYSICIANS MEDICAL CENTER		2	510	100%	512
MEMORIAL HOSPITAL WEST	1	479	23	5%	503
UAB HIGHLANDS LABORATORY		496	4	1%	500
LAB CORP	1	231	266	53%	498
SOUTHEAST ALABAMA MEDICAL CENT		451	44	9%	495
MEDARBOR DIAGNOSTICS		2	490	100%	492
CLINICAL REFERENCE LABORATORY		477	15	3%	492
NEW YORK STATE ELR - DEPARTMENT OF CLINICAL LABS		464	5	1%	469
EXPRESS GENE MOLECULAR DIAGNOSTIC LABORATORY		2	454	100%	456
ECCOLAB GROUP	1	108	340	76%	449
PANCARE OF FLORIDA, INC			443	100%	443
AMELIA EXPRESS CARE		290	146	33%	436
NCF DIAGNOSTICS & DNA TECHNOLOGIES	11	143	279	64%	433
POINT OF CARE TESTING SITE		407	14	3%	421
KD MEDICAL CHOICE LLC		419	1	0%	420
ORLANDO VETERANS AFFAIRS MEDICAL CENTER		112	305	73%	417
JAY HOSPITAL CLINICAL LABORATORY		308	98	24%	406
PREMIER MEDICAL LABORATORY SERVICES		204	198	49%	402
CLARITY LABS		335	62	16%	397
QUEST DIAGNOSTICS NICHOLS INSTITUTE	5	374	17	4%	396
COASTAL MED URGENT CARE		102	291	74%	393
TEMPUS CLINICAL LABORATORY	1	365	26	7%	392
LABTECH DIAGNOSTIC		201	184	48%	385
MICROGEN DX		130	254	66%	384
GESSLER CLINIC		99	281	74%	380
MEMORIAL PEMBROKE 24/7 CARE CENTER		284	94	25%	378
NITE LITE PEDIATRICS		184	190	51%	374
ADVENT HEALTH CENTRA CARE		126	247	66%	373
DAVITA LABS		338	34	9%	372
BAPTIST MEDICAL PLAZA AT WEST KENDALL		310	61	16%	371
BAPTIST MD ANDERSON CANCER CENTER		367	3	1%	370
INFORM DIAGNOSTICS		349	4	1%	353
TENNESSEE DOH - NASHVILLE	2	310	37	11%	349
NEW YORK STATE ELR - MOUNT SINAI LABORATORY		333	13	4%	346
BAYA URGENT CARE		3	337	99%	340

Data through Oct 3, 2020 verified as of Oct 4, 2020 at 09:25 AM

Data in this report are provisional and subject to change.

Reporting lab	Inconclusive	Negative	Positive	Percent positive	Total
GULF COAST MOLECULAR LABORATORIES	10	265	62	18%	337
LABCORP TAMPA	1	53	282	84%	336
FLAGLER HOSPITAL	6	19	308	92%	333
EPN URGENT CARE NAPLES		311	21	6%	332
VETERANS AFFAIRS MEDICAL CENTER LAB		13	310	96%	323
COASTAL LABORATORIES		253	69	21%	322
HENDRY REGIONAL MEDICAL CENTER		89	230	72%	319
FLORIDA MEDICAL CLINIC		219	98	31%	317
MOLECULAR INFECTIOUS DISEASES		310	6	2%	316
ANGEL KIDS PEDIATRICS		286	30	9%	316
MINI ER ADULT AND PEDIATRIC URGENT CARE		263	49	16%	312
THERADOC		152	157	51%	309
HOLMES REGIONAL MEDICAL CENTER		4	295	99%	299
CORE DIAGNOSTIC LABORATORIES LLC		220	75	25%	295
NEW YORK STATE ELR - NEW YORK HOSPITAL LABORATORIES	1	284	9	3%	294
BAPTIST MEDICAL PLAZA AT COUNTRY WALK		238	53	18%	291
SHORELINE PHYSICIAN GROUP		169	118	41%	287
SELECT REFERENCE LABORATORIES, LLC	1	273	11	4%	285
PENSACOLA PEDIATRICS		234	48	17%	282
SMA SPECIALITY MEDICAL LAB		67	213	76%	280
NEW YORK STATE ELR - ENZO CLINICAL LABS INC	1	276	3	1%	280
SANFORD REFERENCE LAB		265	11	4%	276
NEW YORK STATE ELR - NEW YORK PRESBYTERIAN HOSPITAL CUMC CLINICAL		263	13	5%	276
SANTA ROSA MEDICAL CENTER CLINICAL LAB		239	31	11%	270
EUROFINS NTD, LLC		240	30	11%	270
AUBURN UNIVERSITY MEDICAL CLINIC		207	60	22%	267
FLO-MEDILAB SERVICES		81	184	69%	265
NEW PLANT CITY FAMILY CARE	1	133	131	49%	265
ADVENT HEALTH -TAMPA		98	166	63%	264
GENUS3		251	12	5%	263
FLORIDA WOMAN CARE LABORATORY LLC		232	26	10%	258
ST CLOUD REGIONAL MEDICAL CENTER		148	107	42%	255
MY CLINICAL LAB		184	70	28%	254
SEBASTIAN RIVER MEDICAL CENTER		186	59	24%	245
MINUTECLINIC, LLC DBA MINUTECLINIC #4717		241	4	2%	245
ARCPOINT LABS OF WEST PALM BEACH		2	242	99%	244
ADVENTHEALTH LAB		2	238	99%	240
PLANTATION BAY REHABILITATION CENTER		233	5	2%	238
JAMES A. HALEY VETERANS MICRO LAB			235	100%	235
GENESIS MEDICAL LABORATORY MIAMI FL.		79	156	66%	235
MIDWAY SPECIALTY CARE CENTER	1	144	90	38%	235
LIFE CARE CENTER OF ORANGE PARK		231			231
ASCEND CLINICAL		226	4	2%	230
ACCESS MEDICAL LABS		105	123	54%	228
BIOCERNA LLC	8	162	55	24%	225
QUALITOX LABORATORIES		96	126	57%	222

Data in this report are provisional and subject to change.

Reporting lab	Inconclusive	Negative	Positive	Percent positive	Total
MEDSCAN LABORATORY INC		135	86	39%	221
UAB UNIVERSITY OF ALABAMA HOSPITAL LAB		210	8	4%	218
BAY PINES VAMC CLINICAL LABORATORY		6	211	97%	217
SACRED HEART HOSPITAL ON THE GULF		152	64	30%	216
PRUITT HEALTH-SANTA ROSA		213	1	0%	214
LEHIGH VALLEY GENOMICS			212	100%	212
FLORIDA HOSPITAL WAUCHULA		128	82	39%	210
NCH HEALTHCARE BONITA		146	64	30%	210
BOCA BIOLISTICS REFERENCE LABORATORY	2	145	63	30%	210
UR MEDICINE LABS- CENTRAL LABORATORY		204	5	2%	209
US BIOTEK LABORATORIES	1	112	96	46%	209
HOLIDAY CVS LLC DBA CVS PHARMACY #5154		204	5	2%	209
MARTIN MEMORIAL MEDICAL CENTER LAB		101	107	51%	208
GOOD SAMARITAN		208			208
C.W. BILL YOUNG VA MEDICAL CENTER		5	201	98%	206
BAPTIST MEDICAL PLAZA AT WESTCHESTER		158	46	23%	204
AMERICAN FAMILY CARE PACE		130	72	36%	202
MID-FLORIDA PATHOLOGY		156	45	22%	201
VAMC WEST PALM LAB		5	196	98%	201
SPECIALTY HEALTH AND REHABILITATION CENTER		178	23	11%	201
MACDILL AFB 6TH MEDICAL GROUP		192	5	3%	197
BAPTIST MEDICAL PLAZA AT MIAMI LAKES		156	40	20%	196
BAPTIST MEDICAL PLAZA AT DORAL URGENT CARE CENTER		145	50	26%	195
NORTH OKALOOSA MEDICAL CENTER		128	67	34%	195
INTERLACHEN PEDIATRICS		186	5	3%	191
VENICE REGIONAL MEDICAL CENTER		146	44	23%	190
PATHGROUP LABS LLC		89	101	53%	190
AURORA DIAGNOSTICS BERNHARDT LABORATORIES PATHOLOGY SERVICE		161	26	14%	187
DOCTOR'S MEMORIAL HOSPITAL		105	82	44%	187
FLORIDA HOSPITAL HEARTLAND MED CTR LAKE PLACID		137	49	26%	186
VAMC GAINESVILLE		2	184	99%	186
LIFE CARE CENTER OF PENSACOLA		184	2	1%	186
BAYFRONT HEALTH BROOKSVILLE		49	136	74%	185
NAVAL HOSPITAL - JACKSONVILLE		33	152	82%	185
SOLARIS HEALTHCARE PARKWAY	1	183	1	1%	185
FAST TRACK URGENT CARE CENTER - CARROLLWOOD			181	100%	181
UNIVERSITY OF ALABAMA		175	4	2%	179
FAST TRACK URGENT CARE CENTER		1	178	99%	179
BAYCARE HEALTH SYSTEM		2	176	99%	178
GARCIA CLINICAL LABORATORY		1	177	99%	178
BALDWIN PEDIATRICS	1	166	11	6%	178
ST JUDE CHILDREN'S RESEARCH HOSPITAL		167	11	6%	178
ASAP LAB LLC		95	77	45%	172
SPARROW HEALTHCARE	2	27	142	83%	171
MACDILL AFB HOSPITAL		151	19	11%	170
BUREAU OF CLINICAL LABORATORIES		138	31	18%	169

Data in this report are provisional and subject to change.

Reporting lab	Inconclusive	Negative	Positive	Percent positive	Total
RUSKIN HEALTH CENTER		91	77	46%	168
DYNIX DIAGNOSTIX		156	10	6%	166
COMMUNITY HEALTH NORTHWEST FLORIDA	3	136	27	16%	166
AMERICA FAMILY CARE		142	24	14%	166
NEO GENOMICS - FORT MYERS	1	160	4	2%	165
BAYFRONT HEALTH PORT CHARLOTTE CLINICAL LAB		150	14	9%	164
LABSTAT		2	162	99%	164
AVELLINO LAB USA, INC	1	158	4	2%	163
SANTA ROSA CENTER FOR REHABILITATION AND HEALING		159	2	1%	161
WUESTHOFF REF LABORATORY			158	100%	158
LIFEBRITE	1	48	109	69%	158
HEALTHLINK DIAGNOSTIC LABORATORIES		29	120	81%	149
GENESIS LABORATORY MANAGEMENT	1	98	50	34%	149
HEALTH FIRST-HOLMES REGIONAL		1	145	99%	146
VERITOR		119	27	18%	146
LEHIGH REGIONAL MEDICAL CENTER LAB		125	20	14%	145
FISHERMENS HOSPITAL CLINICAL LAB		138	5	3%	143
FLORIDA CLINICAL LABORATORY-BIOREFERENCE LABORATORIES		49	92	65%	141
FULGENT GENETICS	2	108	30	21%	140
ADVENTHEALTH CENTRA CARE WESLEY CHAPEL			139	100%	139
ISPM LABS, LLC DBA CAPSTONE DIAGNOSTICS, LLC		138			138
WILLISTON CARE CENTER		138			138
BAYSHORE DIAGNOSTICS		120	16	12%	136
IRL MARKET LAB ALACHUA		104	31	23%	135
BAPTIST HEALTH SOUTH FLORIDA		4	131	97%	135
ENGLEWOOD HEALTHCARE AND REHABILITATION CENTER		134			134
PORT ST LUCIE REHABILITATION AND HEALTHCARE		98	35	26%	133
AMERICAN PATHOLOGY PARTNERS		132	1	1%	133
SOLARIS DIAGNOSTICS		13	120	90%	133
Community_Health		123	10	8%	133
ADVENT HEALTH CARE CENTER CELEBRATION		126	6	5%	132
ADVENT HEALTH CENTRA CARE PALM COAST		3	128	98%	131
INTEGRATED REGIONAL LABORATORIES		119	12	9%	131
MEMPHIS PATHOLOGY LABORATORY	1	124	5	4%	130
BMHSI-AEL MICROBIOLOGY LABORATORY	2	102	25	19%	129
KEYSTONE REHAB		129			129
VAMC BAY PINES		1	128	99%	129
BAPTIST MEDICAL PLAZA AT TAMIAMI TRAIL		92	37	29%	129
ROSEN MEDICAL CENTER		116	13	10%	129
STAGEZERO LIFE SCIENCES INC		117	11	9%	128
ADVENTHEALTH CENTRA CARE OVIEDO		62	66	52%	128
NEW YORK STATE ELR - EMPIRECITY LABORATORIES		113	13	10%	126
CHIPOLA HEALTH AND REHAB		125			125
ADVENTHEALTH CENTRA CARE ALTAMONTE SPRINGS		74	51	41%	125
NORTHWEST FLORIDA COMMUNITY HOSPITAL		4	120	97%	124
PALM BEACH COUNTY HEALTH DEPT LAB	1	119	2	2%	122

Data through Oct 3, 2020 verified as of Oct 4, 2020 at 09:25 AM

Data in this report are provisional and subject to change.

Reporting lab	Inconclusive	Negative	Positive	Percent positive	Total
EMERALD SHORES HEALTH & REHABILITATION		86	36	30%	122
CONSULATE HEALTHCARE OF KISSIMMEE		120	1	1%	121
Quest Diag Unspecifd		82	39	32%	121
USA HEALTH UNIVERSITY HOSPITAL CLINICAL LABORATORY		117	2	2%	119
VAMC LAKE CITY		52	67	56%	119
TIDE LABORATORIES		104	14	12%	118
PROTEUS MOLECULAR AND CLINICAL LAB	1	98	19	16%	118
BAYFRONT		75	43	36%	118
REFUAH HEALTH CENTER LABORATORY		114	3	3%	117
DEPARTMENT OF VETERANS AFFAIRS JAMES A. HALEY VETERANS HOSPITAL			116	100%	116
BAPTIST HEALTH URGENT CARE AT UNIVERSITY CENTRE		100	15	13%	115
THE MANOR AT CARPENTERS		110	5	4%	115
BAYFRONT HEALTH PUNTA GORDA CLINICAL LABORATORY		109	5	4%	114
BIOCEPT		103	11	10%	114
FAWCETT MEMORIAL HOSPITAL-LAB		39	74	65%	113
BLOCK, NATION, CHASE, AND SMOLEN FAMILY MEDICINE		88	25	22%	113
PARKVIEW HEALTH		112			112
USAFSAM/PHE		29	83	74%	112
ALLIED HEALTH FORT PIERCE		112			112
MILLENNIUM LAB SERVICES			112	100%	112
LEON MEDICAL CENTER		7	104	94%	111
MEDICAL DIAGNOSTICS LABORATORIES,INC		18	93	84%	111
POINT OF CARE		57	54	49%	111
CENTRACARE		7	102	94%	109
ELLENTON URGENT CARE			108	100%	108
HOSPITAL FOR SPECIAL SURGERY		107	1	1%	108
LABORATORY SPECIALISTS OF MICHIGAN		19	86	82%	105
GENETWORKX		15	90	86%	105
BAPTIST MEDICAL PLAZA AT PALMETTO BAY		84	20	19%	104
ACCU REFERENCE MEDICAL LAB			103	100%	103
ADVENTHEALTH CENTRA CARE LAKE MARY		50	53	51%	103
BAPTIST HEALTH URGENT CARE AT PINECREST		85	17	17%	102
MINI ER AND URGENT CARE		62	40	39%	102
ADVENTHEALTH CENTRA CARE		6	95	94%	101
ST. JAMES BAY HEALTH AND REHABILITATION CENTER		100			100
QDX PATHOLOGY SERVICES		48	50	51%	98
TIMBERRIDGE NURSING HOME & REHAB		77	20	21%	97
CVS PHARMACY NO 7881		96	1	1%	97
HEALTH CENTERS AT BRENTWOOD		96	1	1%	97
ROSEWOOD HEALTHCARE & REHABILITATION CENTER		96	1	1%	97
BAY MEDICAL CENTER SACRED HEART HEALTH SYSTEM		35	62	64%	97
ADVENT HEALTH CENTRA CARE LONGWOOD		15	81	84%	96
UNKNOWN - BAD FACILITY CODE		26	70	73%	96
UNIVERSITY MEDICAL CENTER SUITES		83	11	12%	94
MIAMI VA HEALTHCARE SYSTEM			94	100%	94
FLORIDA COMMUNITY HEALTH CENTERS INC			94	100%	94

Data through Oct 3, 2020 verified as of Oct 4, 2020 at 09:25 AM

Data in this report are provisional and subject to change.

Reporting lab	Inconclusive	Negative	Positive	Percent positive	Total
FHMG-FLORIDA HOSPITAL MEDICAL GROUP		81	13	14%	94
CAYUGA MEDICAL CENTER AT ITHACA		91	3	3%	94
DIAGNOSTIC SOLUTIONS		3	91	97%	94
MACDILL AIR FORCE BASE		81	12	13%	93
NIGHT LITE PEDIATRICS WINTER GARDEN		76	17	18%	93
BAPTIST MEDICAL PLAZA AT CORAL GABLES URGENT CARE		76	16	17%	92
ORLANDO HEALTH EMERGENCY DEPARTMENT		85	6	7%	91
BAPTIST MEDICAL PLAZA AT DAVIE URGENT CARE CENTER		69	22	24%	91
EMERALD COAST URGENT CARE, LLC		58	33	36%	91
PARAMOUNT URGENT CARE - ORLANDO		67	22	25%	89
BAY VIEW HEALTHCARE		70	19	21%	89
BAPTIST MEDICAL PLAZA AT BRICKELL		73	16	18%	89
EMERALD COAST URGENT CARE		61	27	31%	88
BAY BREEZE SENIOR LIVING AND REHABILITATION CENTER		87			87
AVERO DIAGNOSTICS		63	24	28%	87
AMERICAN RESEARCH LABS		4	82	95%	86
PACIFIC ANALYTICS			86	100%	86
MALABAR/ADVENT CENTRA CARE			85	100%	85
ADVENTHEALTH CENTRA CARE CARROLLWOOD		1	84	99%	85
ST ANDREWS SKILLED NURSING & REHAB		85			85
VENICE REGIONAL MEDICAL LAB SERVICES		30	55	65%	85
CENTRAL FLORIDA HEALTH CARE		46	38	45%	84
ALLSOUTH URGENT CARE			84	100%	84
MEDFAST URGENT CARE			83	100%	83
AMERICAN FAMILY CARE		13	69	84%	82
BIOREFERENCE LABORATORIES	1	36	44	54%	81
BOND CLINIC		30	51	63%	81
MORTON PLANT HOSPITAL			80	100%	80
PARAMOUNT URGENT CARE - OVIEDO		50	28	36%	78
BAYFRONT HEALTH ER PINELLAS PARK		45	33	42%	78
BAPTIST MEDICAL PLAZA AT PEMBROKE PINES		65	13	17%	78
FAST TRACK URGENT CARE CENTER - RIVERVIEW			77	100%	77
ADVENTHEALTH CENTRA CARE SANFORD		26	50	66%	76
TRADITION MEDICAL CENTER LABORATORY		47	29	38%	76
GATEWAY/ADVENT CENTRA CARE		1	74	99%	75
VAMC			75	100%	75
DYNAMIC MEDICAL USA			75	100%	75
UNITED CLINICAL LABORATORIES		74	1	1%	75
NAVY HOSPITAL			75	100%	75
NAPLES URGENT CARE		56	18	24%	74
DEVANSH LAB WERKS INC		63	11	15%	74
BAPTIST HEALTH URGENT CARE AT KENDALL LAKES		59	15	20%	74
LABORATORY CORP OF AMERICA	2	28	44	59%	74
BAYFRONT HEALTH PORT CHARLOTTE		22	52	70%	74
PALM BAY HOSPITAL		2	71	97%	73
FAST TRACK URGENT CARE CENTER - WESTCHASE			73	100%	73

Data through Oct 3, 2020 verified as of Oct 4, 2020 at 09:25 AM

Data in this report are provisional and subject to change.

Reporting lab	Inconclusive	Negative	Positive	Percent positive	Total
PROVIDENCE HOSPITAL LABORATORY		69	4	5%	73
TITUSVILLE/ADVENT CENTRA CARE			73	100%	73
MAYO CLINIC LABS - ROCHESTER MAIN CAMPUS		71	2	3%	73
DAVITA LABORATORY SERVICES		59	14	19%	73
CENTRA CARE - SOUTH ORANGE		30	43	59%	73
HOLY CROSS HOSPITAL		1	71	99%	72
HEALTHLINK DIAGNOSTIC LABORATORIES INC		50	22	31%	72
NORTH FLORIDA/SOUTH GEORGA VETERANS HEALTH SYSTEM			71	100%	71
AMMON LABS		61	10	14%	71
TREE HOUSE PEDIATRICS		61	10	14%	71
QPS, LLC		69	1	1%	70
NORTH FLORIDA PEDIATRICS-LAKE CITY		4	66	94%	70
ADVENTHEALTH CENTRA CARE BRANDON		16	54	77%	70
Highlands Regional Hospital		63	7	10%	70
NOAH CLINICAL LABORATORY		59	10	14%	69
INTEGRITY LABORATORIES, LLC		5	64	93%	69
NEW YORK STATE ELR - KALEIDA HEALTH CENTER FOR LABORATORY		65	4	6%	69
SMA SPECIALTY MEDICAL LAB		2	67	97%	69
REHABILITATION CENTER AT PARK PLACE		69			69
MINUTECLINIC DIAGNOSTIC OF RHODE ISLAND, LLC #729		66	2	3%	68
FLORIDA GULF COAST UNIVERSITY			68	100%	68
CENTRA CARE HUNTER'S CREEK		30	38	56%	68
QUEST INFECTIOUS DISEASE	1	63	4	6%	68
FINLAY CLINICAL LABORATORY		24	44	65%	68
AEL- MEMPHIS		17	50	75%	67
MEADOWCREST FAMILY PHYSICIANS		63	4	6%	67
PINES OF SARASOTA GARDEN		66			66
CAPE CANAVERAL HOSPITAL			66	100%	66
MOBILE INFIRMARY MED CENTER PATH LAB		58	8	12%	66
NEW YORK STATE ELR - MONTEFIORE MEDICAL CENTER LABORATORIES - MOSES		58	7	11%	65
GRAVITY DIAGNOSTICS		24	40	63%	64
COMMUNITY HEALTH CENTERS OF PINELLAS, INC.		2	62	97%	64
SARAPATH DIAGNOSTICS			64	100%	64
HAVEN OF OUR LADY OF PEACE		64			64
SIPARADIGM, DIAGNOSTIC INFORMATICS		62	2	3%	64
LABCORP OF AMERICA	2	27	34	54%	63
HURLBURT FIELD CLINIC		25	38	60%	63
GENE BY GENE			62	100%	62
SUNCOAST COMMUNITY HEALTH CENTERS PEDIATRICS		17	44	72%	61
SYNERGY DIAGNOSTIC LABORATORY		55	6	10%	61
MORTON PLANT HOSPITAL/LAB		1	60	98%	61
CAREMOUNT MEDICAL - PATHOLOGY		60			60
QUEST DIAGNOSTIC CLINICAL LABORATORIES		54	6	10%	60
EXACT SCIENCES LABORATORIES, LLC		15	45	75%	60
MINUTECLINIC DIAGNOSTIC OF MICHIGAN, PC #8029		58	1	2%	59
JW PLASTIC SURGERY		53	6	10%	59

Data through Oct 3, 2020 verified as of Oct 4, 2020 at 09:25 AM

Data in this report are provisional and subject to change.

Reporting lab	Inconclusive	Negative	Positive	Percent positive	Total
BAPTIST HEALTH URGENT CARE AT WESTON		52	7	12%	59
NEW YORK STATE ELR - WADSWORTH HEALTH CENTER		55	3	5%	58
MED FAST URGENT CARE CENTER			58	100%	58
NEW YORK STATE ELR - WHITE PLAINS HOSPTIAL CENTER LAB		58			58
ARTHREX MEDICAL CENTER		34	24	41%	58
FLORIDA HOSPITAL MEDICAL GROUP		48	10	17%	58
BAYCARE LAB		1	57	98%	58
LABCORP BIRMINGHAM	1	6	50	88%	57
CBS LABORATORY		1	56	98%	57
HEART OF FLORIDA REGIONAL MED CTR		2	54	96%	56
GRAVITY DIAGNOSTICS, LLC		14	42	75%	56
INTERNAL LAB		50	6	11%	56
RCA LABORATORY SERVICES – NEW YORK ELR		25	31	55%	56
SOUTH BALDWIN REGIONAL MEDICAL CENTER		52	3	5%	55
VA MEDICAL CENTER		7	48	87%	55
UNIVERSITY HEALTH SYSTEM INC		50	5	9%	55
BROWARD HEALTH MEDICAL CENTER		1	54	98%	55
JEFFERY WEINZWEIG		2	53	96%	55
ADVENTHEALTH CENTRA CARE WINTER PARK		10	44	81%	54
SEASIDE HEALTH AND REHABILITATION CENTER		1	53	98%	54
MILLENIUM PHYSICIANS GROUP			54	100%	54
VAVA PARTNERS LLC		5	48	91%	53
ADVENTHEALTH CENTRA CARE DAYTONA BEACH		33	20	38%	53
PPD	2	46	5	9%	53
HEALTH FIRST-PALM BAY		1	51	98%	52
FAST TRACK URGENT CARE CENTER - SOUTH TAMPA			52	100%	52
325TH MEDICAL GROUP			51	100%	51
NEW YORK STATE ELR - STONY BROOK UNIVERSITY MEDICAL CENTER		47	4	8%	51
OPTUM LABS LLC		5	46	90%	51
SANFORD LABORATORIES		44	7	14%	51
SARASOTA CO. HEALTH DEPT # 58		40	11	22%	51
SANTA ROSA MEDICAL GROUP - DR MICHAEL BARBER		35	16	31%	51
QUEST TAMPA (NEW YORK ELR)		38	12	24%	50
TGH		1	49	98%	50
LAB CORP TAMPA		2	48	96%	50
CENTRAL BALDWIN IMMEDIATE CARE & FAMILY PRACTICE		37	13	26%	50
CLINICAL PATHOLOGY LABS		1	49	98%	50
BRIDGEWATER PARK HEALTH AND REHAB		50			50
FAST TRACK URGENT CARE CENTER - BRANDON			50	100%	50
CITRUS HEALTH AND REHAB		32	18	36%	50
CITRUS MEMORIAL HEALTH SYSTEM LAB		2	48	96%	50
NXGEN MDX		19	30	61%	49
NCF DIAGNOSTICS & DNA TECHNOLOGIES LAB		22	27	55%	49
P4 DIAGNOSTIX LABORATORY NETWORK		1	48	98%	49
PERSONALIZED GENETIC TESTING			49	100%	49
GENESIS DIAGNOSTICS			49	100%	49

Data through Oct 3, 2020 verified as of Oct 4, 2020 at 09:25 AM

Data in this report are provisional and subject to change.

Reporting lab	Inconclusive	Negative	Positive	Percent positive	Total
WIMAUMA COMMUNITY HEALTH CENTER		34	15	31%	49
SIGNATURE HEALTHCARE OF NORTH FLORIDA		48	1	2%	49
BAY CENTER HURRICANE SHELTER		48			48
UNIVERSITY OF WEST FLORIDA STUDENT HEALTH SERVICES		19	29	60%	48
SOUTH GEORGIA MEDICAL CENTER		41	7	15%	48
HUNTSVILLE HOSPITAL LABORATORY		38	10	21%	48
BENTON PEDIATRICS INC		36	12	25%	48
NEW YORK STATE ELR - UNIVERSITY HOSPITAL, STONY BROOK SOUTHAMPTON		46	1	2%	47
VHA PUBLIC HEALTH REFERENCE LABORATORY- PALO ALTO		27	20	43%	47
VIERA HOSPITAL			46	100%	46
PARAMOUNT URGENT CARE - WINDERMERE		35	11	24%	46
SOUTH BALDWIN MEDICAL CENTER GULF SHORES		37	9	20%	46
H LEE MOFFITT CANCER CENTER MICRO		46			46
SUNCOAST OPTIMAL WELLNESS		3	43	93%	46
EAST MANATEE FAMILY	1	1	44	96%	46
ST. CLOUD MEDICAL GROUP		46			46
VISTA		6	40	87%	46
NORTH PORT REHAB, LLC		45			45
EXPRESS GENE MOLECULAR DIAGNOSTICS LABORATORY		1	44	98%	45
NADAL PEDIATRICS - VICTORIA STREET (3385)		29	16	36%	45
CLIFFORD CHESTER SIMS VA NURSING HOME		44	1	2%	45
CAREFAST+		39	6	13%	45
BAYFRONT HEALTH ER CITRUS HILLS		43	1	2%	44
CAREFAST MURABELLA		44			44
NEW YORK STATE ELR - WESTCHESTER MEDICAL CENTER		44			44
ALLIANCE OF PHYSICIANS AGAINST COVID-19			44	100%	44
ST VINCENT'S BIRMINGHAM LABORATORY		43	1	2%	44
LABFIRST - DEPARTMENT OF PATHOLOGY		43	1	2%	44
BRANCH MEDICAL CLINIC			43	100%	43
EGLIN REGIONAL MEDICAL CENTER		4	39	91%	43
NEIGHBORHOOD MEDICAL CENTER		41	2	5%	43
SANDY RIDGE CENTER FOR REHABILITATION AND HEALING		42	1	2%	43
Point of Care Testing		23	20	47%	43
QUEST DIAGNOSTICS-N ST PETERSBURG-5TH			43	100%	43
APP-UNIPATH, LLC		42	1	2%	43
LAB CORP RTP	1	3	39	91%	43
ADVENTHEALTH CENTRA CARE DELAND		1	42	98%	43
BAYFRONT HEALTH SPRING HILL		9	33	79%	42
LAB PLUS, LLC AT SAINT THOMAS WEST HOSPITAL		32	10	24%	42
SEMINOLE COUNTY HEALTH DEPARTMENT		41	1	2%	42
ALLIANCE PEDIATRICS		24	18	43%	42
CHILDREN'S HOSPITAL OF ALABAMA		42			42
FAST TRACK URGENT CARE CENTER - WESLEY CHAPEL			42	100%	42
FLORIDA HOSPITAL NEW SMYRNA		4	37	90%	41
NEW YORK STATE ELR - QUEST DIAGNOSTICS NICHOLS		39	2	5%	41
		19	22	54%	41

Data through Oct 3, 2020 verified as of Oct 4, 2020 at 09:25 AM

Data in this report are provisional and subject to change.

Reporting lab	Inconclusive	Negative	Positive	Percent positive	Total
GOLDEN GATE FAMILY CLINIC		1	39	98%	40
ARCPOINT LABS OF ORANGE PARK		38	2	5%	40
VILLAGE DOCTORS		31	9	23%	40
SPECTOR SCIENTIFIC LAB		1	39	98%	40
BREVARD HEALTH ALLIANCE			40	100%	40
PRIDE DIAGNOSTICS		24	16	40%	40
NEW YORK STATE ELR - CATHOLIC HEALTH SYSTEM DEPT LABORATORY		39	1	3%	40
BAYA PHARMACY			40	100%	40
LUTHERAN HAVEN		40			40
DOCTOR'S IN HOUSE LABORATORY		3	37	93%	40
ADVENT HEALTH CENTRA CARE- KID'S CARE		36	4	10%	40
CLINICAL RESEARCH SEQUENCING PLATFORM		8	31	79%	39
DIAGNOSTIC LABORATORY OF OKLAHOMA		34	5	13%	39
UNIVERSITY OF MIAMI		1	38	97%	39
BAPTIST HEALTH URGENT CARE MIAMI BEACH		32	7	18%	39
MEDICAL DIAGNOSTIC LAB		2	36	95%	38
GENPATH			38	100%	38
BAPTIST HEALTH MEDICAL PLAZA AT CORAL SPRINGS		33	5	13%	38
HIGHLANDS MEDICAL CENTER		36	1	3%	37
ADVENTHEALTH CENTRA CARE LEE ROAD		20	17	46%	37
CENTRA CARE - AZALEA PARK			37	100%	37
CAPITAL REGIONAL MEDICAL CENTER		2	35	95%	37
ANGEL KIDS PEDIATRICS-BEACH BLVD		32	5	14%	37
SUNPATH-MDL	2	11	24	65%	37
QUICK CARE MED PL CR		37			37
BAPTIST HEALTH URGENT CARE AT SAWGRASS		34	3	8%	37
HEALTH FIRST CAPE CANAVERAL HOSPITAL			36	100%	36
NORTH FLORIDA PEDIATRICS		3	33	92%	36
ADVENTHEALTH MEDICAL GROUP		34	2	6%	36
FINLAY CLINICAL LABORATORY INC		26	10	28%	36
INTERLAB		1	35	97%	36
IRL		4	31	89%	35
QUOTIENT SCIENCES			35	100%	35
ELLENTON PEDIATRICS		31	4	11%	35
ASSOCIATED CLINICAL LABORATORIES		34	1	3%	35
ARCPOINT LABS - BIRMINGHAM		29	6	17%	35
NEW YORK STATE ELR - NEW YORK CITY DEPARTMENT OF HEALTH & MENTAL		33	2	6%	35
ADVENTHEALTH PALM COAST			35	100%	35
LIFE CARE CENTER OF HILLIARD		30	4	12%	34
QUEST DIAGNOSTICS NICHOLS INSTITUTE- LPP		3	31	91%	34
SCOTT LAKE HEALTH AND REHABILITATION CENTER		34			34
EXPERTUS LABORATORIES INC		13	21	62%	34
LAB			34	100%	34
SOLARIS NORTH NAPLES		34			34
AMELIA MEDICAL CARE			34	100%	34
ANGEL KIDS PEDIATRICS-BARTRAM PARK		33	1	3%	34

Data through Oct 3, 2020 verified as of Oct 4, 2020 at 09:25 AM

Data in this report are provisional and subject to change.

Reporting lab	Inconclusive	Negative	Positive	Percent positive	Total
BAYSIDE HEALTH AND REHABILITATION CENTER		33		-	33
KENDALL REGIONAL MEDICAL CENTER LAB	3		30	91%	33
DESOTO MEMORIAL HOSPITAL LAB			33	100%	33
BAPTIST PRIMARY CARE		18	15	45%	33
SMA LAB		4	29	88%	33
ORLANDO HEALTH AND REHAB CENTER			32	100%	32
OUT OF STATE		15	17	53%	32
JAMES A. HALEY VETERANS' HOSPITAL			32	100%	32
ST FRANCIS HOSPITAL		26	6	19%	32
ADVENT HEALTH CENTRA CARE- AZALEA PARK		31	1	3%	32
NEW YORK STATE ELR - NEWYORK-PRESBYTERIAN/QUEENS DIAGNOSTIC		31	1	3%	32
PCB CLINIC		21	11	34%	32
LONGWOOD FAMILY PRACTICE		27	5	16%	32
PHYSICIANS REGIONAL WALK-IN		21	10	32%	31
ADVENT HEALTH CENTRA CARE - EAST ORLANDO		10	21	68%	31
POINT WASHINGTON MEDICAL CLINIC			31	100%	31
QUEST DIAGNOSTICS INC.			31	100%	31
QUEST DIAGNOSTICS-VERO BEACH-37TH ST		31			31
CENTRA CARE KIDS WINTER PARK			31	100%	31
QUEST DIAGNOSTIC INC	1	4	26	84%	31
VA		15	16	52%	31
ST. MARYS MEDICAL CENTER		1	30	97%	31
NEXT MOLECULAR ANALYTICS		1	30	97%	31
MIAMI BEACH COMMUNITY HEALTH CENTER			31	100%	31
WOMEN'S CARE FLORIDA LABORATORY		29	2	6%	31
EMERALD COAST HOSPICE		31			31
LONGWOOD HEALTH AND REHABILITATION CENTER		28	3	10%	31
NEW YORK STATE ELR - ERIE COUNTY MEDICAL CTR CLINICAL LABS		30			30
NORTH SHORE UNIVERSITY HOSPITAL LABORATORY		28	2	7%	30
RDX BIOSCIENCE,			30	100%	30
ROLLINS COLLEGE WELLNESS CENTER		5	25	83%	30
LABCORP - MIAMI		4	26	87%	30
AHSE ROP		29	1	3%	30
NEW YORK STATE ELR - WILSON MEMORIAL REGIONAL MEDICAL CENTER		28	1	3%	29
ADVENT HEALTH FISH MEMORIAL		2	27	93%	29
VALENCIA HILLS HEALTH AND REHABILITATION CENTER		27	2	7%	29
LECONTE MEDICAL CENTER LAB		23	6	21%	29
FHMG LAKE MARY PEDS		28	1	3%	29
WESTMINSTER ST AUGUSTINE		29			29
WUESTHOFF MEMORIAL HOSPITAL			29	100%	29
ST VINCENTS MEDICAL CENTER RIVERSIDE NURSING		4	25	86%	29
P4CLINICAL P4CLINICAL	3	2	24	83%	29
GENEDX		22	6	21%	28
MANOR AT CARPENTERS		26	2	7%	28
PRMG - EAST NAPLES		22	6	21%	28
UNIVERSITY OF MIAMI HEPATOLOGY DIAGNOSTIC LABORATORY			28	100%	28

Data in this report are provisional and subject to change.

Reporting lab	Inconclusive	Negative	Positive	Percent positive	Total
MOLECULAR TESTING LABS			28	100%	28
ACCURATE DIAGNOSTIC LAB		27	1	4%	28
ALTAMONTE PEDIATRIC ASSOCIATES		28			28
COCOA BEACH/ADVENT CENTRA		5	23	82%	28
DOH-WEST PALM BEACH BRANCH LABORATORY			28	100%	28
BROWARD HEALTH CORAL SPRINGS EPIDEMIOLOGY DEPT			27	100%	27
CENTRA CARE- WINTER GARDEN		3	24	89%	27
MINUTECLINIC DIAGNOSTIC OF SOUTH CAROLINA, LLC		26	1	4%	27
PRIMECARE OF DOTHAN		20	7	26%	27
FHMG_CTR FOR SENIOR HEALTH		22	5	19%	27
SUNCOAST LABS			27	100%	27
JAMES A HALEY VETERAN'S HOSPITAL			27	100%	27
SOFT CELL LABORATORIES		25	2	7%	27
NEW YORK STATE ELR - ROCHESTER GENERAL HOSPITAL LABORATORY		26	1	4%	27
Diatherix Laboratories, LLC		14	12	46%	26
NEW YORK STATE ELR - LENOX HILL HOSPITAL		23	3	12%	26
POPLAR HEALTHCARE PLLC	1	10	15	58%	26
CDC		17	9	35%	26
OAKTREE HEALTHCARE			26	100%	26
SPECIALITY LABORATORIES,INC		23	3	12%	26
ST. ANTHONY'S HOSPITAL			26	100%	26
ADVENTHEALTH CENTRA CARE CITRUS PARK			26	100%	26
CENTRA CARE CONWAY			26	100%	26
MONCRIEF ARMY HEALTH CLINIC			26	100%	26
MEDICAL VB		25			25
DOH		13	12	48%	25
FLORIDA DEPARTMENT OF HEALTH IN POLK COUNTY		25			25
PHYSICIANS PRIMARY CARE		24	1	4%	25
MOLECULAR DIAGNOSTICS		1	24	96%	25
IPSUM DIAGNOSTICS			25	100%	25
NEW YORK STATE ELR - QUEST DIAGNOSTICS INCORPORATED		22	3	12%	25
MD LABS		9	16	64%	25
LABORATORY DYNAMICS		20	4	17%	24
MEDIPATH			24	100%	24
PARRISH MEDICAL CENTER		1	23	96%	24
VISITING PHYSICIANS ASSOCIATION LABORATORY		22	2	8%	24
PATRICK AIR FORCE BASE		1	23	96%	24
CONNECTICUT DEPARTMENT OF HEALTH		22	2	8%	24
WELLNOW URGENT CARE		23	1	4%	24
DIAMOND RIDGE		24			24
BIODESIX, INC.		19	4	17%	23
BIOREFERENCE LABORATORIES, INC.		11	12	52%	23
THE TERRACE OF JACKSONVILLE		3	20	87%	23
TRUGENX			23	100%	23
AVENTIS BIO-SERVICES CTL		23			23
MD 365 MEDICAL CARE PLLC		23			23

Data through Oct 3, 2020 verified as of Oct 4, 2020 at 09:25 AM

Data in this report are provisional and subject to change.

Reporting lab	Inconclusive	Negative	Positive	Percent positive	Total
SOLARIS HEALTHCARE IMPERIAL		23			23
NEW YORK STATE ELR - SARATOGA HOSPITAL LABORATORY		22	1	4%	23
MAGNOLIA DIAGNOSTIC		1	22	96%	23
BAYFRONT MEDICAL		18	5	22%	23
UNIVERSITY ALABAMA		23			23
FIRST CHOICE URGENT CARE			23	100%	23
PENNSYLVANIA DEPT OF HEALTH		19	3	14%	22
JACKSON HEALTH SYSTEM		1	21	95%	22
ST. JOSEPH'S HOSPITAL NORTH			22	100%	22
MOBILE DIVISION LABORATORY		7	15	68%	22
AMEERAH LABS			22	100%	22
BIOFIRE		7	15	68%	22
HEALTH FIRST-VIERA HOSPITAL		1	21	95%	22
MINUTECLINIC DIAGNOSTIC OF RHODE ISLAND, LLC #1544		21	1	5%	22
PLANTATION BAY REHAB FACILITY		21	1	5%	22
EGL GENETIC DIAGNOSTICS		1	21	95%	22
PRECISION HEALTH SOLUTIONS LAB			22	100%	22
DOCTORS MEMORIAL FAMILY MEDICINE			22	100%	22
BROAD INSTITUTE CLINICAL SEQUENCING RESEARCH PLATFORM	1	18	2	10%	21
COASTAL URGENT CARE		10	11	52%	21
SENIOR HEALTH OF WINTER PARK DUNDEE		21			21
MEDONE URGENT CARE AT ST. AUGUSTINE		1	20	95%	21
LEE MEMORIAL HEALTH PARK LAB			21	100%	21
WUESTHOFF MEDICAL CENTER-MELBOURNE			21	100%	21
NEW YORK STATE ELR - BRONX LEBANON HOSPITAL-MEDICAL CENTER		20	1	5%	21
EAST ALABAMA MEDICAL CENTER LABORATORY		15	6	29%	21
LABORATORY OF FLORIDA			21	100%	21
SUNQUEST		3	18	86%	21
ST. CLOUD HOSPITAL		20	1	5%	21
TROY REGIONAL MEDICAL CENTER		12	8	40%	20
THE CHAPPEL GROUP RESEARCH		20			20
MAKO MEDICAL LABORATORIES		3	17	85%	20
ADVENT HEALTH NEW SMYRNA BEACH			20	100%	20
ASSOCIATED PATHOLOGISTS		16	4	20%	20
EMPIRE CITY LABORATORIES INC		1	19	95%	20
MAYO CLINIC LABS - ROCHESTER SUPERIOR DRIVE		2	18	90%	20
ISLAND COAST PEDIATRICS PA		19	1	5%	20
CONSULATE HEALTH CARE OF WINTER HAVEN		20			20
LIFE CARE CENTER OF ALTAMONTE SPRINGS			20	100%	20
PECONIC BAY MEDICAL CENTER LABORATORY		16	4	20%	20
CLEVELAND CLINIC FOUNDATION		11	9	45%	20
FAST TRACK URGENT CARE CENTER - SEMINOLE			19	100%	19
WELLNOW URGENT CARE PC		19			19
HEALTHY MINORS, LLC.		19			19
MINUTECLINIC #4760		19			19
QUEST DIAGNOSTICS NICHOLS INSTITUTE - SJC (LPP)		14	5	26%	19

Data in this report are provisional and subject to change.

Reporting lab	Inconclusive	Negative	Positive	Percent positive	Total
DOCTORS MEMORIAL HOSPITAL		8	11	58%	19
PALO ALTO VA MEDICAL CENTER		1	18	95%	19
INTEGRATED REGIONAL LABORATORIES - LARGO			19	100%	19
MED HEALTH SERVICES		18	1	5%	19
HUNTINGTON HOSPITAL LABORATORY		17	1	6%	18
FLORIDA DEPARTMENT OF HEALTH		11	7	39%	18
LABCORP INC		5	13	72%	18
CVS PHARMACY			18	100%	18
PPC-LAB EDI ORCHARD BI		17	1	6%	18
STONE WASH CLINICAL LABORATORIES		2	16	89%	18
NEW YORK STATE ELR - LOURDES HOSPITAL INC		17	1	6%	18
NEW YORK STATE ELR - BROOKDALE UNIVERSITY HOSPITAL		17	1	6%	18
SUNTREE INTERNAL MEDICINE		18			18
LABCORP - CLEARWATER		3	15	83%	18
BAPTIST PRIMARY CARE MANDARIN PEDIATRICS		18			18
SIGNATURE HEALTHCARE AT THE COURTYARD		16	2	11%	18
LAB INTERMARKET FACILITY LAB			18	100%	18
TPCA CLINICAL LABORATORIES		15	3	17%	18
XPRESS WELLNESS URGENT CARE			18	100%	18
USF		1	17	94%	18
MADISON CORE LABORATORIES		17	1	6%	18
PATHGROUP			18	100%	18
INTERCOASTAL MEDICAL GROUP			18	100%	18
MEDCOMP SCIENCES			17	100%	17
NEW YORK STATE ELR - VASSAR BROTHERS MEDICAL CENTER LABORATORY		17			17
WATSON CLINIC LLP SOUTH			17	100%	17
SEVEN RIVERS REGIONAL MEDICAL CENTER		4	13	76%	17
TYNDALL AFB			17	100%	17
NITE LITE PEDIATRICS - PORT ST. LUCIE		11	6	35%	17
AMERICAN HEALTH ASSOCIATES OF TAMPA		2	15	88%	17
MANDARIN PEDIATRICS		15	2	12%	17
JACKSON NORTH MEDICAL CENTER		2	15	88%	17
REDITUS LABORATORIES			17	100%	17
MONTEFIORE NEW ROCHELLE HOSPITAL		15	1	6%	16
LAKE CITY VETERANS HOSPITAL			16	100%	16
MINUTE CLINIC LLC #2216		15	1	6%	16
UNITED LABORATORY SERVICE			16	100%	16
SOUTHEAST ALABAMA MEDICAL CENTER			16	100%	16
NITE LITE PEDIATRICS – JACKSONVILLE		16			16
DEPARTMENT OF VETERANS AFFAIRS MEDICAL CENTER			16	100%	16
CENTRA CARE – APOPKA			16	100%	16
NEW YORK STATE ELR - ST PETER'S BENDER LABORATORY		16			16
PARK WEST MEDICAL CENTER		15	1	6%	16
ORLANDO HEALTH EMERGENCY DEPARTMENT AND MEDICAL		16			16
FHMG-FLORIDA HOSPITAL MEDICAL GROUP		13	3	19%	16
CONSOLIDATED LAB SERVICES		8	8	50%	16

Data in this report are provisional and subject to change.

Reporting lab	Inconclusive	Negative	Positive	Percent positive	Total
ADVENTIST HEALTH SYSTEM FLORIDA		16			16
LAKELAND REGIONAL HEALTH LAKE MIRIAM			16	100%	16
QUESTDIAGNOSTICS INCORPORATED		2	14	88%	16
UPMC CHAUTAUQUA AT WCA LABORATORY		16			16
ASCENSION ST. VINCENT'S PRIMARY CARE			16	100%	16
ADVENTHEALTH CENTRA CARE TEMPLE TERRACE			16	100%	16
SOUTHERN LABORATORY			15	100%	15
URGENT CARE CLINIC OF LINCOLN		14	1	7%	15
DELRAY MEDICAL CENTER LAB		1	14	93%	15
ADVENTHEALTH CENTRA CARE WINTER GARDEN		1	14	93%	15
WASHINGTON REHABILITATION AND NURSING CENTER		15			15
ORLANDO HEALTH		2	13	87%	15
NORTHWELL HEALTH PLAINVIEW HOSPITAL LABORATORY		13	2	13%	15
UNIPATH		8	7	47%	15
ADVENTHEALTH ZEPHYRHILLS			15	100%	15
PHYSICIANS STAT			15	100%	15
QUEST DIAGNOSTICS INCORPORATED			15	100%	15
STATEN ISLAND UNIVERSITY HOSPITAL-POUCH		15			15
EVERLYWELL		9	6	40%	15
DIATHERIX		13	2	13%	15
MILTON 4707		15			15
UVMMC MICROBIOLOGY		14	1	7%	15
MILLENNIUM PHYSICIAN GROUP LCC			15	100%	15
EXOSOME DIAGNOSTICS		14			14
SUNCOAST PATHOLOGY ASSOCIATES		10	4	29%	14
HEALTH CENTRAL HOSPITAL			14	100%	14
BOZEMAN HEALTH DEACONESS HOSPITAL		11	3	21%	14
POARCH BANC CREEK INDIANS TRIBAL HEALTH DEPARTMENT			14	100%	14
NATIONS BEST FAMILY HEALTH CARE			14	100%	14
NEW YORK STATE ELR - LABORATORY ALLIANCE OF CENTRAL NEW		14			14
ADVENTHEALTH CENTRE CARE - KISSIMMEE			14	100%	14
MINUTECLINIC DIAGNOSTIC OF RHODE ISLAND, LLC #212		14			14
UF HEALTH NORTH JACKSONVILLE			14	100%	14
NEW YORK STATE ELR - GOOD SAMARITAN HOSPITAL LABORATORY		13	1	7%	14
FAST TRACK URGENT CARE CENTER - TYRONE			14	100%	14
BAPTIST SOUTH MEDICAL CENTER		2	12	86%	14
CENTRA CARE - SAND LAKE			14	100%	14
OKEECHOBEE HEALTHCARE FACILITY			14	100%	14
XERA MED RESEARCH			14	100%	14
WHITE WILSON MEDICAL CENTER CLINIC			14	100%	14
PHOSPHORUS DIAGNOSTICS		12	2	14%	14
TAYLORVILLE FAMILY MEDICINE		9	4	31%	13
ESCAMBIA COMMUNITY CLINIC		2	11	85%	13
HEALTHQUEST LABORATORIES		4	9	69%	13
Q ANSWER LAB		1	12	92%	13
ADVANCED URGENT CARE		11	2	15%	13

Data in this report are provisional and subject to change.

Reporting lab	Inconclusive	Negative	Positive	Percent positive	Total
CLINICAL LABORATORY SERVICES			13	100%	13
WESTPAC LABS		1	12	92%	13
LINCOLN DIAGNOSTIC LAB		13			13
TALLAHASSEE PRIMARY CARE ASSOC, PA		12	1	8%	13
FLORIDA STATE HOSPITAL			13	100%	13
PALM GARDEN OF WINTER HAVEN			13	100%	13
NEW YORK PRESBYTERIAN - ALLEN HOSPITAL		13			13
TEN HEALTHCARE		2	11	85%	13
SOUTHEAST FAMILY HEALTHCARE CENTER			13	100%	13
MINUTE CLINIC INCORPORATE		12	1	8%	13
PREMIER URGENT CARE OF BREVARD			12	100%	12
LAB CORP OF AMERICA		4	8	67%	12
COASTAL HEALTH AND REHAB		12			12
IREPERTOIRE_MOL_LAB		12			12
CVS PHARMACY, INC DBA CVS/PHARMACY #5685		12			12
AFC URGENT CARE		2	10	83%	12
CENTRA CARE-LBV			12	100%	12
GLEN OAKS HEALTH AND REHABILITATION CENTER			12	100%	12
CANTON-POTSDAM HOSPITAL LABORATORY		12			12
NEW YORK STATE ELR - NORTH CENTRAL BRONX HOSP		11	1	8%	12
BAYCARE OUTREACH LABORATORY SERVICES		1	11	92%	12
SHELBY COUNTY HEALTH CARE CORPORATION		9	3	25%	12
TOTAL RENAL LABORATORIES INC		7	5	42%	12
PRIMARY CARE OF THE TREASURE COAST		1	11	92%	12
FLORIDA DEPT OF HEALTH		4	8	67%	12
FLORIDA COMMUNITY HEALTH CENTER OF ST. LUCIE		1	11	92%	12
NEW YORK STATE ELR - LONG ISLAND JEWISH MED CTR		12			12
LABCORP BURLINGTON CYTO		9	3	25%	12
ADVENTHEALTH CENTRA CARE ORMOND BEACH			12	100%	12
UNIVERSITY HILLS HEALTH AND REHABILITATION CENTER		10	2	17%	12
LEON CHD		12			12
CARESPOT OF NOCATEE			12	100%	12
ADVENTHEALTH CENTRA CARE ORANGE CITY		1	11	92%	12
LIFE CARE CENTER OF WINTER HAVEN			12	100%	12
BROWARD DIALYSIS			12	100%	12
AYERS NURSING AND REHABILITATION CENTER		12			12
CVS PHARMACY # 10423		11	1	8%	12
SOLARIS HEALTHCARE OSCEOLA		11	1	8%	12
DYNAMIC DNA LAB		1	11	92%	12
SANTA ROSA HMA PHYS MGMT		11	1	8%	12
BAPTIST HEALTH EXPRESS CARE AT KEY BISCAYNE		10	2	17%	12
AMERICAN ESOTERIC LABORATORIES			12	100%	12
ACCESS 365 URGENT CARE		11			11
FUNGAL REFERENCE LABORATORY		11			11
NEW YORK STATE ELR - JACOBI MEDICAL CENTER		11			11
POCONO MEDICAL CENTER		11			11

Data through Oct 3, 2020 verified as of Oct 4, 2020 at 09:25 AM

Data in this report are provisional and subject to change.

Reporting lab	Inconclusive	Negative	Positive	Percent positive	Total
UNIV OF MIAMI			11	100%	11
ESCAMBIA COUNTY JAIL		9	2	18%	11
NORTH FLORIDA PEDIATRICS-MARIANNA		1	10	91%	11
VPA PC LAB		11			11
TREASURE COAST URGENT CARE			11	100%	11
NEW YORK STATE ELR - SOUTHSIDE HOSPITAL NORTHWELL HEALTH LABORATORY		10	1	9%	11
NEW YORK STATE ELR - JAMAICA HOSPITAL MEDICAL CENTER		11			11
PROMEDICA LABORATORIES		10	1	9%	11
GRAND ST PAUL CVS		11			11
DAVID LAWRENCE CENTER		9	2	18%	11
SANFORD MOBILE LAB		9	2	18%	11
UNIVERSITY OF TAMPA STUDENT HEALTH AND SHC CLINICAL LABORATORY		6	5	45%	11
ACHS		2	9	82%	11
BIO-REFERENCE LABORATORIES			11	100%	11
ADVENT HEALTH SEBRING			11	100%	11
INDIAN RIVER MEDICAL CENTER		11			11
PALM BEACH PATHOLOGY		9	2	18%	11
BAPTIST HEALTH EXPRESS CARE AT COUNTRY WALK		8	3	27%	11
PROMEDICA LABORITORIES		10	1	9%	11
ADVENTHEALTH PEDIATRICS/LAKE MARY PEDS		10	1	9%	11
CVS MINUTE CLINIC			11	100%	11
FLORIDA PEDIATRICS			10	100%	10
CORE LABORATORY		1	9	90%	10
BOCA BIOLISTIC REFERENCE LAB			10	100%	10
KEY PRIMARY CASE			10	100%	10
ONE MILO		10			10
MAINSTREET FAMILY CARE		1	9	90%	10
LAKE MARY KIDS CENTRA CARE			10	100%	10
KEYS MEDICAL GROUP			10	100%	10
SARNO EXTENDED HOURS			10	100%	10
NEW YORK STATE ELR - CATHOLIC HEALTH SERVICES REGIONAL LABORATORY		8	2	20%	10
ED FRASER MEMORIAL HOSPITAL			10	100%	10
CLEVELAND CLINIC			10	100%	10
PINELLAS COUNTY HEALTH DEPARTMENT		2	8	80%	10
DELAWARE CVS PHARMACY, LLC		10			10
BAYCARE LABORATORIES		1	9	90%	10
NEW YORK STATE ELR - ELMHURST HOSPITAL CENTER		9	1	10%	10
PARKWEST MEDICAL CENTER		9	1	10%	10
MEDICAL LABORATORY DIAGNOSTICS			10	100%	10
LAKE BALDWIN CBOC		9	1	10%	10
STARKE FAMILY MEDICAL CENTER		8	2	20%	10
ACADIAN DIAGNOSTIC LABORATORIES		8	2	20%	10
DEPARTMENT OF VETERANS AFFAIRS ORLANDO MEDICAL CENTER			10	100%	10
ST VINCENT'S EAST LABORATORY		9	1	10%	10
UMHC/SYLVESTER AT KENDALL		1	9	90%	10
BAY PINES VA		1	9	90%	10

Data through Oct 3, 2020 verified as of Oct 4, 2020 at 09:25 AM

Data in this report are provisional and subject to change.

Reporting lab	Inconclusive	Negative	Positive	Percent positive	Total
NEW JERSEY DEPARTMENT OF HEALTH COMMUNICABLE DISEASE SERVICE		3	7	70%	10
NORTH OKALOOSA PHYSICIAN GROUP		10			10
ST ELIZABETH MEDICAL CENTER LABORATORY		9	1	10%	10
NORTH CAROLINA DEPARTMENT OF HEALTH & HUMAN SERVICES			10	100%	10
BROWARD HEALTH CARE			10	100%	10
NEW YORK STATE ELR - HUDSON VALLEY HOSPITAL CENTER LABORATORY		9	1	10%	10
EAST LAKE PEDIATRICS			10	100%	10
CENTURY HEALTH AND REHABILITATION CENTER			9	100%	9
EDEN SPRINGS NURSING AND REHAB CENTER		7	2	22%	9
ST JOSEPH HOSPITAL		8	1	11%	9
HUNT CLUB PEDIATRIC ASSOCIATES, P.A.		3	6	67%	9
WOLFSON (USE BAPTIST)			9	100%	9
MICHIGAN DEPARTMENT OF HEALTH AND HUMAN SERVICES			9	100%	9
ARCPOINT LABS OF SARASOTA		1	8	89%	9
UNK		7	2	22%	9
PALM BAY URGENT CARE			9	100%	9
NEWYORK-PRESBYTERIAN/ LAWRENCE HOSPITAL LABORATORY		9			9
SPORTS DRUG TESTING LABORATORY			9	100%	9
FLORIDA DEPARTMENT OF HEALTH IN HILLSBOROUGH COUNTY			9	100%	9
PRATTVILLE BAPTIST HOSPITAL		8	1	11%	9
GCPM MANUAL MICROBIOLOGY		1	8	89%	9
COMMUNITY HEALTH CENTER		2	7	78%	9
NEW YORK STATE ELR - BROOKLYN HOSPITAL CENTER DOWNTOWN CAMPUS		9			9
ROCKLEDGE		1	8	89%	9
UNAVAILABLE/UNKNOWN/NO INFORMATION FOUND			9	100%	9
APPLE DIAGNOSTICS LAB		3	6	67%	9
PATHOGENIUS LABORATORIES		2	7	78%	9
BAY CARE OCCUPATIONAL CLINIC			9	100%	9
MASSACHUSETTS GENERAL HOSPITAL		1	8	89%	9
ST CATHERINE OF SIENA HOSPITAL		9			9
CREATIVE TESTING SOLUTIONS		3	6	67%	9
ADVENTHEALTH CENTRA CARE - HUNTERS CREEK			9	100%	9
FLORIDA DEPARTMENT OF HEALTH IN LAKE COUNTY		3	6	67%	9
FLORIDA HOSPITAL LABS			9	100%	9
MOUNT DORA PEDIATRICS		8	1	11%	9
CLERMONT HEALTH AND REHAB			9	100%	9
STATE LAB		1	8	89%	9
MHHS All Lab Subsection		9			9
PRECISION GENETICS			9	100%	9
LIFE CARE CITRUS COUNTY			8	100%	8
CENTRA CARE – LAKE NONA		1	7	88%	8
URGENT CARE TCMA			8	100%	8
Maury Regional Hospital		5	3	38%	8
DALE MEDICAL CENTER		4	4	50%	8
HEALTHMARK REGIONAL HOSPITAL LAB		4	4	50%	8
AIM LABORATORIES			8	100%	8

Data in this report are provisional and subject to change.

Reporting lab	Inconclusive	Negative	Positive	Percent positive	Total
LONGLEAF DIAGNOSTIC LABORATORIES		2	6	75%	8
UNIVERSITY HOSPITAL - STONY BROOK EASTERN		8			8
LABCORP - BRANDON		4	4	50%	8
BAYCARE MEDICAL GROUP INC			8	100%	8
LEE MEMORIAL LAB GULF COAST	2		6	75%	8
LEHIGH VALLEY HOSPITAL		3	5	63%	8
NEW YORK STATE ELR - JAMES J PETERS VA MEDICAL CENTER		6	2	25%	8
SYLVESTER AT PLANTATION LABORATORY		7	1	13%	8
MICHIGAN DEPARTMENT OF COMMUNITY HEALTH		1	7	88%	8
LAKELAND REGIONAL RESPIRATORY CARE CENTER			8	100%	8
LAKE WALES MEDICAL CENTER INC			8	100%	8
BROOKWOOD BAPTIST MEDICAL CENTER		8			8
GENEUS DIAGNOSTICS			8	100%	8
FLORIDA HOSPITAL		2	6	75%	8
THE COMMONWEALTH OF MASSACHUSETTS			8	100%	8
MAINSTREET FAMILY URGENT CARE			8	100%	8
NORTH BAY HOSPITAL			8	100%	8
BAYONET POINT MEDICAL CENTER			8	100%	8
DOCTOR'S IN HOUSE LAB			8	100%	8
X-GENE MOLECULAR LABS		1	7	88%	8
CORAL GABLES HOSPITAL			8	100%	8
ABBOTT			8	100%	8
METRO KNOXVILLE HMA		7	1	13%	8
MEDEMERGE		7	1	13%	8
CHEMISYS LABORATORIES			8	100%	8
LABCORP - NAPLES		1	7	88%	8
LAB CORPORATION OF AMERICA			8	100%	8
ST. JOSEPH HOSPITAL AND HEALTH CARE INC.			8	100%	8
MEDONE URGENT CARE CENTER		2	6	75%	8
EMERALD COAST PEDIATRICS			8	100%	8
EXECUTIVE MEDICAL SERVICES		8			8
Cleveland Clinic Laboratories		4	4	50%	8
ARNOT OGDEN MEDICAL CENTER LABORATORY		8			8
WALGREENS #05398		7	1	13%	8
FLORIDA CLINICAL LAB			7	100%	7
ADVENT HEALTH LAKE WALES MEDICAL GROUP		3	4	57%	7
LABCORP-PORT ST.LUCIE		6	1	14%	7
ALACHUA			7	100%	7
FLORIDA HOSPITAL KISSIMMEE		4	3	43%	7
LEE COUNTY HEALTH DEPARTMENT		4	3	43%	7
SAMARITAN MEDICAL CENTER		7			7
EXPRESS CARE OF BELLEVIEW		7			7
WALGREENS #03413		5	2	29%	7
CARITHERS PEDIATRIC GROUP		5	2	29%	7
BOCA RATON REGIONAL HOSPITAL LAB			7	100%	7
BOCA RATON REGIONAL HOSPITAL LAB				100%	- 1

Data through Oct 3, 2020 verified as of Oct 4, 2020 at 09:25 AM

Data in this report are provisional and subject to change.

Reporting lab	Inconclusive	Negative	Positive	Percent positive	Total
WALGREENS COVID-19 TESTING		6	1	14%	7
CAPE REGIONAL MEDICAL CENTER		7			7
GULF COAST MEDICAL GROUP		2	5	71%	7
TRUE HEALTH DIAGNOSTICS		1	6	86%	7
AVANTE ST CLOUD		4	3	43%	7
BEAUMONT LABORATORY			7	100%	7
NEW YORK STATE ELR - LONG ISLAND JEWISH VALLEY STREAM		7			7
DCH REGIONAL MEDICAL CENTER LABORATORY		7			7
APPALACHIAN REGIONAL HEALTHCARE SYSTEM		7			7
SUNCOAST URGENT CARE			7	100%	7
TOTAL ACCESS URGENT CARE			7	100%	7
ASCENSION ST. VINCENT'S SOUTHSIDE			7	100%	7
FINLAY C. LABORATORY		3	4	57%	7
ADVANCED MEDICAL CENTER		6	1	14%	7
ORMOND BEACH CENTRA CARE			7	100%	7
MINUTECLINIC DIAGNOSTIC OF ILLINOIS		6	1	14%	7
CURATIVE TEXAS		4	3	43%	7
ARCHBOLD MEMORIAL HOSPITAL/LAB		3	4	57%	7
NORTHSHORE UNIVERSITY HEALTHSYSTEM EVANSTON HOSPITAL LAB			7	100%	7
BARRY UNIVERSITY STUDENT HEALTH SERVICES		6	1	14%	7
HOLY NAME MEDICAL CENTER		6	1	14%	7
LABORATORY CORPORATION OF AMER		4	3	43%	7
RICHMOND UNIVERSITY MEDICAL CENTER		6	1	14%	7
INTERMOUNTAIN CENTRAL LAB		1	6	86%	7
NO NAME		5	2	29%	7
QUE		4	3	43%	7
HEALTH CARE LABORATORY SERVICES		1	6	86%	7
LAKELAND REGIONAL HEALTH			7	100%	7
PROHEALTH			7	100%	7
PALMETTO HEALTH ALLIANCE		3	3	50%	6
DOH JACKSONVILLE CENTRAL LABORATORY		3	3	50%	6
BAYFRONT HEALTH PUNTA GORDA			6	100%	6
GENE STREET LABORATORIES, LLC		6			6
ECOLAB GROUP		2	4	67%	6
ONEIDA HEALTHCARE CENTER		6			6
VIRTUA VOORHEES HOSPITAL		4	2	33%	6
DOCTORS CLINICAL LABORATORY, INC		5	1	17%	6
BAYCARE ALLIANT HOSPITAL			6	100%	6
BAPTIST MEDICAL CENTER EAST		4	2	33%	6
COVANCE CENTRAL LABORATORY			6	100%	6
COLLIER HMA PHYSICIAN MANAGEMENT LLC		6			6
COLORADO DEPARTMENT OF PUBLIC HEALTH AND ENVIRONMENT			6	100%	6
WALGREENS #007354		5	1	17%	6
BLOUNT MEMORIAL HOSPITAL		6			6
LABCORP RARITAN		6			6
TAMIAMI LAB MILLENIUM			6	100%	6

Data in this report are provisional and subject to change.

Reporting lab	Inconclusive	Negative	Positive	Percent positive	Total
FLORIDA WOMAN CARE LABORATORY			6	100%	6
NOVANT HEALTH GOHEALTH URGENT CARE-HARRISBURG		1	5	83%	6
MINUTECLINIC DIAGNOSTIC OF RHODE ISLAND, LLC #590		6			6
HELIX DIAGNOSTICS			6	100%	6
ROCKLEDGE FAMILY HEALTH			6	100%	6
LAWTON CHILES HEALTH CENTER		1	5	83%	6
CAREWELL 301 - WARWICK			6	100%	6
LAB UNKNOW		6			6
GADSDEN REGIONAL MEDICAL CENTER		6			6
FLORIDA HEALTH CARE PLANS			6	100%	6
BAY CARE			6	100%	6
LABCORP DIAGNOSTICS-MIAMI		2	4	67%	6
DORAL URGENT CARE			6	100%	6
RIVERSIDE MEDICAL GROUP		5	1	17%	6
BAYVIEW MEDICAL		6			6
LABCORP NEW PORT RICHEY			6	100%	6
CVS/PHARMACY #10373		6			6
QUEST DIAGNOSTIC		2	4	67%	6
MAINSTREET FAMILY SELECT		1	5	83%	6
WATAUGA MEDICAL CENTER		4	2	33%	6
SHELBY BAPTIST MEDICAL CENTER		2	4	67%	6
MINUTECLINIC DIAGNOSTIC OF TEXAS, LLC #2580		6			6
NICHOLS INSTITUTE QUEST DIAGNOSTICS	1	2	3	50%	6
MI2297090CV HOLLAND-23D2189684		6			6
BETH ISRAEL DEACONESS MEDICAL CENTER			6	100%	6
CONNECTDX		2	4	67%	6
ADVENTHEALTH CENTRA CARE - SAND LAKE			6	100%	6
WALGREENS #6637		6			6
SAINT PETER'S UNIVERSITY HOSPITAL		6			6
DIACARTA INC.		6			6
DOCTORS URGENT CARE			6	100%	6
DOH - INDIAN RIVER		5	1	17%	6
UNIVERSITY HOSPITAL		4	2	33%	6
MIDMICHIGAN MEDICAL CENTER			6	100%	6
TMH PHYSICIAN PARTNERS - MONTICELLO		6			6
KORGENE LAB		1	5	83%	6
PINELLAS COUNTY JAIL			6	100%	6
ACH			6	100%	6
VA COMMUNITY CLINIC			6	100%	6
CAPITAL HEALTH PLAN LABORATORIES			6	100%	6
UM MILLER SCHOOL OF MEDICINE			6	100%	6
DOH-TAMPA BRANCH LABORATORY (MLK BLVD)		3	3	50%	6
HUNT CLUB MEDICAL		5	1	17%	6
BIOTECH			5	100%	5
NEW YORK STATE ELR - VA NEW YORK HARBOR HEALTHCARE SYSTEM		5			5
MINUTECLINIC DIAGNOSTIC OF TEXAS, LLC		5			5

Data in this report are provisional and subject to change.

Reporting lab	Inconclusive	Negative	Positive	Percent positive	Total
ROBERT WOOD JOHNSON HOSPITAL		4	1	20%	5
UPMC HEALTH SYSTEM		4	1	20%	5
MONTEFIORE ST LUKE'S CORNWALL HOSPITAL		4	1	20%	5
STATEN ISLAND UNIVERSITY HOSPITAL SEGUINE AVE		5			5
PHELPS HOSPITAL LABORATORY		5			5
AEL KNOXVILLE			5	100%	5
ST ANTHONY NORTH			5	100%	5
DARDEN WELLNESS CENTER		5			5
NEW YORK STATE ELR - BELLEVUE HOSPITAL CENTER DEPARTMENT		5			5
UAB DIV OF INFECTIOUS DISEASES LAB		5			5
CHILDREN'S HOSPITAL OF PHILADELPHIA		5			5
BROWARD COUNTY HEALTH DEPT.			5	100%	5
ASURANCE SCIENTIFIC LABORATORIES		5			5
THE VILLAGES CLINICAL LAB		4	1	20%	5
NORTHWESTERN MEMORIAL HOSPITAL			5	100%	5
CVS LA2297224CV NEW ORLEANS		5			5
WALGREENS #04834		5			5
OMNICARE PHARMACY OFTEXAS 1, LP DBA OMNICARE		5			5
ADVENTHEALTH CARROLLWOOD			5	100%	5
ADVANCED LAB		1	4	80%	5
ADVENT HEALTH CENTRE CARE		2	3	60%	5
JFK MEDICAL CENTER NORTH LAB			5	100%	5
CVS SC2297110CV CHARLSTON		5			5
CONEY ISLAND HOSPITAL		5			5
WESTMINSTER WOODS ON JULINGTON CREEK		5			5
MEYER PEDIATRICS		3	2	40%	5
MEDRITE		1	4	80%	5
MIAMI BEACH HEALTH CENTER			5	100%	5
COMMUNITY HEALTH OF SOUTH FLORIDA			5	100%	5
BIOTECH CLINICAL LABORATORIES, INC.			5	100%	5
THOMAS JEFFERSON UNIVERSITY HOSPITAL		4	1	20%	5
WADSWORTH CENTER - DAVID AXELROD INSTITUTE		5			5
CVS PHARMACY INC DBA CVS PHARMACY #10227		5			5
BioReference Laboratories, Inc			5	100%	5
STATEN ISLAND UNIVERSITY HOSPITAL		5			5
cvs			5	100%	5
VRL EUROFINS		3	2	40%	5
ETHOS LABORATORIES		5			5
FELICIDAD MEDICAL CENTER			5	100%	5
GRACE REHABILITATION CENTER OF VERO BEACH		4	1	20%	5
NEW YORK STATE ELR - ELLIS HOSPITAL LABORATORY		5			5
EMERGENCY MEDICAL CENTER			5	100%	5
ST VINCENT'S CHILTON		4	1	20%	5
DOCTOR'S IN-HOUSE LAB/COMMUNITY HEALTH CENTERS OF PINELLAS - PINELLAS P			5	100%	5
DMH STEINHATCHEE FAMILY MEDICINE		3	2	40%	5
ASCENSION ST VINCENT'S SOUTHSIDE			5	100%	5

Data through Oct 3, 2020 verified as of Oct 4, 2020 at 09:25 AM

Data in this report are provisional and subject to change.

Reporting lab	Inconclusive	Negative	Positive	Percent positive	Total
PALM RIVER COMMUNITY HEALTH CENTER		5			5
PATHGROUP LABS, LLC		4	1	20%	5
FRANCES WARDE MEDICAL LABORATORY		2	3	60%	5
WEST PACIFIC MEDICAL LABORATORY			5	100%	5
GRACE PEDIATRICS			5	100%	5
GLEN COVE HOSPITAL		5			5
XRL SXF REF LAB		5			5
WALGREENS NO 09204		5			5
ERIC C MARSHAL MD, PC DBA MINUTECLINIC		5			5
LINCOLN MEDICAL AND MENTAL HEALTH CENTER		5			5
HARMONY CLINIC		1	4	80%	5
LUXOR SCIENTIFIC LLC			5	100%	5
MANATEE PEDIATRICS			5	100%	5
MAUREEN OROURKE-FUTEY			5	100%	5
PEDIATRIC CARE CENTER- JACKSONVILLE BEACH		1	4	80%	5
NEW YORK STATE ELR - SAMARITAN HOSPITAL LABORATORY		5			5
CVS/PHARMACY #17637		5			5
UNKNOWN LAB			5	100%	5
MEDICAL CENTER AT OCEAN REEF		1	3	75%	4
GENUS DIAGNOSTICS			4	100%	4
RIVERVIEW REGIONAL MEDICAL CENTER		4			4
CORE BIO LABS		2	2	50%	4
MINUTECLINIC #4029		4			4
METHODIST MEDICAL CENTER		3	1	25%	4
WALGREENS #11293		4			4
LIFE CARE CENTER OF JACKSONVILLE			4	100%	4
TA LABCORP TAMPA			4	100%	4
INTERNATIONAL MEDICAL LABORATORY		4			4
CAPE COD HOSPITAL			4	100%	4
QUEST DIAGNOSITCS INCORPORATED		1	3	75%	4
TANNER MEDICAL CENTER EAST AL		4			4
MOLECULAR PATHOLOGY LABORATORY			4	100%	4
FISHERMEN'S HOSPITAL			4	100%	4
NEW YORK STATE ELR - MONTEFIORE MEDICAL CENTER LABORATORIES NORTH		4			4
COUNTY OF LOS ANGELES			4	100%	4
EISENHOWER ARMY MEDICAL CENTER			4	100%	4
TELEVISIT MALABAR PEDIATRICS			4	100%	4
WALGREENS #17132		4			4
NEW YORK STATE ELR - NEW YORK METHODIST HOSPITAL		4			4
COOPER HOSPITAL/UNIVERSITY MEDICAL		4			4
MD ANDERSON			4	100%	4
DTR LABS		3	1	25%	4
NAPHCARE, INC.			4	100%	4
PRECISION LABS LLC		1	3	75%	4
NEW YORK STATE ELR - COLUMBIA MEMORIAL HOSPITAL LABORATORY		4			4
LIFE CARE OF PORT SAINT LUCIE		1	3	75%	4

Data through Oct 3, 2020 verified as of Oct 4, 2020 at 09:25 AM

Data in this report are provisional and subject to change.

Reporting lab	Inconclusive	Negative	Positive	Percent positive	Total
UCLA HEALTHCARE CLINICAL LABS			4	100%	4
CAREWELL 202			4	100%	4
EXPRESS TESTING-ONE			4	100%	4
UAB		3	1	25%	4
CELAL GUROL ERBAY, MD			4	100%	4
BAPTIST HEALTH			4	100%	4
LABCORP - ORLANDO		1	3	75%	4
ADVANCED DIAGNOSTIC LABORATORY			4	100%	4
PENN MEDICINE PRINCETON MEDICAL CENTER		4			4
VA GULF COAST VETERANS HEALTH CARE SYSTEM			4	100%	4
COVENIENT CARE MEDICAL CLINIC			4	100%	4
COLORADO DEPARTMENT OF HEALTH LABORATORY SERVICES DIVISION			4	100%	4
WALGREENS #06861		4			4
IU HEALTH PATHOLOGY			4	100%	4
PEDIATRICS OF ALTAMONTE		4			4
LABCORP-CRYSTAL RIVER		1	3	75%	4
CHILDREN'S MEDICAL CENTER			4	100%	4
NEW HAMPSHIRE DEPARTMENT OF HEALTH AND HUMAN SERVICES		3	1	25%	4
COLLIER COUNTY HEALTH DEPT.		2	2	50%	4
PENNSYLVANIA DEPARTMENT OF HEALTH BUREAU OF LABORATORIES			4	100%	4
GENETIC TECHNOLOGICAL INNOVATIONS			4	100%	4
NEW YORK STATE ELR - INSTITUTE OF PATHOLOGY KINGS COUNTY		4			4
CENTRAL FLORIDA HEALTH CARE INC			4	100%	4
DAVITA LABORATORY		4			4
WALGREEN		2	2	50%	4
NEW YORK STATE ELR - NEW YORK PRESBYTERIAN-LOWER MANHATTAN		4			4
PARAMOUNT WALK-IN CLINIC		1	3	75%	4
NEW YORK STATE ELR - GLENS FALLS HOSPITAL DEPARTMENT OF PATHOLOGY		4			4
ADVENTHEALTH MEDICAL GROUP INTERNAL MEDICINE AT WINTER HAVEN		1	3	75%	4
NORTH FLORIDA PEDIATRICS JASPER			4	100%	4
QUEST DIAGNOSTICS- MELBOURNE			4	100%	4
INTERMARKET FACILITY			4	100%	4
GUTHRIE MEDICAL GROUP LABORATORIES		4			4
AURORA DIAGNOSTICS			4	100%	4
STUART REHABILITATION AND HEALTHCARE			4	100%	4
NEW YORK STATE ELR - ORANGE REGIONAL MEDICAL CENTER LABORATORY		4			4
INTERNAL MEDICINE SPECIALISTS			4	100%	4
SOUTHEASTERN REGIONAL MEDICAL CENTER			4	100%	4
NORTHERN DUTCHESS HOSPITAL LABORATORY		4			4
LAKE NONA MEDICAL SERVICES		2	2	50%	4
WOODHULL MEDICAL AND MENTAL HEALTH CTR		4			4
CVS PHARMACY, INC DBA CVS/PHARMACY #10581		4			4
ABBOTT NORTHWESTERN HOSPITAL LAB		1	3	75%	4
BAYCARE OUTREACH LABORATORY HOSPITAL			4	100%	4
PEDIATRIC HEALTH CARE ALLIANCE			4	100%	4
SONIC REFERENCE LABORATORY			4	100%	4

Data through Oct 3, 2020 verified as of Oct 4, 2020 at 09:25 AM

Data in this report are provisional and subject to change.

Reporting lab	Inconclusive	Negative	Positive	Percent positive	Total
MIAMI CANCER INSTITUTE			4	100%	4
SOUTHWESTERN REGIONAL MEDICAL CENTER - TULSA		4			4
BIO-TECH CLINICAL LABORATORIES			4	100%	4
ST JOSEPH WOMENS HOSPITAL			4	100%	4
ILLINOIS DEPT OF PUBLIC HEALTH LAB - SPRINGFIELD			4	100%	4
OKLAHOMA STATE UNIVERSITY DIAGNOSTIC LAB			4	100%	4
THE CLINIC PREMISE HEALTH			4	100%	4
GEORGE SAFRAN MD PC		4			4
DOCTOR'S IN-HOUSE LAB/COMMUNITY HEALTH CENTERS OF PINELLAS - CLEARWATE			4	100%	4
MINUTECLINIC, LLC #08366		3	1	25%	4
UNIVERSITY OF CHICAGO MEDICAL CENTER LAB			4	100%	4
MISSOURI DEPARTMENT OF HEALTH AND SENIOR SERVICES			4	100%	4
FLORIDA HOSPITAL ALTAMONTE		2	2	50%	4
QUEST DIAGNOSTIC INC TECHINICAL			4	100%	4
DELTONA HEALTH CARE			4	100%	4
EGL GENETICS DIAGNOSTICS			4	100%	4
FORT SANDERS REGIONAL LABORATORY		4			4
SONORA QUEST LABORATORIES			4	100%	4
PARAMOUNT URGENT CARE			4	100%	4
ISLAND COAST PEDIATRICS		4			4
Northwell Lab			4	100%	4
FAMILY HEALTH CENTERS OF SWF LABS		1	3	75%	4
METROPOLITAN HOSPITAL CENTER		4			4
WOODLANDS MEDICAL SPECIALISTS		3	1	25%	4
IRL MARKET LAB			4	100%	4
NOVANT HEALTH INPATIENT CARE			4	100%	4
INFECTION CONTROL/ EMPHEALTH		3	1	25%	4
MEDLOGIC, LLC		1	3	75%	4
ST CHARLES HOSPITAL LABORATORY		4			4
WALGREENS #09353		4			4
AARK LABORATORY		4			4
PARROTT MEDICAL CLINIC			4	100%	4
WILLIAM A HINTON STATE LABORATORY INSTITUTE		1	2	67%	3
NORTHERN LIGHT LABORATORY		1	2	67%	3
DELTON HEALTH CARE			3	100%	3
W. FRANK WELLS NURSING HOME			3	100%	3
DEACONESS HOSPITAL			3	100%	3
BAPTIST ER TOWN CTR			3	100%	3
VIRGINIA DIVISION OF CONSOLIDATED LABORATORIES			3	100%	3
KEY WEST URGENT CARE, INC		3			3
YOUR FAMILY WALK-IN CLINIC			3	100%	3
MERCY HEALTH—MUSKEGON		3			3
LAHEY CLINIC MEDICAL CENTER			3	100%	3
KEY WEST HEALTH AND REHAB			3	100%	3
QUEST ELR		2	1	33%	3
QUATRACOR PLLC		3			3

Data in this report are provisional and subject to change.

Reporting lab	Inconclusive	Negative	Positive	Percent positive	Total
WIREGRASS CLINIC LLC		2	1	33%	3
CPL LABS			3	100%	3
UNIVERSITY OF WASHINGTON MEDICAL CENTER			3	100%	3
PATIENTS FIRST LAKE ELLA MEDICAL CENTER		3			3
KETTERING HEALTH			3	100%	3
PATIENT FIRST - ALLENTOWN			3	100%	3
OHIO STATE UNIVERSITY MEDICAL CENTER			3	100%	3
SENTARA NORFOLK GENERAL HOSPITAL CENTRAL LAB			3	100%	3
HARBOUR ISLAND PEDIATRICS			3	100%	3
SANFORD SOUTH UNIVERSITY		3			3
VILLAGES REGIONAL HOSPITAL FREESTANDING			3	100%	3
SCIENTIFIC LABORATORY DIVISION			3	100%	3
SHORE ACRES CARE CENTER			3	100%	3
CSL PLASMA			3	100%	3
JACKSONVILLE KIDS PEDIATRICS, PLLC		3			3
CONSOLIDATED LABORATORY SERVICES			3	100%	3
PALM BEACH COUNTY HEALTH DEPARTMENT LABORATORY			3	100%	3
QUEENS HOSPITAL CENTER		3			3
THE CLINIC OF PEDIATRICS & GI MEDICINE, INC			3	100%	3
VIDANT MEDICAL CENTER			3	100%	3
ALLIANCE LABS @LRMC			3	100%	3
MAYO		1	2	67%	3
PATHLINE			3	100%	3
THOMAS LANGLEY			3	100%	3
SSM HEALTH ST LOUIS MICROBIOLOGY LABORATORY		1	2	67%	3
NOT INDICATED		1	2	67%	3
BAYCARE MEDICAL GROUP			3	100%	3
THE UNIVERSITY OF VERMONT MEDICAL CENTER		3			3
IOWA DEPARTMENT OF PUBLIC HEALTH			3	100%	3
EAST BANK HOSPITAL - UNIVERSITY OF MINNESOTA MEDICAL CENTER			3	100%	3
PRISMA HEALTH MIDLANDS			3	100%	3
LABCORP - PALM BEACH GARDENS			3	100%	3
AMERICAN FAMILY CARE- ORANGE BEACH			3	100%	3
MADISON COUNTY MEMORIAL HOSP		2	1	33%	3
TEXAS DEPARTMENT OF STATE HEALTH SERVICES		1	2	67%	3
BARONESS ERLANGER HOSPITAL		3			3
PRIMECARE OF DOTHAN-DALEVILLE CLINIC		3			3
PRACTICE MANAGEMENT OF AMERICA, INC.			3	100%	3
UNKNOWN - MI		2	1	33%	3
FLORIDA CLINICAL LABORATORY - BIOREFERENCE LABORATORIES		2	1	33%	3
BEEBE MEDICAL CENTER LABORATORY		3			3
GENEVA GENERAL HOSPITAL LABORATORY		3			3
FLORIDA HOSPITAL LAKE MARY		3			3
WEST			3	100%	3
CARENOW URGENT CARE - LAKE MARY			3	100%	3
MONTANA PUBLIC HEALTH LAB			3	100%	3

Data through Oct 3, 2020 verified as of Oct 4, 2020 at 09:25 AM

Data in this report are provisional and subject to change.

Reporting lab	Inconclusive	Negative	Positive	Percent positive	Total
HEALTH FIRST IBM-UX			3	100%	3
ILLINOIS DEPARTMENT OF PUBLIC HEALTH			3	100%	3
MADISON HEALTH AND REHAB			3	100%	3
DEPARTMENT OF PATHOLOGY ROME MEMORIAL		3			3
MARY IMOGENE BASSETT HOSPITAL COOPERSTOWN		3			3
MARSHALL MEDICAL CENTER SOUTH LAB		2	1	33%	3
JACKSON SOUTH COMMUNITY HOSPITAL LAB			3	100%	3
WALGREENS #10775		3			3
ACCESS HEALTH CARE		2	1	33%	3
MAGNOLIA PEDIATRICS			3	100%	3
OMNICARE PHARMACY OF TEXAS 1		3			3
INDIANA STATE DEPARTMENT OF HEALTH		1	2	67%	3
RASHDA ALBIBI M.D. P.A.		1	2	67%	3
NORTHERN WESTCHESTER HOSPITAL LABORATORY		3			3
FLORIDA HEALTH CARE			3	100%	3
JOHNS HOPKINS MEDICAL LABORATORIES		1	2	67%	3
BAY CARE LAB SERVICES/ST. ANTHONY'S HOSPITAL			3	100%	3
NORTH NAPLES HOSPITAL RESPIRATORY THERAPY DEPARTMENT			3	100%	3
CAPTAIN JAMES A. LOVELL FEDERAL HEALTHCARE CENTER			3	100%	3
UNC HOSPITAL/MCLENDON CLINICAL LABORATORIES			3	100%	3
NORTH PINELLAS CHILDRENS MEDICAL CENTER			3	100%	3
WAKEMED		1	2	67%	3
SIGNATURE CARE PFLUGERVILLE			3	100%	3
MARYLAND STATE DEPT OF HEALTH	2		1	33%	3
SHARP MEMORIAL HOSPITAL MICROBIOLOGY DEPT			3	100%	3
VIRACOR		2	1	33%	3
MONROE COUNTY HOSPITAL		2	1	33%	3
FLORIDA DEPARTMENT OF HEALTH IN MIAMI DADE COUNTY		2	1	33%	3
JOE DIMAGGIO CHILDREN'S HOSPITAL		1	2	67%	3
FAMILY AND INTERNAL MEDICINE AT AVALON PARK		3			3
NORTH BROWARD HOSPITAL DISTRICT HEALTHCARE FOR THE HOMELESS			3	100%	3
ALABAMA DEPARTMENT OF PUBLIC HEALTH		1	2	67%	3
MONTEFIORE NYACK HOSPITAL AFFILIATED LABORATORY		3			3
WALGREENS #5317		3			3
SOUTHEASTERN LABORATORY			3	100%	3
LABCORP PHOENIX		1	2	67%	3
ADVENTHEALTH CENTRA CARE - KID'S CARE			3	100%	3
CALHOUN LIBERTY HOSPITAL			3	100%	3
VA OUTPATIENT			3	100%	3
ALACHUA COUNTY HEALTH DEPARTMENT			3	100%	3
JACKSON CLINIC PA,THE			3	100%	3
LABCORP - LEESBURG			3	100%	3
ADVENTHEALTH CENTRA CARE UNIVERSITY			3	100%	3
ENGLEWOOD HOSPITAL AND MEDICAL CENTER			3	100%	3
NEW YORK STATE ELR - FLUSHING HOSPITAL MEDICAL CENTER		2	1	33%	3
WALGREENS #19348		3			3

Data through Oct 3, 2020 verified as of Oct 4, 2020 at 09:25 AM

Data in this report are provisional and subject to change.

Reporting lab	Inconclusive	Negative	Positive	Percent positive	Total
AFC URGENT CARE ST. PETERSBURG			3	100%	3
WESLEY CHAPEL INTERNAL MEDICINE AND PEDIATRICS			3	100%	3
DACH MAIN LAB			3	100%	3
PALMS WEST HOSPITAL			3	100%	3
MINUTECLINIC DIAGNOSTIC OF KANSAS, PA #8543		3			3
MIAMI BEACH COMM HLT CTR - NORTH			3	100%	3
MINUTECLINIC DIAGNOSTIC OF TEXAS		3			3
MPG JACKSONVILLE ATLANTIC BLVD		1	2	67%	3
MONTANA DEPARTMENT OF PUBLIC HEALTH & HUMAN SERVICES			3	100%	3
WEDGEWOOD HEALTHCARE CENTER			3	100%	3
ST LUKES HOSPITAL LABORATORY		2	1	33%	3
PUBLIC HEALTH LAB		3			3
WALGREENS #06428		3			3
TIMBER RIDGE LABORATORY			3	100%	3
OHIO DEPARTMENT OF HEALTH LABORATORY		2			2
NOVANT HEALTH PRESBYTERIAN		1	1	50%	2
SJH			2	100%	2
FEDERAL CORRECTIONAL INSTITUTION MARIANNA			2	100%	2
ST PETERSBURG PEDIATRICS-EAST BAY			2	100%	2
State Lab Unspecifd			2	100%	2
ORANGE COUNTY HEALTH DEPT			2	100%	2
VILLA HEALTH & REHAB			2	100%	2
ROANE MEDICAL CENTER		1	1	50%	2
SANFORD REGIONAL HOSPITAL WORTHINGTON		2			2
EMORY UNIVERSITY HOSPITAL			2	100%	2
WALGREENS # 05818		2			2
PRORENATA LABS			2	100%	2
ST JOSEPHS CHILDRENS HOSPITAL OUTREACH			2	100%	2
PRECISION DIAGNOSTICS INC - NJ		2			2
QUEST DIAGNOSTICS-OCALA-SW HIGHWAY 200		2			2
RUSH UNIVERSITY MEDICAL CENTER LABORATORY			2	100%	2
SOUTHEAST GEORGIA HEALTH SYSTEM			2	100%	2
SOFTLAB			2	100%	2
NATURE COAST REGIONAL MEDICAL CENTER			2	100%	2
JERSEY SHORE MEDICAL CENTER		2			2
SUMNER REGIONAL MEDICAL CENTER		2			2
PIEDMONT HOSPITAL LAB			2	100%	2
SPECIALTY LABORATORIES			2	100%	2
ORCHID COVE			2	100%	2
JOHNNIE RUTH CLARKE LAB			2	100%	2
JOHNSON CITY MEDICAL CENTER		1	1	50%	2
SOUTH DAKOTA DEPARTMENT OF HEALTH		2			2
OSWEGO HOSPITAL LABORATORY		2			2
QUEST DIAGNOSTICS-OCALA-SE 3RD		2			2
SOUTHERN OCEAN MEDICAL CENTER		2			2
CARL R DARNALL ARMY MEDICAL CENTER			2	100%	2

Data through Oct 3, 2020 verified as of Oct 4, 2020 at 09:25 AM

Data in this report are provisional and subject to change.

Reporting lab	Inconclusive	Negative	Positive	Percent positive	Total
LAB CORP PHOENIX			2	100%	2
SPRINGS MEDICAL LAB		1	1	50%	2
AMMON ANALYTICAL LABORATORIES		2			2
PINELLAS POINT NURSING AND REHAB			2	100%	2
FIRST CARE - MIDDLESBORO			2	100%	2
UNIVERSITY OF AL STUDENT HEALTH CENTER			2	100%	2
OMNI			2	100%	2
NEBRASKA MEDICAL CENTER			2	100%	2
YORK HOSPITAL - LABORATORY			2	100%	2
NORTHPORT MEDICAL CENTER LAB		2			2
NEW YORK STATE DEPARTMENT OF HEALTH		1	1	50%	2
SCHOOL OF PHARMACY AND PHARMACEUTICAL		2			2
RHEA MEDICAL CENTER		2			2
NEW YORK STATE ELR - AUBURN COMMUNITY HOSPITAL		2			2
SPARROW CENTRAL LAB			2	100%	2
CENTRA CARE WINTER HAVEN		1	1	50%	2
ALTRU DIAGNOSTICS INC			2	100%	2
Cleveland Clinic Weston			2	100%	2
JOHN D. ARCHBOLD MEM. HOSPITAL			2	100%	2
RAINY LAKE MEDICAL CENTER			2	100%	2
RAINBOW PEDIATRIC CENTER			2	100%	2
GROVES CENTER			2	100%	2
SPRING HILL REGIONAL HOSPITAL			2	100%	2
IN & OUT URGENT CARE METAIRIE			2	100%	2
UNIVERSITY OF MARYLAND MEDICAL CENTER			2	100%	2
TMH EC NORTHEAST LABORATORY			2	100%	2
SARASOTA MEMORIAL MEDICAL URGENT CARE CENTER			2	100%	2
MID FLORIDA CLINICAL LABORATORY		1	1	50%	2
SOUTHEASTERN PEDIATRIC ASSOCIATES			2	100%	2
SCDHEC BUREAU OF LABORATORIES			2	100%	2
MAKO MEDICAL			2	100%	2
UF HEALTH FAMILY MEDICINE-KERNAN SQUARE			2	100%	2
THE MINIER URGENT CARE		1	1	50%	2
MEDICAL CENTER ENTERPRISE			2	100%	2
SIGNATURE CARE MONTROSE		1	1	50%	2
FAMILY MEDICINE AT WATERMAN		2			2
TRICORE REFERENCE LABORATORY		1	1	50%	2
LABORATORY CORPORTATION OF AMERICA		1	1	50%	2
ONSLOW MEMORIAL HOSPITAL LABORATORY		2			2
MEDICAL CENTER LABORATORY			2	100%	2
RDV SPORTSPLEX PEDIATRICS		1	1	50%	2
LAKESIDE OAKS			2	100%	2
LAKEWOOD RANCH ER 24/7			2	100%	2
MADISON COUNTY HEALTH DEPARTMENT		2			2
ADVANCED MEDICAL CARE			2	100%	2
TREASURE COAST COMMUNITY HEALTH			2	100%	2

Data through Oct 3, 2020 verified as of Oct 4, 2020 at 09:25 AM

Data in this report are provisional and subject to change.

Reporting lab	Inconclusive	Negative	Positive	Percent positive	Total
NORTHEAST ALABAMA REGIONAL MEDICAL CENTER		1	1	50%	2
WHOLE CHILD PEDIATRICS			2	100%	2
STEWARD ST ELIZABETH MEDICAL CENTER			2	100%	2
MAILBOX DIAGNOSTICS		1	1	50%	2
CGH MEDICAL CENTER			2	100%	2
ROHR HOME		2			2
BAPTIST HEALTH MEDICAL CENTER			2	100%	2
RIVERVIEW MEDICAL CLINIC		2			2
NEW YORK STATE ELR - CENTREX CLINICAL LABS INC		2			2
BRITO MEDICAL CENTER			2	100%	2
ARNOLD PALMER HOSPITAL LABORATORY			2	100%	2
ATLANTIC CONSOLIDATED LABORATORY		2			2
NEW YORK STATE ELR - CHAMPLAIN VALLEY PHYSICIANS HOSPITAL		2			2
ADVENTHEALTH FAMILY MEDICINE AT TUSKAWILLA		2			2
FLORIDA MEDICAL SPECIALISTS		2			2
ST LUKES HOSPITAL			2	100%	2
LABCORP - JACKSONVILLE			2	100%	2
FLORIDA HOSPITAL WINTER GARDEN		1	1	50%	2
NEW YORK STATE ELR - ERIE COUNTY PUBLIC HEALTH CLINICAL		2			2
SCIENTIA DIAGNOSTICS			2	100%	2
FCHC (OB)-DARWIN SQUARE CTR.			2	100%	2
UT SOUTHWESTERN MEDICAL CENTER			2	100%	2
ARCADIA HEALTH AND REHABILITATION CENTER		2			2
WALGREENS #4705		2			2
ALVERNO CLINICAL LABORATORIES			2	100%	2
APOLLO SURGERY CENTER			2	100%	2
UT MEMPHIS UNIVERSITY HEALTH SERVICES			2	100%	2
MOUNT SINAI HOSPITAL LABORATORY		1	1	50%	2
LOWELL GENERAL HOSPITAL			2	100%	2
CELERION			2	100%	2
PTC LABORATORIES			2	100%	2
SIMED LABORATORY		1	1	50%	2
UNIVERSITY OF KANSAS MEDICAL CENTER			2	100%	2
PREMIER LABORATORY SERVICES, LLC			2	100%	2
WALGREENS #03136		2			2
CONEMAUGH MEMORIAL MEDICAL CENTER		2			2
COMPUNET CLINICAL LAB			2	100%	2
NATIONAL JEWISH HEALTH			2	100%	2
WALGREEN EASTERN CO, INC		2			2
NLC LABS			2	100%	2
NORTH DAKOTA DEPT OF HEALTH MICROBIOLOGY			2	100%	2
COASTAL MEDICAL LAB			2	100%	2
TRINITAS REGIONAL MEDICAL CENTER		1	1	50%	2
WALGREENS # 03852		2			2
GEISINGER MEDICAL CENTER		2			2
WYOMING COUNTY COMMUNITY HOSPITAL LABORATORY		2			2

Data through Oct 3, 2020 verified as of Oct 4, 2020 at 09:25 AM

Data in this report are provisional and subject to change.

Reporting lab	Inconclusive	Negative	Positive	Percent positive	Total
VA HOSPITAL			2	100%	2
URGENT CARE WEST CLINIC			2	100%	2
MARSHFIELD LABORATORIES			2	100%	2
CARE FAST MURABELLA			2	100%	2
CAREWELL URGENT CARE			2	100%	2
FLORIDA MEDICAL CLINIC PA		2			2
DYNACARE LABORATORIES			2	100%	2
BIRMINGHAM VAMC		1	1	50%	2
UNIVERSITY HOSPITAL OF BROOKLYN		2			2
UC CORAL GABLES			2	100%	2
DEKALB MEDICAL CENTER LABORATORY			2	100%	2
NORTH SHORE HEMATOLOGY-ONCOLOGY ASSOCIATES, PC		2			2
ADVENTHEALTH CENTRA CARE - SOUTH ORANGE		1	1	50%	2
ISLAND COAST PEDIATRICS IN-HOUSE LAB		2			2
VETERANS OUTPATIENT CLINIC			2	100%	2
UNIVERSITY LAB			2	100%	2
NORTHWELL HEALTH			2	100%	2
LABCORP - DAYTONA BEACH			2	100%	2
ALLIANCE FOR MULTISPECIALTY RESEARCH		2			2
PALOS COMMUNITY HOSPTAL LABORATORY			2	100%	2
UNIVERSITY OF MICHIGAN		2			2
PEACEHEALTH LABORATORIES		1	1	50%	2
ERIE COUNTY MEDICAL CTR CLINICAL LABS		2			2
MEMORIAL SLOAN KETTERING CANCER CENTER		1	1	50%	2
JRS LABORATORY			2	100%	2
GALEN BAYLOR EXTENSION		2			2
ACL LABORATORIES INDUSTRIAL TOXICOLOGY			2	100%	2
LEGACY LABORATORY SERVICES			2	100%	2
WALGREENS #02862		2			2
LABCORP SOUTH CHARLESTON			2	100%	2
CROSSROADS			2	100%	2
WALGREENS #07388		2			2
WALGREENS #04417		2			2
VISITING PHYSICIANS ASSOCIATIONS		2			2
WEST KENDALL HOSPITAL			2	100%	2
LEEESBURG REGIONAL MEDICAL CENTER		1	1	50%	2
ADVANCED URGENT CARE LLC			2	100%	2
VIGILINT HEALTHCARE		1	1	50%	2
LABCORP - OHIO			2	100%	2
ADVANCED URGENT CARE CENTER OF THE UPPER KEYS			2	100%	2
FAST TRACK URGENT CARE CENTER - DOWNTOWN			2	100%	2
SANFORD MOBILE LAB PGA TOUR		2			2
WALGREENS #02798		2			2
LABCORP - STUART		1	1	50%	2
HEALTH NETWORK LABORATORIES		1	1	50%	2
MEDRITE URGENT CARE			2	100%	2

Data through Oct 3, 2020 verified as of Oct 4, 2020 at 09:25 AM

Data in this report are provisional and subject to change.

Reporting lab	Inconclusive	Negative	Positive	Percent positive	Total
VERMONT DEPARTMENT OF HEALTH LABORATORY		1	1	50%	2
PREMIER MEDICAL LABORATORY			2	100%	2
MEDLABS DIAGNOSTICS		2			2
PUBLIC HEALTH LABORATORY	1		1	50%	2
PINELLAS PARK HEALTH CENTER - PINELLAS CHD			2	100%	2
VICAR'S LANDING NURSING HOME		2			2
PHYSICIANS IMMEDIATE CARE AURORA			2	100%	2
INTERNAL MEDICINE ASSOCIATES-DUNELLON			2	100%	2
COMMONWEALTH OF MASSACHUSETTS			2	100%	2
SHANDS AT LAKE SHORE LAB			2	100%	2
HOME ACCESS HEALTH			2	100%	2
AZALEA HEALTH		1	1	50%	2
ROCKEFELLER UNIVERSITY CLINICAL GENOMICS LABORATOR		2			2
GANDY CROSSING CARE CENTER			2	100%	2
MID-HUDSON VALLEY DIVISION OF WESTCHESTER MEDICAL		2			2
MEDSTAR HARBOR HOSPITAL			2	100%	2
MEMORIAL HERMANN CONSOLIDATED LABORATORY SERVICES			2	100%	2
GREENVILLE MEMORIAL HOSPITAL LAB			2	100%	2
TALLAHASSEE MEMORIAL HEALTHCARE FAMILY MED RESIDENCY			2	100%	2
TUFTS MEDICAL CENTER			2	100%	2
MINUTE CLINIC, LLC DBA MINUTECLINIC #4505		2			2
SYLVAN NURSING			2	100%	2
PHYSICIANS LABORATORY SERVICES			2	100%	2
JACKSON LABORATORY OF GENOMIC MEDICINE		2			2
NATIONWIDE LABORATORY SERVICES		1	1	50%	2
CENTRA CARE WINTER PARK		1	1	50%	2
MINUTECLINIC DIAGNOSTIC OF VIRGINIA, LLC #10454		2			2
MINUTECLINIC DIAGNOSTIC OF PENNSYLVANIA, LLD #1545		2			2
AMERICAN MEDICAL LABORATORIES			2	100%	2
GENETIC ASSAYS INC			2	100%	2
DAIRY ROAD URGENT CARE			2	100%	2
LIFE CARE CENTER OF OCALA		2			2
FLORIDA CLINICAL LABORATORY INC			2	100%	2
FINLAY		1	1	50%	2
NEW YORK STATE ELR - MERCY MEDICAL CENTER		2			2
ABSOLUTE HEALTH INTERNAL MED & PEDIATRICS		2			2
LEXINGTON MEDICAL CENTER			2	100%	2
CORTLAND REGIONAL MEDICAL CENTER		2			2
MADWAR		1	1	50%	2
GEORGIA DEPARTMENT OF PUBLIC HEALTH			2	100%	2
CARE 365			2	100%	2
SUNCOAST BLOOD BANK			2	100%	2
MEMORIAL HEALTH CARE SYSTEMS			2	100%	2
MUNSON MEDICAL CENTER			2	100%	2
ST. JOSEPH REGIONAL MEDICAL CENTER			2	100%	2
MINUTECLINIC DIAGNOSTIC		1	1	50%	2

Data through Oct 3, 2020 verified as of Oct 4, 2020 at 09:25 AM

Data in this report are provisional and subject to change.

Reporting lab	Inconclusive	Negative	Positive	Percent positive	Total
VIRTUA MEMORIAL HOSPITAL BURLINGTON COUNTY			2	100%	2
CENTRA CARE DR. PHILLIPS			2	100%	2
BIOHEALTH MEDICAL LAB INC			2	100%	2
CUMBERLAND MEDICAL CENTER INC		2			2
TUSKAWILLA NURSING AND REHAB CENTER		1	1	50%	2
UK HEALTHCARE			2	100%	2
AFTER HOURS PEDIATRICS			2	100%	2
RAPID CITY RUGENT CARE			2	100%	2
BFT LAB			2	100%	2
ADVENTHEALTH CENTRA CARE- SANDLAKE		2			2
NOT GIVEN		1	1	50%	2
RAINBOW PEDIATRICS			2	100%	2
NOVADX		2			2
BAYLOR ESOTERIC AND MOLECULAR LAB			2	100%	2
PRECISION DIAGNOSTIC INC		2			2
TEXAS MEDCLINIC			2	100%	2
URGENT CARE NEW SMYRNA BEACH			2	100%	2
TITUSVILLE FAMILY PRACTICE			2	100%	2
HARTFORD HOSPITAL ANCILLARY LAB		1	1	50%	2
OKLAHOMA STATE DEPARTMENT OF HEALTH-PUBLIC HEALTH LABORATORY			2	100%	2
CLERMONT ADVENTHEALTH CENTRA CARE			2	100%	2
VIBRANT AMERICA		1			1
WINTER PARK CARE AND REHABILITATION			1	100%	1
ADVENTIST HINSDALE HOSPITAL LABORATORY			1	100%	1
WESTON COUNTY HEALTH SERVICES			1	100%	1
CATHEDRAL GERONTOLOGY CENTER DBA CATHEDRAL CARES			1	100%	1
YUMA REGIONAL MEDICAL CENTER			1	100%	1
WALKIN MEDICAL URGENT CARE, NEW CITY			1	100%	1
WESTOX LABS		1			1
UNIVERSITY OF BALTIMORE WASHINGTON MEDICAL CENTER			1	100%	1
WELLINGTON WEST 100176			1	100%	1
WALGREENS #10125		1			1
VIRGINIA DEPT OF HEALTH OFFICE OF EPIDEMIOLOGY			1	100%	1
WASHINGTON STATE DEPARTMENT OF HEALTH PUBLIC HEALTH LABORATORIES			1	100%	1
WILDLIGHT LAB			1	100%	1
WARD MEMORIAL HOSPITAL		1			1
UW MEDICINE VIROLOGY LAB			1	100%	1
VA OUT PATIENT CENTER			1	100%	1
Viracor Eurofins			1	100%	1
WALGREENS #03234		1			1
UNIVERSITY OF MISSOURI HEALTHCARE			1	100%	1
WALGREENS #05711		1			1
COASTAL INTERNAL MEDICINE		1			1
US LABORATORIES			1	100%	1
CAREWELL 203			1	100%	1
CLIFTON-FINE HOSPITAL LABORATORY		1			1

Data through Oct 3, 2020 verified as of Oct 4, 2020 at 09:25 AM

Data in this report are provisional and subject to change.

Reporting lab	Inconclusive	Negative	Positive	Percent positive	Total
USF PHYSICIANS GROUP			1	100%	1
CHARLOTTE CHD PORT CHARLOTTE		1			1
TMH CANCER CENTER LABORATORY			1	100%	1
VALLEY HOSPITAL MEDICAL CENTER		1			1
VISTA DEL SOL MED ASSOC		1			1
CONSULATE HEALTH CARE – LAKE MARY			1	100%	1
SUNRISE DIAGNOSTIC LABORATORY			1	100%	1
COMPREHENSIVE CHILDCARE			1	100%	1
ST CATHERINE HOSPITAL LABORATORY			1	100%	1
WALGREENS #06961		1			1
STARR COUNTY MEMORIAL HOSPITAL			1	100%	1
TAMPA GENERAL MEDICAL GROUP LABORATORY HEALTHPARK			1	100%	1
UNITED HEALTHCARE			1	100%	1
ACCESSLAB		1			1
UNIVERSITY HOSPITALS OF CLEVELAND			1	100%	1
TAYLOR CARE CENTER			1	100%	1
THOMAS HOSPITAL			1	100%	1
CLAYMED OF NORTH FLORIDA			1	100%	1
SCIENCE CARE			1	100%	1
WALGREENS #10275		1			1
WALGREENS #07636		1			1
UT AUSTIN UNIVERSITY HEALTH SERVICES			1	100%	1
VA GREATER LOS ANGELES HEALTH CARE SYSTEM			1	100%	1
ADVANCED URGENT CARE OF MARATHON			1	100%	1
SKIPPACK MEDICAL LAB			1	100%	1
SPECIALTY DRUG TESTING			1	100%	1
WEST COAST CLINICAL LABS INC			1	100%	1
SPINE & PAIN CONSULTANT PLLC		1			1
SMITH NORTHVIEW HOSPITAL LAB			1	100%	1
COOPER CLINIC			1	100%	1
WEST VIRGINIA UNIVERSITY HOSPITALS			1	100%	1
UNIVERSITY OF FLORIDA LAB-OUTPATIENT			1	100%	1
CAREWELL JW - WORCESTER LNC			1	100%	1
PINELLAS CHD - CLEARWATER			1	100%	1
SPECTRUM ADVANCED TECHNOLOGY LABORATORY			1	100%	1
WYOMING PUBLIC HEALTH LAB			1	100%	1
ST MARY'S OF SAGINAW		1			1
APS-SUMMIT CARE PHARMACY, LLC DBA OMNICARE		1			1
ARCPOINT LABS		1			1
REFERENCE LABORATORY			1	100%	1
BELLIN HEALTH LAB			1	100%	1
RIVERSIDE METHODIST HOSPITAL LAB			1	100%	1
QUEST DIAGNOSTICS INC		1			1
BRANDON REGIONAL EMERGENCY CTR			1	100%	1
BEAUMONT REFERENCE LABORATORY			1	100%	1
UTMB PATHOLOGY CLINICAL SERVICES LABORATORY			1	100%	1

Data through Oct 3, 2020 verified as of Oct 4, 2020 at 09:25 AM

Data in this report are provisional and subject to change.

Reporting lab	Inconclusive	Negative	Positive	Percent positive	Total
CHRISTIANA HOSPITAL		1			1
VAULT HEALTH			1	100%	1
UNIVERSITY OF MISSOURI HEALTH CARE			1	100%	1
UPSON REGIONAL MEDICAL CENTER			1	100%	1
UNIVERSITY OF MARYLAND PATHOLOGY ASSOCIATES			1	100%	1
UF STUDENT HEALTH CARED CENTER			1	100%	1
SURETOX LABORATORY LLC			1	100%	1
STEPHENS COUNTY HOSPITAL			1	100%	1
CAROMONT HEALTH			1	100%	1
VAULT MEDICAL SERVICES			1	100%	1
WALGREENS # 7308		1			1
SYNERGENE LABORATORY			1	100%	1
SUNY AT STONY BROOK			1	100%	1
BASCOM PALMER-MICRO LAB			1	100%	1
BARBARA O'REILLY MD PA		1			1
PLANT CITY PEDIATRICS		1			1
SYNAPSE ANALYTICAL LABS		1			1
PORT ORANGE NURSING & REHAB			1	100%	1
ATHENS LIMESTONE HOSPITAL		1			1
APOLLO HEALTH & REHABILITATION			1	100%	1
SANFORD PGA CH BUFFALO RIDGE SPRINGS		1			1
SELF REGIONAL HEALTHCARE			1	100%	1
ST. LUKE'S HOSPITAL - BETHLEHEM CAMPUS		1			1
ST. LUCIE COUNTY HEALTH DEPARTMENT		1			1
AUGUSTA HEALTH CLINICAL LABORATORY			1	100%	1
WALGREENS #05362		1			1
WELLNOW URGENT CARE-OSWEGO			1	100%	1
WILMINGTON VA MEDICAL CENTER			1	100%	1
VITAE DIAGNOSTICS			1	100%	1
UNITED LABORATORY SERVICES CORP			1	100%	1
WALGREENS # 19866		1			1
AFFILIATED LABORATORIES INC			1	100%	1
BEAUFORT MEMORIAL			1	100%	1
ALLIANCE LABORATORY SERVICES			1	100%	1
THYROID SPECIALTY LABORATORY			1	100%	1
ONPOINT URGENT CARE			1	100%	1
BEAUMONT HOSPITAL, GROSSE POINTE			1	100%	1
ORMC-ARDEN/EOI			1	100%	1
SOUTHWEST FLORIDA DIVISION LAB			1	100%	1
RIVER GARDEN HEBREW HOME FOR THE AGED			1	100%	1
THE WOLFF CENTER FOR CHILD & ADOLESCENT HEALTH			1	100%	1
POUDRE VALLEY HOSPITAL			1	100%	1
PROFESSIONAL HEALTH EXAMINERS			1	100%	1
TAMPA		1			1
TENNOVA HEALTHCARE - CLEVELAND			1	100%	1
CHILDRENS MEDICAL CENTER			1	100%	1

Data in this report are provisional and subject to change.

Reporting lab	Inconclusive	Negative	Positive	Percent positive	Total
UMASS MEMORIAL MEDICAL CENTER, INC		1			1
ADVENT HEALTH PRIMARY CARE AT OWASA			1	100%	1
PARKWAY REGIONAL MEDICAL CENTER LAB			1	100%	1
PORT SAINT JOHN FAMILY PRACTICE			1	100%	1
TIMPANOGOS REGIONAL HOSPITAL			1	100%	1
COLOR GENOMICS, INC.			1	100%	1
SCRIPPS CLINIC MEDICAL			1	100%	1
SARKIS CLINICAL TRIALS			1	100%	1
SAINT JOSEPHS HOSPITAL OF ATLANTA			1	100%	1
SPARTANBURG REGIONAL MEDICAL CENTER			1	100%	1
BARDMOOR LABORATORY			1	100%	1
SIGNATURE CARE MIDLAND			1	100%	1
SACRED HEART MEDICAL GROUP			1	100%	1
BRANDON OUTREACH CLINIC			1	100%	1
BROOKSVILLE REGIONAL HOSPITAL			1	100%	1
QUALITY LAB			1	100%	1
REGIONAL MEDICAL CENTER BAYONET POINT			1	100%	1
STANLY REGIONAL MEDICAL CENTER			1	100%	1
BOSTON MEDICAL CENTER			1	100%	1
HILTON HEAD HOSPITAL/INPATIENT			1	100%	1
HEALTHY STEPS PEDIATRICS			1	100%	1
LABCORP - HOLLYWOOD			1	100%	1
ISLAND DOCTORS DAYTONA			1	100%	1
HYDE PARK MEDICAL CENTER		1			1
HOUSTON HEALTH DEPARTMENT - BUREAU OF LABORATORY SERVICES			1	100%	1
GEORGETOWN URGENT CARE			1	100%	1
GEORGE WASHINGTON UNIVERSITY HOSPITAL			1	100%	1
FLORIDA KEYS PED AND ADOLES CTR			1	100%	1
HARDIN MEMORIAL HOSPITAL - HEARTLAND PATHOLOGY CONSULTANTS			1	100%	1
LABCORP LAFAYETTE		1			1
LABCORP SEATTLE			1	100%	1
MARYLAND DEPARTMENT OF HEALTH AND MENTAL HYGIENE-LABORATORIES			1	100%	1
LIBERTY HEALTH CENTER			1	100%	1
HACKENSACK UNIVERSITY MEDICAL CENTER		1			1
MICHIGAN HEALTH CLINIC LABORATORIES		1			1
MEDICAL CLINIC OF HOUSTON			1	100%	1
MEDCOMP SCIENCES, LLC			1	100%	1
ILLINOIS DEPT OF PUBLIC HEALTH LABS			1	100%	1
JACKSON MADISON CO. GEN. HOSPITAL			1	100%	1
INSPIRIT SENIOR LIVING			1	100%	1
LAKEVIEW REGIONAL HOSPITAL			1	100%	1
LABCORP KANSAS CITY			1	100%	1
HORIZON MEDICAL CENTER			1	100%	1
MERCYONE DES MOINES MEDICAL CENTER			1	100%	1
MERITUS MEDICAL CENTER			1	100%	1
GLOBAL CENTRAL LABS AT PPD		1			1

Data through Oct 3, 2020 verified as of Oct 4, 2020 at 09:25 AM

Data in this report are provisional and subject to change.

Reporting lab	Inconclusive	Negative	Positive	Percent positive	Total
MERCY - NORTH IOWA			1	100%	1
HILLVIEW LABORATORY			1	100%	1
HERNANDO COUNTY HEALTH DEPT			1	100%	1
MONMOUTH MEDICALC ENTER		1			1
NEIGHBORCARE PHARMACY SERVICES		1			1
FLORIDA COMMUNITY HEALTH CENTERS, INC.			1	100%	1
MILFORD REGIONAL HOSPITAL			1	100%	1
MISSOURI DEPARTMENT OF HEALTH AND SENIOR SERVICES - STATE PH LAB		1			1
MIZELL MEMORIAL HOSPITAL			1	100%	1
MAIMONIDES MEDICAL CENTER		1			1
LAWRENCE GENERAL HOSPITAL			1	100%	1
LARGO MEDICAL CENTER INDIAN ROCKS			1	100%	1
LIFELINK TRANSPLANT INSTITUTE LAB			1	100%	1
LOUNDY		1			1
LUCID DIAGNOSTICS LABS			1	100%	1
MDS PHARMA SERVICES		1			1
MEDICAL CENTER OF CENTRAL GEORGIA			1	100%	1
MEMORIAL HEALTH UNIVERSITY MEDICAL CENTER			1	100%	1
MARINA DEL REY HOSPITAL LAB			1	100%	1
MARYLAND DEPARTMENT OF HEALTH AND MENTAL HYGIENE			1	100%	1
MD NOW URGENT CARE CENTER INC.			1	100%	1
MINUTE CLINIC DIAGNOSTIC OF VIRGINIA		1			1
CAREWELL URGENT CARE FITCHBURG			1	100%	1
NEW GEN LABS			1	100%	1
NDX-CORE LAB			1	100%	1
NORTON HEALTHCARE			1	100%	1
BLUEWATER TOXICOLOGY			1	100%	1
BMC/JACSONVILLE		1			1
CLEVELAND CLINIC OHIO LABORATORIES			1	100%	1
MERITER LABORATORIES			1	100%	1
MERCY MEDICAL CENTER			1	100%	1
CHILDREN'S HEALTHCARE OF ATLANTA/EGLESTON		1			1
CHP COVID-19 (TX)			1	100%	1
MISSION HOSPITAL			1	100%	1
ASCENSION ST. MICHAEL'S HOSPITAL LAB			1	100%	1
FREEPORT ER DOX URGENT CARE		1			1
BABTIST HOSPITAL			1	100%	1
GREENTREE MEDICAL CENTER			1	100%	1
GOLDING-GRANADO MEDICAL ASSOCIATES		1			1
ANGEL KIDS PEDIATRICS- NORMANDY LOCATION		1			1
BERKSHIRE MEDICAL CENTER			1	100%	1
EDGAR PRICE FAMILY & CHILDREN HEALTHCARE CENTER			1	100%	1
OCALA FAMILY MEDICAL CENTER		1			1
FLORIDA EPIDEMIOLOGY PROGRAM			1	100%	1
FHCP-ORANGE CITY			1	100%	1
BAYSTATE MEDICAL CENTER			1	100%	1

Data through Oct 3, 2020 verified as of Oct 4, 2020 at 09:25 AM

Data in this report are provisional and subject to change.

Reporting lab	Inconclusive	Negative	Positive	Percent positive	Total
FALMOUTH BY THE SEA			1	100%	1
OHIO CVS STORES, LLC DBA		1			1
FAMILY CARE PARTNERS			1	100%	1
DUKE HEALTH REGIONAL HOSPITAL			1	100%	1
ELITE CARE			1	100%	1
OXY-GENLAB			1	100%	1
NAVAL MEDICAL CENTER			1	100%	1
MOSAIC MEDICAL CENTER MARYVILLE			1	100%	1
MINUTECLINIC DIAGNOSTICS MEDICAL GROUP		1			1
FHMG FLORIDA HOSPITAL MEDICAL GROUP		1			1
NEW YORK STATE ELR - ST BARNABAS HOSPITAL		1			1
FIRST CHOICE MEDICAL PC			1	100%	1
CULVER CITY URGENT CARE			1	100%	1
MARIANNA HEALTH AND REHAB		1			1
CVS UT2297068CV SALT LAKE CITY		1			1
CRESTVIEW REHABILITATION CENTER			1	100%	1
MERCY HEALTH LAB			1	100%	1
CRUC CMCH-COVID-19		1			1
DHEC - S.C PUBLIC HEALTH LAB			1	100%	1
QUEST DIAGNOSTICS-WEST HILLS		1			1
QUEST DIAGNOSTICS MASSACHUSETTS LLC		1			1
DE TAR HOSPITAL			1	100%	1
MACCLENNY NURSING AND REHAB			1	100%	1
LONG ISLAND JEWISH FOREST HILLS HOSPITAL		1			1
FAIRVIEW SOUTHDALE			1	100%	1
JEFFERSON COUNTY HEALTH DEPARTMENT-MONTICELLO		1			1
IGENEX INC		1			1
KENTUCKY CABINET FOR HEALTH AND FAMILY SERVICES			1	100%	1
LabCorp L#09258090 M#09258105			1	100%	1
LABCORP - SARASOTA		1			1
JEFFERSON WASHINGTON TOWNSHIP HOSPITAL		1			1
GIFFORD MEMORIAL HOSPITAL		1			1
DUKE UNIVERSITY POINT OF CARE TESTING PROGRAM			1	100%	1
ECLRS			1	100%	1
KETTERING MEDICAL CENTER			1	100%	1
KEY WEST BRANCH MEDICAL CLINIC			1	100%	1
KINGS BAY PEDIATRICS LLC			1	100%	1
HENNEPIN COUNTY MEDICAL CENTER (HCMC)			1	100%	1
MEDSTAR HEALTH URGENT CARE			1	100%	1
MEDONE URGENT CARE			1	100%	1
GWINNETT MEDICAL CENTER			1	100%	1
MORTON PLANT			1	100%	1
HANCOCK REGIONAL HOSPITAL		1			1
MARION COUNTY HEALTH DEPARTMENT			1	100%	1
LAKE LURE HEALTH CENTER			1	100%	1
LAFAYETTE NURSING AND REHAB			1	100%	1

Data through Oct 3, 2020 verified as of Oct 4, 2020 at 09:25 AM

Data in this report are provisional and subject to change.

Reporting lab	Inconclusive	Negative	Positive	Percent positive	Total
HOLYOKE MEDICAL CENTER			1	100%	1
MC DIAGNOSTIC OF CONNECTICUT PC #459		1			1
INNOVATIVE HEALTH DIAGNOSTIC OF CALIFORNIA			1	100%	1
LABORTORY COPRORATION OF AMERICA			1	100%	1
LABCORP HOUSTON			1	100%	1
Lab MSMC Hialeah			1	100%	1
LEESBURG FAMILY MEDICINE		1			1
LAWNWOOD REGIONAL MED CENTER		1			1
LAKEVIEW HEALTH SYSTEMS			1	100%	1
IVAN, MAYA			1	100%	1
HAWAII DEPARTMENT OF HEALTH LAB			1	100%	1
HENRICO DOCTOR'S LABORATORY			1	100%	1
HAVASU REGIONAL MEDICAL CENTER			1	100%	1
KANA MEDICAL			1	100%	1
JS HEALTHCARE			1	100%	1
FLORIDA HOSPITAL LAB			1	100%	1
FLORIDA DEPARTMENT OF HEALTH PALM BEACH COUNTY			1	100%	1
FLORIDA CANCER SPECIALISTS AND RESEARCH			1	100%	1
ENZO LABS INC			1	100%	1
ESOTERIC LAB			1	100%	1
FLORIDA HOSPITAL TRANSPLANT CENTER		1			1
DELAWARE DIAGNOSTICS LABS			1	100%	1
CVS/PHARMACY #12000		1			1
LOYOLA UNIVERSITY MEDICAL CENTER LABORATORY			1	100%	1
FIRST QUALITY LABORATORY			1	100%	1
ESOTERIX GENETIC LABORATORIES		1			1
EAST FL CORE LAB			1	100%	1
GULFVIEW MEDICAL INSTITUTE		1			1
INNOVATIVE RESEARCH OF WEST FLORIDA			1	100%	1
INNOVATIVE COVID-DIVERSEY			1	100%	1
INFECTION CONTROL DEPT			1	100%	1
LABCORP RICHMOND			1	100%	1
PEACHEALTH LABORATORIES		1			1
INTERMOUNTAIN MEDICAL CENTER			1	100%	1
DOCTOR'S WALK-IN CLINIC / QUEST DIAGNOSTICS			1	100%	1
GRAND VIEW HOSPITAL			1	100%	1
DOCTOR'S IN-HOUSE LAB/COMMUNITY HEALTH CENTERS OF PINELLAS - JOHNNIE R			1	100%	1
INDIAN RIVER CLINICAL LABORATORY, INC.		1			1
DALLAS MEDICAL CENTER			1	100%	1
HEALTH ALLIANCE			1	100%	1
DOCS URGENT CARE			1	100%	1
NORTHWEST FLORIDA CLINICAL LAB			1	100%	1
CRESTWOOD MEDICAL CENTER		1			1
EXCEL URGENT CARE OF NJ			1	100%	1
ERDOX		1			1
EH FARGO HOSPITAL LABORATORY			1	100%	1

Data through Oct 3, 2020 verified as of Oct 4, 2020 at 09:25 AM

Data in this report are provisional and subject to change.

Reporting lab	Inconclusive	Negative	Positive	Percent positive	Total
OCALA REGIONAL DIALYSIS- NORTH			1	100%	1
LABORATORIO MEDICO CENTRAL CONDOMINO MD			1	100%	1
LABCORP-MIAMI BRANCH			1	100%	1
CQUENTIA NGS, LLC			1	100%	1
MCH PHYSICIANS GROUP			1	100%	1
Lourdes Hospital			1	100%	1
FLORIDA MEDICAL CLINIC - MULTI SPECIALTY CAMPUS			1	100%	1
NORTH RIVER FAMILY HEALTH CENTER			1	100%	1
NORTH CAROLINA STATE LABORATORY OF PUBLIC HEALTH, SPECTRUM LAB NETWORK			1	100%	1
FIT4LIFE MEDICAL CENTER			1	100%	1
PERDIDO URGENT CARE			1	100%	1
PEDIATRIC HEALTHCARE ALLIANCE			1	100%	1
NEW YORK STATE ELR - LABORATORY CORPORATION OF AMERICA			1	100%	1
NEW YORK CITY DEPARTMENT OF HEALTH			1	100%	1
GSM OCED Subsection			1	100%	1
GALVESTON COUNTY HEALTH DISTRICT			1	100%	1
GAMMA HEALTHCARE, INC		1			1
GENESIS MICROBIOLOGY LAB		1			1
EXPRESSCARE URGENT CARE CENTER			1	100%	1
EMERALD COAST HOSPICE - CRESTVIEW		1			1
ELMHURST MEMORIAL HOSPITAL			1	100%	1
DOCTORS HOSPITAL OF LAREDO			1	100%	1
FLORIDA KEYS PED & ADOLES CTR			1	100%	1
FLORIDA HOSPITAL APOPKA			1	100%	1
EXPRESS LAB LIVINGSTON			1	100%	1
PRISMA HEALTH TUOMEY LABORATORY			1	100%	1
PINNACLE DIALYSIS		1			1
EAST TENNESSEE STATE UNIVERSITY		1			1
DMC UNIVERSITY LABORATORIES		1			1
PUTNAM HOSPITAL CENTER LABORATORY		1			1
HARLEM HOSPITAL CENTER		1			1
SILVERMAN			1	100%	1
VA OUTPATIENT CLINIC			1	100%	1
ARIZONA STATE LABORATORY			1	100%	1
ALPHA CLINICAL LABORATORY CORP.			1	100%	1
ALTAMONTE PEDIATRIC ASSOC			1	100%	1
SMITH KLINE			1	100%	1
UF KANAPAHA LAB BEAKER		1			1
TUKA PEDIATRICS			1	100%	1
THE TERRACE OF KISSIMMEE			1	100%	1
ARKANSAS DEPARTMENT OF HEALTH			1	100%	1
UNIVERSITY OF FLORIDA			1	100%	1
UMASS MEMORIAL/MARLBORO HOSPITAL			1	100%	1
THE CHILDREN'S HOSPITAL OF PHILADELPHIA		1			1
EAR NOSE AND THROAT ASSOCIATES OF MANATEE, P.A.		1			1
ADVANCED LABORATORY SERVICES			1	100%	1

Data through Oct 3, 2020 verified as of Oct 4, 2020 at 09:25 AM

Data in this report are provisional and subject to change.

Reporting lab	Inconclusive	Negative	Positive	Percent positive	Total
UCH LAB			1	100%	1
TWIN			1	100%	1
DSI LABORATORIES-NAPLES-7TH			1	100%	1
ALABAMA CLINICS			1	100%	1
ALBIBI			1	100%	1
ST JOHNS EPISCOPAL HOSPITAL SOUTH SHORE		1			1
SUNY UPSTATE MEDICAL UNIVERSITY			1	100%	1
STANFORD HEALTH CARE ANATOMIC PATHOLOGY & CLINICAL LAB			1	100%	1
ST. VINCENT HOSPITAL			1	100%	1
CELEBRATION HOSPITAL			1	100%	1
CFCH - FROSTPROOF			1	100%	1
CHESAPEAKE REGIONAL MEDICAL CENTER			1	100%	1
REMISE OCCUPATIONAL HEALTH SOLUTIONS INC			1	100%	1
REGIONAL MEDICAL LABORATORY			1	100%	1
CANDLER HOSPITAL			1	100%	1
DEPARTMENT OF HEALTH AND HUMAN SERVICES DIVISION OF BEHAVIORAL HEALTH		1			1
ACCESS HEALTH CARE PHYSICIANS			1	100%	1
ADVANCED MEDICAL GROUP			1	100%	1
OMNICARE PHARMACY OF TEXAS 1, LP		1			1
OHIO DEPARTMENT OF HEALTH			1	100%	1
CONWAY MEDICAL CENTER			1	100%	1
BAPTIST OUTPATIENT			1	100%	1
ST VINCENT'S MEDICAL CENTER			1	100%	1
BEAUMONT HOSPITAL			1	100%	1
AUSTIN REGIONAL CLINIC MICROBIOLOGY LAB			1	100%	1
AVERA ST. MARY'S HOSPITAL			1	100%	1
ST.ELIZABETH HEALTH CENTER	1				1
RIVERSIDE COUNTY PUBLIC HEALTH LABORATORY			1	100%	1
RIDGEWOOD DIAGNOSTIC LABORATORY			1	100%	1
RENOWN REGIONAL MEDICAL CENTER			1	100%	1
BIOMERIEUX			1	100%	1
SEA LEVEL LABS			1	100%	1
CALIFORNIA PUBLIC HEALTH LABORATORY			1	100%	1
DOTHAN PEDIATRIC CLINIC			1	100%	1
BAYSHORE LABORATORY			1	100%	1
UPMC NORTHWEST HOSPITAL			1	100%	1
UNKN			1	100%	1
VAIL VALLEY MEDICAL CENTER			1	100%	1
VA HOSPITAL PATH & LAB			1	100%	1
US SPECIALTY LABS			1	100%	1
TIEHH BIOTERRORISM RESPONSE LAB			1	100%	1
THE HEART HOSPITAL BAYLOR PLANO			1	100%	1
TENNESSEE DOH - KNOXVILLE			1	100%	1
UNITED MEMORIAL MEDICAL CENTER			1	100%	1
UCC - WELLINGTON			1	100%	1
TRUMAN MEDICAL CENTER - HOSPITAL HILL			1	100%	1

Data in this report are provisional and subject to change.

Reporting lab	Inconclusive	Negative	Positive	Percent positive	Tota
ST. MARY MEDICAL CENTER		1			1
SPECTRUM LABORATORY			1	100%	1
DERMDX, DIV OF AURORA DIAGNOSTICS/BERNHARDT LAB		1			1
TGH Brandon Healthplex Laboratory			1	100%	1
TENNOVA ER - SANGO			1	100%	1
TENNESSEE VALLEY HCS			1	100%	1
QUEST - HOUSTON LAB			1	100%	1
VIVEX/UMTB BIOMEDICAL			1	100%	1
VALLEY MEDICAL LABORATORY			1	100%	1
SOUTHWEST REGIONAL PCR LABORATORY			1	100%	1
SOUTH LAKE FAMILY HEALTH CENTER			1	100%	1
SANTA MONICA CA-UCLA MC			1	100%	1
WALK IN URGENT CARE			1	100%	1
VILKOR SCIENTIFIC			1	100%	1
VELOCITY CARE			1	100%	1
ROCKLEDGE HEALTH & REHABILITATION CENTER			1	100%	1
RIVIERA BEACH HEALTH CENTER LAB			1	100%	1
Walker BaptistMedCtr			1	100%	1
CVS/PHARMACY # 07762		1			1
UNIVERSITY OF IOWA HOSPITALS & CLINICS			1	100%	1
DESERT HOSPITAL/CPHU CLINICAL LABORATORY			1	100%	1
CVS PHARMACY, INC DBA CVS/PHARMACY #00988		1			1
UW HOSPITAL AND CLINICS			1	100%	1
UT PATH			1	100%	1
ST VINCENT'S ST CLAIR HOSPITAL LABORATORY		1			1
CAROLINAS HEALTHCARE SYSTEM LAB			1	100%	1
CBC LAB			1	100%	1
SV MOBILE HEALTH			1	100%	1
SUN CLINICAL LABORATORIES			1	100%	1
SUMMIT LABORATORY			1	100%	1
SHAH			1	100%	1
CEDARS-SINAI MEDICAL CENTER			1	100%	1
SAINT BARNABAS MEDICAL CENTER		1			1
SOLARIS HEALTHCARE			1	100%	1
SKY RIDGE MEDICAL CENTER - MICRO			1	100%	1
SHAMRA MEDICAL LABORATORY			1	100%	1
MEDICAL ASSOCIATES OF CARTER		1			1
PATHOLOGYT & LAB MEDICINE SERVICES			1	100%	1
PALMETTO PRIMARY CARE PHYSICIANS			1	100%	1
PALM SPRINGS GENERAL HOSPITAL			1	100%	1
BRISTOL REGINAL MEDICAL CENTER			1	100%	1
PENINSULA REGIONAL MED CTR LAB			1	100%	1
PEDIATRIC ASSOCIATES - JACKSONVILLE			1	100%	1
CENTRAL DUPAGE HOSPITAL			1	100%	1
CENTRAL FLORIDA PEDIATRICS			1	100%	1
CHATSWORTH ASSISTED LIVING COMMUNITY AT PGA NATIONAL			1	100%	1

Data through Oct 3, 2020 verified as of Oct 4, 2020 at 09:25 AM

Data in this report are provisional and subject to change.

Reporting lab	Inconclusive	Negative	Positive	Percent positive	Total
OAKWOOD HOSPITAL - SOUTHSHORE			1	100%	1
NORTH BROWARD MEDICAL CENTER			1	100%	1
NEW YORK UNIVERSITY MEDICAL CENTER			1	100%	1
PROPATH			1	100%	1
PRIME CARE FAMILY MEDICINE			1	100%	1
PRACTITIONERS IN MOTION			1	100%	1
BAPTIST HEALTH LEXINGTON			1	100%	1
MAYO CLINIC LABS			1	100%	1
BAPTIST MEMORIAL HEALTH CARE		1			1
PIONEER CLINICAL LAB, LLC		1			1
BIODORON LABORATORIES			1	100%	1
PHYSICIANS PRIMARY CARE LEHIGH PEDS			1	100%	1
POMONA VALLEY COMMUNITY HOSPITAL			1	100%	1
BAPTIST OUTPATIENT SERVICES			1	100%	1
BAYONET POINT HOSPITAL LAB			1	100%	1
KANSAS DEPARTMENT OF HEALTH			1	100%	1
JOHN D. ARCHBOLD MEMORIAL HOSPITAL			1	100%	1
INTERSCIENCE DIAGNOSTIC LABORATORY		1			1
LAKELAND MEDICAL CENTER			1	100%	1
LAKE PORT SQUARE			1	100%	1
LABONE		1			1
HENRY FORD WEST BLOOMFIELD HOSPITAL			1	100%	1
HEARTLAND REGIONAL MEDICAL CENTER		1			1
HEALGEN SCIENTIFIC			1	100%	1
AFFINITY URGENT CARE			1	100%	1
AMD			1	100%	1
HIGHLANDS CLINICAL LABORATORY			1	100%	1
CLINICAL LABORATORY DEPARTMENT			1	100%	1
MONROE COUNTY HEALTH DEPARTMENT			1	100%	1
MIAMI BEACH URGENT CARE			1	100%	1
NAVAL BRANCH MEDICAL CLINIC			1	100%	1
MOUNT SINAI HOSPITAL			1	100%	1
CLEVELAND TENNESSEE HOSPITAL COMPANY		1			1
MAGNOLIA ADULT, LLC			1	100%	1
LUMICO LIFE INSURANCE COMPANY		1			1
LATE HOURS URGENT CARE			1	100%	1
METRO HEALTH HOSPITAL LABORATORY		1			1
CONSULATE HEALTH CARE SAFETY HARBOR			1	100%	1
MARCO ISLAND HOSPITAL INC D/B/A			1	100%	1
AMERICAN FAMILY MEDICAL		1			1
PALMA CEIA MED GROUP-SWANN		1			1
BLISS HEALTHCARE SERVICES			1	100%	1
ORANGE COUNTY HEALTH DEPARTMENT		1			1
BAYLOR COLLEGE OF MEDICINE			1	100%	1
PRIMEX CLINICAL LABORATORIES INC			1	100%	1
PATHOLOGY REFERENCE LAB LLC			1	100%	1

Data through Oct 3, 2020 verified as of Oct 4, 2020 at 09:25 AM

Data in this report are provisional and subject to change.

Reporting lab	Inconclusive	Negative	Positive	Percent positive	Total
BLUFFTON HEALTH CENTER			1	100%	1
NEW YORK STATE ELR - MONTEFIORE MEDICAL CENTER LABORATORIES - WEILER			1	100%	1
BOULDER COMMUNITY HOSPITAL			1	100%	1
BLOOD SYSTEMS LABORATORIES			1	100%	1
NORTHSIDE HOSPITAL DULUTH			1	100%	1
NORTH SHORE MEDICAL CENTER - SALEM HOSPITAL			1	100%	1
Auburn Community Hospital Laboratory			1	100%	1
AUSTIN PUBLIC HEALTH			1	100%	1
LABCORP - LADY LAKE			1	100%	1
Masonic Medical Research Institute			1	100%	1
AFC PATRIOT URGENT CARE			1	100%	1
LEGACY ER & URGENT CARE - FRISCO WEST			1	100%	1
SCIENTIFIC LABORATORY COMPANY		1			1
BAYCARE OUTREACH LAB			1	100%	1
BAYFRONT HEALTH DADE CITY			1	100%	1
AVANTE INVERNESS			1	100%	1
SHARON REGIONAL MEDICAL CENTER			1	100%	1
SEMINOLE PAVILION HEALTH CENTER			1	100%	1
NORDX			1	100%	1
NFRC CLINICAL LAB			1	100%	1
ADVENTHEALTH CENTRA CARE - KIDS LAKE MARY		1			1
PARADIGM LABORATORIES			1	100%	1
ADVANCED MEDICAL LABORATORIES (AML)			1	100%	1
OCEAN MEDICAL CENTER		1			1
MID FLORIDA COMMUNITY SERVICES			1	100%	1
ALABAMA REFERENCE LAB			1	100%	1
MEDICAL ARTS LABORATORY			1	100%	1
NEW YORK PRESBYTERIAN HOSPITAL			1	100%	1
Mt Sinai Aventura			1	100%	1
AHEC CLINIC		1			1
CHIEFLAND MEDICAL CENTER			1	100%	1
MEDICAL UNIVERSITY SC HOSPITAL			1	100%	1
RHODE ISLAND DEPARTMENT OF HEALTH			1	100%	1
CAH ACQUISITION COMPANY 11 LLC			1	100%	1
MHS LAB		1			1
CATHOLIC HEALTH SYSTEM DEPT LABORATORY		1			1
PHYSICIANS IMMEDIATE CARE ELGIN			1	100%	1
PEDIATRIC ASSOCIATES - MIAMI LAKES		1			1
CROSSVILLE MEDICAL GROUP		1			1
CITRUS PARK			1	100%	1
CITYMD		1			1
PROGENESIS INC			1	100%	1
Total	42,714	6,704,124	922,273	12%	7,669,111