COVID-19: vaccine summary

Vaccination data through Apr 17, 2021 as of Apr 18, 2021 at 12:05 AM

Data in this report are provisional and subject to change.

Data in this summary pertain to COVID-19 vaccines approved by the U.S. Food and Drug Administration and have been issued an Emergency Use Authorization (Janssen COVID-19 Vaccine, Moderna COVID-19 Vaccine and Pfizer-BioNTech COVID-19 Vaccine). These data summarize the number of people who have received either their first dose or have completed the series for a COVID-19 vaccine. A person can only be counted in one category, first dose or series complete. For persons receiving Moderna or Pfizer vaccines, once they receive their second dose, they are moved from the first dose column to the series completed column. Because of this, the total first dose category may show a change from report to report not matching the total receiving their first dose from the previous day. Persons receiving Johnson & Johnson vaccines will always be counted in

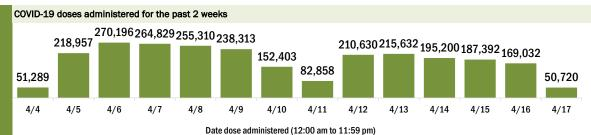
the series completed column. COVID-19 doses for vaccinated persons in Florida Doses 12,569,859 People receiving one dose of a 1-dose series (Johnson & Johnson) or receiving only

one dose of a 2-dose series (Moderna, Pfizer) count once. Persons receiving both doses of a 2-dose series count twice.

Current status of persons vaccinated for COVID-19 in Florida				
Total people vaccinated	8,016,441			
First dose	2,936,168			
Series completed	5,080,273			
Completed 1-dose series	526,855			
Completed 2-dose series	4,553,418			
First dose: current number of people who have only rec Moderna or Pfizer vaccine.	eived their first dose of the			

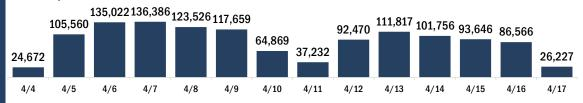
Series complete: current number of people who have received both Moderna or Pfizer vaccine doses or one Johnson & Johnson dose and are considered fully immunized.

		0. :	T 1 1 1 1 1 1 1				
Demographic summary	First dose	Series	Total people				
A 41 - 41 - 11	0.000.400	complete	vaccinated				
Age group	2,936,168	5,080,273	8,016,441				
16-24 years	257,955	118,272	376,227				
25-34 years	324,502	264,555	589,057				
35-44 years	430,393	357,152	787,545				
45-54 years	553,498	520,830	1,074,328				
55-64 years	659,735	940,229	1,599,964				
65-74 years	394,593	1,627,883	2,022,476				
75-84 years	226,169	939,739	1,165,908				
85+ years	89,323	311,613	400,936				
Race	2,936,168	5,080,273	8,016,441				
American Indian/Alaskan	11,481	17,320	28,801				
Black	202,474	334,536	537,010				
Other	326,534	510,276	836,810				
Unknown	509,188	700,659	1,209,847				
White	1,886,491	3,517,482	5,403,973				
Other race includes Asian, native Hawaiian/Pacific Islander, or other.							
Ethnicity	2,936,168	5,080,273	8,016,441				
Hispanic	528,316	666,224	1,194,540				
Non-Hispanic	1,394,379	2,759,750	4,154,129				
Unknown	1,013,473	1,654,299	2,667,772				
Gender	2,936,168	5,080,273	8,016,441				
Female	1,557,554	2,898,092	4,455,646				
Male	1,364,604	2,175,244	3,539,848				
Unknown	14,010	6,937	20,947				
	,	-,	-,				



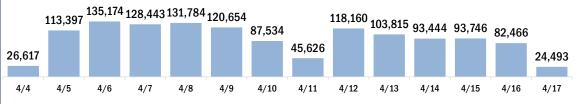
Persons vaccinated for COVID-19 for the past 2 weeks

Number of persons who received their first dose of a two-dose series of the COVID-19 vaccine



Date dose administered (12:00 am to 11:59 pm)

Number of persons who completed the COVID-19 vaccine series



Date dose administered (12:00 am to 11:59 pm)

COVID-19: vaccine summary

Vaccination data through Apr 17, 2021 as of Apr 18, 2021 at 12:05 AM

Data in this report are provisional and subject to change.

This table summarizes the number of people who have received either their first dose or have completed the series for a COVID-19 vaccine. A person can only be counted in one category, first dose or series complete. Persons receiving Johnson & Johnson vaccines will always be counted in the series completed column (see previous page for additional information).

additional information).	Yesterday (Apr 17)		Cumulative			
County of residence	First dose	Series complete	Total people vaccinated	First dose	Series complete	Total people vaccinated
Alachua	105	181	286	30,745	68,712	99,457
Baker	5	7	12	1,461	3,358	4,819
Bay	285	80	365	13,192	34,631	47,823
Bradford	8 328	11	19	1,866	3,685	5,551
Brevard Broward	2,188	369 2,032	697 4,220	84,271 280,657	136,053 453,269	220,324 733,926
Calhoun	2,100	2,032	4,220	523	2,122	2,645
Charlotte	28	27	55	35,494	62,286	97,780
Citrus	22	60	82	18,492	38,402	56,894
Clay	139	195	334	18,814	39,919	58,733
Collier	140	119	259	59,899	115,463	175,362
Columbia	8	29	37	3,571	10,803	14,374
Dade	6,056	4,030	10,086	394,881	677,026	1,071,907
Desoto	24	5	29	4,086	5,984	10,070
Dixie	0	11	11	1,541	2,071	3,612
Duval Escambia	993 263	2,468 41	3,461 304	102,928 29,937	201,906 60,485	304,834 90,422
Flagler	253	236	489	15,676	32,561	48,237
Franklin	0	2	2	731	2,848	3,579
Gadsden	27	46	73	4,463	11,096	15,559
Gilchrist	2	4	6	1,034	2,586	3,620
Glades	130	8	138	681	1,909	2,590
Gulf	9	5	14	830	3,144	3,974
Hamilton	1	9	10	787	2,089	2,876
Hardee	91	5	96	1,859	3,347	5,206
Hendry	24 85	96 73	120	3,874	6,328	10,202
Hernando Highlands	15	16	158 31	21,380 15,209	41,742 24,150	63,122 39,359
Hillsborough	2,286	2,951	5,237	207,147	283,689	490.836
Holmes	0	1	1	1,271	2,660	3,931
Indian River	93	23	116	27,433	46,555	73,988
Jackson	15	2	17	4,452	8,277	12,729
Jefferson	3	14	17	1,144	3,274	4,418
Lafayette	0	1	1	440	1,262	1,702
Lake	152	159	311	50,097	102,606	152,703
Lee	239 471	436 602	675 1, 073	111,912	187,793	299,705
Leon Levy	9	8	1,073	37,574 3,404	67,693 6,790	105,267 10,194
Liberty	1	1	2	318	1,151	1,469
Madison	2	1	3	1,631	3,652	5,283
Manatee	100	206	306	61,263	97,238	158,501
Marion	167	115	282	38,836	84,351	123,187
Martin	624	110	734	24,419	45,767	70,186
Monroe	46	61	107	11,498	19,581	31,079
Nassau	36	463	499	7,958	24,273	32,231
Okaloosa	575	32	607	17,958	37,922	55,880
Okeechobee	9 3,224	10 2,204	19 5,428	4,064	6,567	10,631 478,530
Orange Osceola	3,224 878	1,268	2,146	190,082 48,737	288,448 69,283	118,020
Out-Of-State	328	431	759	87,428	100,927	188,355
Palm Beach	2,551	1,601	4,152	213,211	375,124	588,335
Pasco	288	285	573	72,948	113,091	186,039
Pinellas	516	1,353	1,869	129,674	260,059	389,733
Polk	430	430	860	78,205	132,836	211,041
Putnam	11	41	52	6,187	10,960	17,147
Santa Rosa	179	83	262	19,664	34,029	53,693
Sarasota	130	311	441	82,256	140,800	223,056
Seminole St. Johns	291 121	290 217	581 338	63,355 34,957	95,877 82,987	159,232 117,944
St. Johns St. Lucie	811	217	1,083	43,677	82,987 65,963	117,944
Sumter	44	62	106	15,176	65,351	80,527
Suwannee	4	18	22	2,255	6,750	9,005
Taylor	9	1	10	1,788	3,251	5,039
Union	4	3	7	635	1,610	2,245
Unknown	36	45	81	3,131	4,133	7,264
Volusia	253	190	443	68,860	125,833	194,693
Wakulla	21	18	39	3,008	6,342	9,350
Walton	36	8	44	7,463	14,113	21,576
Washington	3	24.402	<u>4</u>	1,770	3,430	5,200
Total	26,227	24,493	50,720	2,936,168	5,080,273	8,016,441