## **COVID-19: vaccine summary**

## Vaccination data through Feb 14, 2021 as of Feb 15, 2021 at 12:05 AM

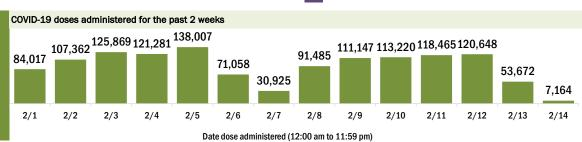
Data in this report are provisional and subject to change.

Data in this summary pertain to COVID-19 vaccines approved by the U.S. Food and Drug Administration and have been issued an Emergency Use Authorization. These data summarize the number of people who have received either their first dose or have completed the series for a COVID-19 vaccine. A person can only be counted in one category, first dose or series complete. After individuals receive their second dose, they are moved from the first dose column to the series completed column.

COVID-19 doses administered in Florida					
Doses administered	3,490,648				
Total number of doses of the COVID-19 vaccine that have been administered in Florida.					

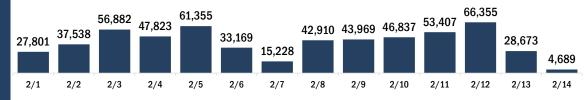
Persons vaccinated for COVID-19 in Florida					
Total people vaccinated	2,387,350				
First dose	1,284,052				
Series completed	1,103,298				
First dose: received their first dose of the COVID-19 vaccine.  Series complete: received all recommended doses of the COVID-19 vaccine to be considered fully immunized.					

Demographic summary	First dose	Series	Total people	
	1 1131 0036	complete	vaccinated	
Age group	1,284,052	1,103,298	2,387,350	
16-24 years	12,382	17,189	29,571	
25-34 years	31,647	65,346	96,993	
35-44 years	40,300	80,054	120,354	
45-54 years	53,386	93,878	3 147,264	
55-64 years	93,278	114,194	207,472	
65-74 years	587,645	400,293	987,938	
75-84 years	345,606	232,533	578,139	
85+ years	119,808	99,811	219,619	
Race	1,284,052	1,103,298	2,387,350	
American Indian/Alaskan	4,573	3,844	8,417	
Black	72,150	56,070	128,220	
Other	118,389	176,910	295,299	
Unknown	287,502	120,196	407,698	
White	801,438	746,278	1,547,716	
Other race includes Asian, native	Hawaiian/Pacific Isl	ander, or other.		
Ethnicity	1,284,052	1,103,298	2,387,350	
Hispanic	102,929	108,547	211,476	
Non-Hispanic	542,458	600,237	1,142,695	
Unknown	638,665	394,514	1,033,179	
Gender	1,284,052	1,103,298	2,387,350	
Female	729,802	647,959	1,377,761	
Male	546,409	453,677	1,000,086	
Unknown	7,841	1,662	9,503	



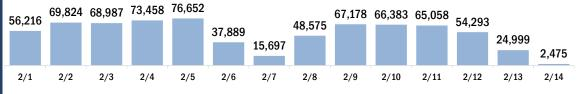
## Persons vaccinated for COVID-19 for the past 2 weeks

Number of persons who received their first dose of the COVID-19 vaccine



Date dose administered (12:00 am to 11:59 pm)

Number of persons who received their second dose and completed the COVID-19 vaccine series



Date dose administered (12:00 am to 11:59 pm)

## **COVID-19: vaccine summary**

Vaccination data through Feb 14, 2021 as of Feb 15, 2021 at 12:05 AM

Data in this report are provisional and subject to change.

Data in this summary pertain to COVID-19 vaccines approved by the U.S. Food and Drug Administration and have been issued an Emergency Use Authorization. These data summarize the number of people who have received either their first dose or have completed the series for a COVID-19 vaccine. A person can only be counted in one category, first dose or series complete. After individuals receive their second dose, they are moved from the first dose column to the series completed column.

.3. ,, = 2. 2.2.2 3. 35.133 001	eries complete. After individuals receive their second dose, they are moved from Yesterday (Feb 14)			Cumulative		
County of residence	First dose	Series complete	Total people vaccinated	First dose	Series complete	Total people vaccinated
Alachua	33	284	317	17,878	24,112	41,990
Baker	6	0	6	1,213	1,023	2,236
Bay	49	0	49	12,537	6,596	19,133
Bradford	3	0	3	1,250	1,052	2,302
Brevard	35	0	35	45,480	24,546	70,026
Broward	263	206	469	93,578	109,872	203,450
Calhoun	0	0	0	723	1,006	1,729
Charlotte	24	0	24	16,466	8,027	24,493
Citrus	15	2	17	11,285	8,618	19,903
Clay	45 69	2 26	47 95	10,677	9,549	20,226
Collier			12	45,882	17,603	63,485 5,980
Columbia Dade	11 2,061	1,400	3,461	2,918 104,242	3,062 130,887	235,129
Desoto	2,061	1,400	2	1,617	1,512	3,129
Dixie	0	0	0	874	733	1,607
Duval	687	5	692	43,642	57,924	101,566
Escambia	44	9	53	21,602	14,329	35,931
Flagler	1	0	1	12,032	4,838	16,870
Franklin	1	0	1	1,093	814	1,907
Gadsden	5	0	5	3,386	2,672	6,058
Gilchrist	0	1	1	776	873	1,649
Glades	45	0	45	514	436	950
Gulf	0	0	0	1,283	910	2,193
Hamilton	1	0	1	507	841	1,348
Hardee	1	0	1	667	924	1,591
Hendry	24	0	24	1,281	1,279	2,560
Hernando	18	1	19	10,336	9,005	19,341
Highlands	12	2	14	7,667	2,986	10,653
Hillsborough	27	37	64	55,941	56,845	112,786
Holmes	0	0	0	1,047	918	1,965
Indian River	5	3	8	18,129	9,439	27,568
Jackson	0	0	0	2,598	3,554	6,152
Jefferson	1	0	1	1,045	1,089	2,134
Lafayette	0	0	0	590	391	981
Lake	29	1	30	22,538	26,699	49,237
Lee	112	2	114	59,909	35,735	95,644
Leon	50	1	51	17,154	19,736	36,890
Levy	2	2	4	2,610	1,454	4,064
Liberty	0	0	0	325	539	864
Madison	0	0	0	980	1,433	2,413
Manatee	29	4	33	23,132	17,683	40,815
Marion	36	4	40	22,377	19,724	42,101
Martin	18	4	22	18,812	9,914	28,726
Monroe	18	7	25	4,583	4,929	9,512
Nassau	13	0	13	7,277	6,343	13,620
Okaloosa	3	2	5	10,321	9,218	19,539
Okeechobee	26	0	26	2,157	1,743	3,900 104,086
Orange	129 27	5 5	134 32	45,129	58,957	
Osceola Out-Of-State	128	15	143	12,370 46,220	12,099 21,832	24,469 68,052
Palm Beach	118	179	297	126,588	100,781	227,369
Pasco	10	1	11	28,909	19,472	48,381
Pinellas	29	4	33	55,405	51,299	106,704
Polk	163	171	334	34,533	19,013	53,546
Putnam	6	0	6	3,633	2,139	5,772
Santa Rosa	107	71	178	12,354	9,178	21,532
Sarasota	18	1	19	36,978	27,039	64,017
Seminole	14	5	19	16,884	28,666	45,550
St. Johns	38	1	39	26,586	20,058	46,644
St. Lucie	24	7	31	20,166	15,840	36,006
Sumter	24	2	26	21,030	7,157	28,187
Suwannee	1	0	1	2,548	2,140	4,688
Taylor	0	0	Ö	1,580	1,017	2,597
Union	1	0	1	480	648	1,128
Unknown	5	2	7	1,549	842	2,391
Volusia	13	0	13	38,823	25,170	63,993
Wakulla	7	0	7	2,415	1,865	4,280
Walton	3	0	3	5,796	3,533	9,329
Washington	0	0	0	1,145	1,138	2,283