COVID-19: vaccine summary

Vaccination data through Feb 19, 2021 as of Feb 20, 2021 at 12:05 AM

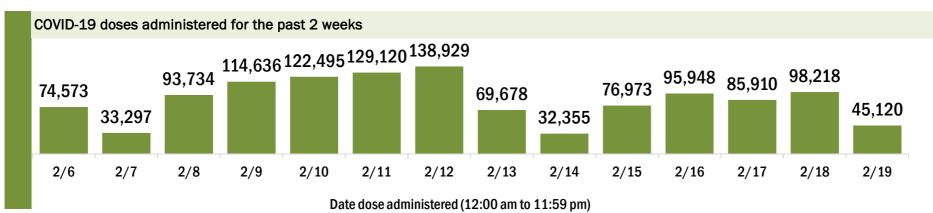
Data in this report are provisional and subject to change.

Data in this summary pertain to COVID-19 vaccines approved by the U.S. Food and Drug Administration and have been issued an Emergency Use Authorization. These data summarize the number of people who have received either their first dose or have completed the series for a COVID-19 vaccine. A person can only be counted in one category, first dose or series complete. After individuals receive their second dose, they are moved from the first dose column to the series completed column.

COVID-19 doses administered in Florida				
Doses administered	4,022,026			
Total number of doses of the COVID-19 vaccine that have been administered in Florida.				

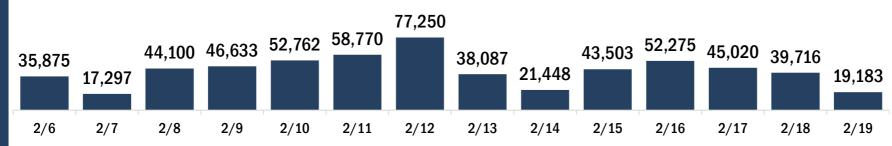
Persons vaccinated for COVID-19 in Florida						
Total people vaccinated	2,668,101					
First dose	1,314,176					
Series completed	1,353,925					
First dose: received their first dose of the CO	VID-19 vaccine.					
Series complete: received all recommended doses of the COVID-19 vaccine to be considered fully immunized.						

Demographic summary	First dose	Series	Total people	
	That dose	complete	vaccinated	
Age group	1,314,176	1,353,925	2,668,101	
16-24 years	13,321	18,934	32,255	
25-34 years	32,425	70,462	102,887	
35-44 years	42,164	86,501	128,665 159,222 230,596	
45-54 years	57,074	102,148		
55-64 years	103,437	127,159		
65-74 years	589,947	525,721	1,115,668	
75-84 years	353,168	302,401	655,569	
85+ years	122,640	120,599	243,239 2,668,101	
Race	1,314,176	1,353,925		
American Indian/Alaskan	4,963	4,853	9,816	
Black	75,969	70,572	146,541	
Other	115,602	197,377	312,979	
Unknown	295,860	147,863	443,723	
White	821,782	933,260	1,755,042	
Other race includes Asian, native Hawaiian/Pacific Islander, or other.				
Ethnicity	1,314,176	1,353,925	2,668,101	
Hispanic	117,634	134,040	251,674	
Non-Hispanic	551,110	753,062	1,304,172	
Unknown	645,432	466,823	1,112,255	
Gender	1,314,176	1,353,925	2,668,101	
Female	747,828	789,988	1,537,816	
Male	558,249	562,107	1,120,356	
Unknown	8,099	1,830	9,929	



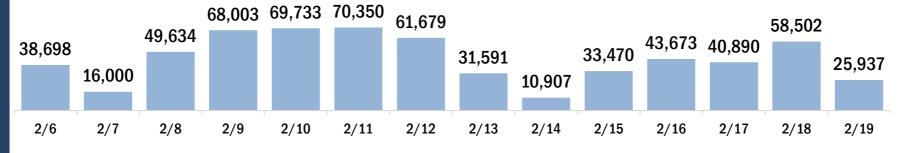
Persons vaccinated for COVID-19 for the past 2 weeks

Number of persons who received their first dose of the COVID-19 vaccine



Date dose administered (12:00 am to 11:59 pm)

Number of persons who received their second dose and completed the COVID-19 vaccine series



Date dose administered (12:00 am to 11:59 pm)

COVID-19: vaccine summary

Vaccination data through Feb 19, 2021 as of Feb 20, 2021 at 12:05 AM

Data in this report are provisional and subject to change.

Data in this summary pertain to COVID-19 vaccines approved by the U.S. Food and Drug Administration and have been issued an Emergency Use Authorization. These data summarize the number of people who have received either their first dose or have completed the series for a COVID-19 vaccine. A person can only be counted in one category, first dose or series complete. After individuals receive their second dose, they are moved from the first dose column to the series completed column.

oategory, mot dode or demos		sterday (Feb 19)	se, they are moved her	Cumulative		
		Series	Total people		Series	Total people
County of residence	First dose	complete	vaccinated	First dose	complete	vaccinated
Alachua	43	804	847	16,140	28,936	45,076
Baker	12	6	18	1,107	1,317	2,424
Bay	132	170	302	12,110	9,028	21,138
Bradford	8	223	231	1,213	1,327	2,540
Brevard	240	165	405	47,328	30,931	78,259
Broward	1,449	1,906	3,355	94,248	131,842	226,090
Calhoun	1	0	1	775	1,188	1,963
Charlotte	364	366	730	17,672	10,020	27,692
Citrus	43	34	77	12,715	10,467	23,182
Clay	322	639	961	11,116	13,799	24,915
Collier	230	406	636	45,663	24,996	70,659
Columbia	6	38	44	2,826	3,808	6,634
Dade	1,992	2,711	4,703	110,519	153,021	263,540
Desoto	82	23	105	1,681	1,714	3,395
Dixie	1	8	9	704	735	1,439
Duval	281	1,064	1,345	40,955	68,600	109,555
Escambia	478	75	553	19,994	18,381	38,375
Flagler	16	45	61	12,911	6,571	19,482
Franklin	6	49	55	851	1,118	1,969
Gadsden	124	328	452	2,931	3,578	6,509
Gilchrist	0	11	11	647	1,120	1,767
Glades	1	0	1	538	471	1,009
Gulf	6	61	67	1,239	1,232	2,471
Hamilton	1	4	5	463	955	1,418
Hardee	7	16	23	661	1,154	1,815
Hendry	14	40	54	1,033	1,640	2,673
Hernando	131	102	233	11,059	10,774	21,833
Highlands	44	69	113	7,858	3,616	11,474
Hillsborough	841	588	1,429 2	63,342 958	65,228 1,105	128,570
Holmes	0 69	2 256	325	19,204		2,063
Indian River Jackson	33	100	133	2,455	13,021 3,988	32,225 6,443
Jefferson	32	32	64	893	1,395	2,288
Lafayette	81	99	180	574	688	1,262
Lake	382	392	774	28,297	32,063	60,360
Lee	175	425	600	61,627	42,684	104,311
Leon	920	614	1,534	16,068	24,889	40,957
Levy	3	38	41	2,465	2,003	4,468
Liberty	1	0	1	302	618	920
Madison	2	8	10	827	1,746	2,573
Manatee	200	338	538	23,788	21,152	44,940
Marion	339	783	1,122	20,870	25,823	46,693
Martin	84	305	389	18,201	13,435	31,636
Monroe	16	63	79	5,184	5,464	10,648
Nassau	88	404	492	6,487	8,396	14,883
Okaloosa	273	189	462	9,071	12,389	21,460
Okeechobee	25	5	30	1,893	2,223	4,116
Orange	2,457	1,140	3,597	46,150	68,444	114,594
Osceola	723	119	842	12,763	16,206	28,969
Out-Of-State	300	453	753	44,678	28,269	72,947
Palm Beach	521	3,650	4,171	121,789	123,760	245,549
Pasco	588	607	1,195	35,093	23,909	59,002
Pinellas	2,287	2,262	4,549	60,568	65,527	126,095
Polk	504	857	1,361	37,589	25,265	62,854
Putnam	18	85	103	3,639	3,055	6,694
Santa Rosa	271	156	427	12,529	11,265	23,794
Sarasota	249	289	538	38,798	32,597	71,395
Seminole	803	384	1,187	17,271	33,049	50,320
St. Johns	29	177	206	24,741	27,291	52,032
St. Lucie	107	147	254	19,924	20,047	39,971
Sumter	132	429	561	24,937	9,936	34,873
Suwannee	3	25	28	2,180	2,688	4,868
Taylor	184	205	389	1,482	1,365	2,847
Union	0	114	114	395	788	1,183
Unknown	30	24	54	2,022	969	2,991
Volusia	187	250	437	39,669	30,143	69,812
Wakulla	116	189	305	2,291	2,294	4,585
Walton	68	368	436	5,052	5,053	10,105
Washington	8	3	11	1,153	1,356	2,509
Total	19,183	25,937	45,120	1,314,176	1,353,925	2,668,101